# UNITED STATES SECURITIES AND EXCHANGE COMMISSION

Washington, D.C. 20549

FC	ORM 10-Q
	.5(d) OF THE SECURITIES EXCHANGE ACT OF 1934 PERIOD ENDED September 30, 2015 OR
TRANSITION REPORT UNDER SECTION 13 OR 1 Commission	1.5(d) OF SECURITIES EXCHANGE ACT OF 1934 in File Number 001-35700
	ack Energy, Inc. strant As Specified in Its Charter)
Delaware (State or Other Jurisdiction of	45-4502447 (IRS Employer
Incorporation or Organization)	Identification Number)
500 West Texas, Suite 1200 Midland, Texas	79701
(Address of Principal Executive Offices)	(Zip Code)
,	432) 221-7400 one Number, Including Area Code)
ndicate by check mark whether the registrant: (1) has filed all reports required to be file such shorter period that the registrant was required to file such reports), and (2) has been	ed by Section 13 or 15(d) of the Securities Exchange Act of 1934 during the past 12 months (or for n subject to such filing requirements for the past 90 days. Yes $\boxtimes$ No $\square$
	on its corporate Web site, if any, every Interactive Data File required to be submitted and posted orter period that the registrant was required to submit and post such files). Yes 🗵 No 🗆
ndicate by check mark whether the registrant is a large accelerated filer, an accelerated filer," "accelerated filer" and "smaller reporting company" in Rule 12b-2 of the Exchan	filer, a non-accelerated filer, or a smaller reporting company. See the definitions of "large accelerate ge Act. (Check One):
Large Accelerated Filer ⊠	Accelerated Filer o
Non-Accelerated Filer o	Smaller Reporting Company o
ndicate by check mark whether the registrant is a shell company (as defined in Rule 12	b-2 of the Exchange Act). Yes □ No ⊠
As of November 3, 2015, 66,703,004 shares of the registrant's common stock were outs	standing.

# DIAMONDBACK ENERGY, INC

# FORM 10-Q

# FOR THE QUARTER ENDED SEPTEMBER 30, 2015

# TABLE OF CONTENTS

	Page
Glossary of Oil and Natural Gas Terms	<u>ii</u>
Glossary of Certain Other Terms	<u>iv</u>
Cautionary Statement Regarding Forward-Looking Statements	<u>v</u>
PART I. FINANCIAL INFORMATION	
Item 1. Financial Statements (Unaudited)	
Consolidated Balance Sheets	<u>1</u>
Consolidated Statement of Operations	<u>2</u>
Consolidated Statement of Stockholders' Equity	<u>3</u>
Consolidated Statement of Cash Flows	<u>4</u>
Notes to Consolidated Financial Statements	<u>6</u>
Item 2. Management's Discussion and Analysis of Financial Conditions and Results of Operations	<u>34</u>
<u>Item 3. Quantitative and Qualitative Disclosures about Market Risk</u>	<u>46</u>
Item 4. Controls and Procedures	<u>47</u>
PART II. OTHER INFORMATION	
Item 1. Legal Proceedings	<u>47</u>
	<del></del>
Item 1A. Risk Factors	<u>48</u>
ICHI ITA, NISK FRECOIS	<del>40</del>
Itom C. Evhibita	40
<u>Item 6. Exhibits</u>	<u>49</u>
<u>Signatures</u>	<u>51</u>

# GLOSSARY OF OIL AND NATURAL GAS TERMS

The following is a glossary of certain oil and gas terms that are used in this Quarterly Report on Form 10-Q (this "report"):

3-D seismic	Geophysical data that depict the subsurface strata in three dimensions. 3-D seismic typically provides a more detailed and accurate interpretation of the subsurface strata than 2-D, or two-dimensional, seismic.
Basin	A large depression on the earth's surface in which sediments accumulate.
Bbl	Stock tank barrel, or 42 U.S. gallons liquid volume, used in this report in reference to crude oil or other liquid hydrocarbons.
Bbls/d	Bbls per day.
BOE	Barrels of oil equivalent, with six thousand cubic feet of natural gas being equivalent to one barrel of oil.
BOE/d	BOE per day.
Completion	The process of treating a drilled well followed by the installation of permanent equipment for the production of natural gas or oil, or in the case of a dry hole, the reporting of abandonment to the appropriate agency.
Condensate	Liquid hydrocarbons associated with the production of a primarily natural gas reserve.
Crude oil	Liquid hydrocarbons retrieved from geological structures underground to be refined into fuel sources.
Finding and development costs	Capital costs incurred in the acquisition, exploitation and exploration of proved oil and natural gas reserves divided by proved reserve additions and revisions to proved reserves.
Gross acres or gross wells	The total acres or wells, as the case may be, in which a working interest is owned.
Horizontal drilling	A drilling technique used in certain formations where a well is drilled vertically to a certain depth and then drilled at a right angle with a specified interval.
Horizontal wells	Wells drilled directionally horizontal to allow for development of structures not reachable through traditional vertical drilling mechanisms.
MBOE	One thousand barrels of crude oil equivalent, determined using a ratio of six Mcf of natural gas to one Bbl of crude oil, condensate or natural gas liquids.
Mcf	Thousand cubic feet of natural gas.
Mcf/d	Mcf per day.
Mineral interests	The interests in ownership of the resource and mineral rights, giving an owner the right to profit from the extracted resources.
MMBtu	Million British Thermal Units.
Net acres or net wells	The sum of the fractional working interest owned in gross acres.
Net revenue interest	An owner's interest in the revenues of a well after deducting proceeds allocated to royalty and overriding interests.
Oil and natural gas properties	Tracts of land consisting of properties to be developed for oil and natural gas resource extraction.
Operator	The individual or company responsible for the exploration and/or production of an oil or natural gas well or lease.
Play	A set of discovered or prospective oil and/or natural gas accumulations sharing similar geologic, geographic and temporal properties, such as source rock, reservoir structure, timing, trapping mechanism and hydrocarbon type.
Plugging and abandonment	Refers to the sealing off of fluids in the strata penetrated by a well so that the fluids from one stratum will not escape into another or to the surface. Regulations of all states require plugging of abandoned wells.
Prospect	A specific geographic area which, based on supporting geological, geophysical or other data and also preliminary economic analysis using reasonably anticipated prices and costs, is deemed to have potential for the discovery of commercial hydrocarbons.
Proved reserves	The estimated quantities of oil, natural gas and natural gas liquids which geological and engineering data demonstrate with reasonable certainty to be commercially recoverable in future years from known reservoirs under existing economic and operating conditions.

Reserves	Reserves are estimated remaining quantities of oil and natural gas and related substances anticipated to be economically producible, as of a given date, by application of development projects to known accumulations. In addition, there must exist, or there must be a reasonable expectation that there will exist, the legal right to produce or a revenue interest in the production, installed means of delivering oil and natural gas or related substances to the market and all permits and financing required to implement the project. Reserves should not be assigned to adjacent reservoirs isolated by major, potentially sealing, faults until those reservoirs are penetrated and evaluated as economically producible. Reserves should not be assigned to areas that are clearly separated from a known accumulation by a non-productive reservoir (i.e., absence of reservoir, structurally low reservoir or negative test results). Such areas may contain prospective resources (i.e., potentially recoverable resources from undiscovered accumulations).
Reservoir	A porous and permeable underground formation containing a natural accumulation of producible natural gas and/or oil that is confined by impermeable rock or water barriers and is separate from other reservoirs.
Royalty interest	An interest that gives an owner the right to receive a portion of the resources or revenues without having to carry any costs of development.
Spacing	The distance between wells producing from the same reservoir. Spacing is often expressed in terms of acres (e.g., 40-acre spacing) and is often established by regulatory agencies.
Working interest	An operating interest that gives the owner the right to drill, produce and conduct operating activities on the property and receive a share of production and requires the owner to pay a share of the costs of drilling and production operations.

# GLOSSARY OF CERTAIN OTHER TERMS

The following is a glossary of certain other terms that are used in this report.

2012 Plan	The Company's 2012 Equity Incentive Plan.
Company	Diamondback Energy, Inc., a Delaware corporation.
Exchange Act	The Securities Exchange Act of 1934, as amended.
GAAP	Accounting principles generally accepted in the United States.
General Partner	Viper Energy Partners GP LLC, a Delaware limited liability company and the General Partner of the Partnership.
Indenture	The indenture relating to the Senior Notes, dated as of September 18, 2013, among the Company, the subsidiary guarantors party thereto and Wells Fargo, as the trustee, as supplemented.
NYMEX	New York Mercantile Exchange.
Partnership	Viper Energy Partners LP, a Delaware limited partnership.
Partnership agreement	The first amended and restated agreement of limited partnership, dated June 23, 2014, entered into by the General Partner and Diamondback in connection with the closing of the Viper Offering.
SEC	Securities and Exchange Commission.
Securities Act	The Securities Act of 1933, as amended.
Senior Notes	The Company's 7.625% senior unsecured notes due 2021 in the aggregate principal amount of \$450 million.
Viper LTIP	Viper Energy Partners LP Long Term Incentive Plan.
Viper Offering	The Partnerships' initial public offering.
Wells Fargo	Wells Fargo Bank, National Association.

#### CAUTIONARY STATEMENT REGARDING FORWARD-LOOKING STATEMENTS

Various statements contained in this report that express a belief, expectation, or intention, or that are not statements of historical fact, are forward-looking statements within the meaning of Section 27A of the Securities Act, and Section 21E of the Exchange Act. These forward-looking statements are subject to a number of risks and uncertainties, many of which are beyond our control. All statements, other than statements of historical fact, regarding our strategy, future operations, financial position, estimated revenues and losses, projected costs, prospects, plans and objectives of management are forward-looking statements. When used in this report, the words "could," "believe," "anticipate," "intend," "estimate," "expect," "may," "continue," "predict," "potential," "project" and similar expressions are intended to identify forward-looking statements, although not all forward-looking statements contain such identifying words. In particular, the factors discussed in this report and detailed under *Part II, Item 1A. Risk Factors* in this report and our Annual Report on Form 10–K for the year ended December 31, 2014 could affect our actual results and cause our actual results to differ materially from expectations, estimates or assumptions expressed, forecasted or implied in such forward-looking statements.

Forward-looking statements may include statements about our:

- business strategy;
- exploration and development drilling prospects, inventories, projects and programs;
- oil and natural gas reserves;
- acquisitions;
- · identified drilling locations;
- · ability to obtain permits and governmental approvals;
- technology;
- · financial strategy;
- realized oil and natural gas prices;
- production;
- · lease operating expenses, general and administrative costs and finding and development costs;
- · future operating results; and
- · plans, objectives, expectations and intentions.

All forward-looking statements speak only as of the date of this report. You should not place undue reliance on these forward-looking statements. These forward-looking statements are subject to a number of risks, uncertainties and assumptions. Moreover, we operate in a very competitive and rapidly changing environment. New risks emerge from time to time. It is not possible for our management to predict all risks, nor can we assess the impact of all factors on our business or the extent to which any factor, or combination of factors, may cause actual results to differ materially from those contained in any forward-looking statements we may make. Although we believe that our plans, intentions and expectations reflected in or suggested by the forward-looking statements we make in this report are reasonable, we can give no assurance that these plans, intentions or expectations will be achieved or occur, and actual results could differ materially and adversely from those anticipated or implied in the forward-looking statements.

# Diamondback Energy, Inc. and Subsidiaries Consolidated Balance Sheets (Unaudited)

September 30,

December 31,

		2015	2014	
	(In	thousands, except share da		
Assets				
Current assets:				
Cash and cash equivalents	\$	43,827 \$	30,183	
Restricted cash		500	500	
Accounts receivable:				
Joint interest and other		41,021	50,943	
Oil and natural gas sales		42,221	43,050	
Related party		_	4,001	
Inventories		2,602	2,827	
Derivative instruments		40,009	115,607	
Prepaid expenses and other		3,259	4,600	
Total current assets	<u> </u>	173,439	251,711	
Property and equipment:				
Oil and natural gas properties, based on the full cost method of accounting (\$1,099,604 and \$773,520 excluded from amortization at September 30, 2015 and December 31, 2014, respectively)		3,850,064	3,118,597	
Pipeline and gas gathering assets		7,176	7,174	
Other property and equipment		48,913	48,180	
Accumulated depletion, depreciation, amortization and impairment		(1,147,936)	(382,144)	
Net property and equipment	·	2,758,217	2,791,807	
Derivative instruments		_	1,934	
Deferred income taxes		5,641	_	
Other assets		54,257	50,029	
Total assets	\$	2,991,554 \$	3,095,481	
Liabilities and Stockholders' Equity				
Current liabilities:				
Accounts payable-trade	\$	32,010 \$	26,230	
Accrued capital expenditures		58,818	129,397	
Other accrued liabilities		76,527	41,149	
Revenues and royalties payable		20,421	30,000	
Deferred income taxes		12,396	39,953	
Total current liabilities		200,172	266,729	
Long-term debt		489,000	673,500	
Asset retirement obligations		12,662	8,447	
Deferred income taxes		_	161,592	
Total liabilities		701,834	1,110,268	
Commitments and contingencies (Note 14)				
Stockholders' equity:				
Common stock, \$0.01 par value, 100,000,000 shares authorized, 66,656,433 issued and outstanding at September 30, 2015; 56,887,583 issued and outstanding at December 31, 2014		667	569	
Additional paid-in capital		2,222,695	1,554,174	
Retained earnings		(166,951)	196,268	
Total Diamondback Energy, Inc. stockholders' equity		2,056,411	1,751,011	
Noncontrolling interest		233,309	234,202	
Total equity		2,289,720	1,985,213	
	\$	2,991,554 \$	3,095,481	
Total liabilities and equity	J.	۷,331,334 ֆ	5,055,401	

See accompanying notes to combined consolidated financial statements.

## Diamondback Energy, Inc. and Subsidiaries Consolidated Statements of Operations (Unaudited)

	Thr	Three Months Ended September 30,			Nine Months Ended September 30,		
		2015	2014		2015	2014	
			(In thousands, exc	ept p	er share amounts)		
Revenues:					•		
Oil sales	\$	101,307	\$ 126,406	5 \$	301,850 \$	331,446	
Natural gas sales		5,673	2,338	}	11,791	6,006	
Natural gas sales - related party		_	2,374	ļ.	2,640	6,370	
Natural gas liquid sales		4,966	3,619	)	13,585	9,507	
Natural gas liquid sales - related party		_	4,390	)	2,544	10,806	
Total revenues		111,946	139,127	<del>-</del> -	332,410	364,135	
Costs and expenses:		•	<u> </u>		<u> </u>	•	
Lease operating expenses		22,189	13,766	6	65,117	31,998	
Lease operating expenses - related party		_	39	)	_	218	
Production and ad valorem taxes		8,966	8,634	ļ.	24,883	22,318	
Production and ad valorem taxes - related party		_	320	)	153	1,032	
Gathering and transportation		1,688	110	)	3,374	426	
Gathering and transportation - related party			750	)	969	1,719	
Depreciation, depletion and amortization		52,375	45,370	)	169,148	116,364	
Impairment of oil and gas properties		273,737	_	_	597,188	_	
General and administrative expenses (including non-cash equity based compensation, net of capitalized amounts, of \$4,402 and \$2,069 for the three months ended September 30, 2015 and 2014, respectively, and \$13,659 and \$5,387 for the nine months ended September 30, 2015 and 2014, respectively)		6,861	6,016		21,774	13,891	
		665	479		1,672	1,095	
General and administrative expenses - related party  Asset retirement obligation accretion expense		238	127		588	303	
-		366,719	75,611		884,866	189,364	
Total costs and expenses			<u> </u>		<u> </u>		
Income (loss) from operations		(254,773)	63,516	)	(552,456)	174,771	
Other income (expense)		(10.622)	(0.946	2)	(21.404)	(24,000)	
Interest expense Other income		(10,633) 260	(9,846 17		(31,404)	(24,090)	
Other income - related party		40	31		,	91	
1 0		40			118		
Other expense		27,603	14,909		26,834	(1,416	
Gain (loss) on derivative instruments, net					•	(577)	
Total other income (expense), net		17,270	5,103		(3,322)	(25,975)	
Income (loss) before income taxes	_	(237,503)			(555,778)	148,796	
Provision for (benefit from) income taxes		(81,461)			(194,823)	52,742	
Net income (loss)		(156,042)			(360,955)	96,054	
Less: Net income attributable to noncontrolling interest		739	902		2,264	973	
Net income (loss) attributable to Diamondback Energy, Inc.	\$	(156,781)	\$ 43,739	\$	(363,219) \$	95,081	
Earnings (loss) per common share							
Basic	\$	(2.40)	\$ 0.79	\$	(5.88) \$	1.85	
Diluted	\$	(2.40)	\$ 0.79	\$	(5.88) \$	1.83	
Weighted average common shares outstanding							
Basic		65,251	55,152	2	61,727	51,489	
Diluted		65,251	55,442	2	61,727	51,888	
Diluicu		05,251	55,442	•	01,727	51	

See accompanying notes to combined consolidated financial statements.

## Diamondback Energy, Inc. and Subsidiaries Consolidated Statement of Stockholders' Equity (Unaudited)

	Common Stock		Additional —— Paid-in			Retained		Non- controlling			
	Shares	A	mount		Capital		Earnings		Interest	Total	
					(In	n the	ousands)				
Balance December 31, 2013	47,106	\$	471	\$	842,557	\$	2,513	\$	— \$	845,541	
Net proceeds from issuance of common units - Viper Energy Partners LP	_		_		_		_		232,334	232,334	
Unit-based compensation	_		_		_		_		1,011	1,011	
Stock-based compensation	_		_		9,134		_		_	9,134	
Tax benefits related to stock-based compensation	_		_		3,173		_		_	3,173	
Common shares issued in public offering, net of offering costs	9,200		92		693,289		_		_	693,381	
Exercise of stock options and vesting of restricted stock units	380		4		5,214		_		_	5,218	
Net income	_		_		_		95,081		973	96,054	
Balance September 30, 2014	56,686	\$	567	\$	1,553,367	\$	97,594	\$	234,318 \$	1,885,846	Ī
											=
Balance December 31, 2014	56,888	\$	569	\$	1,554,174	\$	196,268	\$	234,202 \$	1,985,213	
Unit-based compensation	_		_		_		_		2,956	2,956	
Stock-based compensation	_		_		15,827		_		_	15,827	
Distribution to noncontrolling interest	_		_		_		_		(6,113)	(6,113)	)
Common shares issued in public offering, net of offering costs	9,487		94		649,979		_		_	650,073	
Exercise of stock options and vesting of restricted stock units	282		4		2,715		_			2,719	
Net income (loss)			_				(363,219)		2,264	(360,955)	)
Balance September 30, 2015	66,657	\$	667	\$	2,222,695	\$	(166,951)	\$	233,309 \$	2,289,720	_

See accompanying notes to combined consolidated financial statements. \\

# Diamondback Energy, Inc. and Subsidiaries Consolidated Statements of Cash Flows (Unaudited)

	Nine Months Ended September 30			
		2015	2014	
		(In thousands	)	
Cash flows from operating activities:				
Net income (loss)	\$	(360,955) \$	96,054	
Adjustments to reconcile net income (loss) to net cash provided by operating activities:				
(Benefit from) provision for deferred income taxes		(194,790)	48,760	
Excess tax benefit from stock-based compensation		_	749	
Impairment of oil and gas properties		597,188	_	
Asset retirement obligation accretion expense		588	303	
Depreciation, depletion, and amortization		169,148	116,364	
Amortization of debt issuance costs		1,918	1,505	
Change in fair value of derivative instruments		77,532	(5,630)	
Stock-based compensation expense		13,659	5,387	
Gain on sale of assets, net		(91)	1,405	
Changes in operating assets and liabilities:				
Accounts receivable		13,112	(33,985)	
Accounts receivable-related party		_	(2,612)	
Inventories		225	915	
Prepaid expenses and other		569	(5,681)	
Accounts payable and accrued liabilities		22,756	7,812	
Accounts payable and accrued liabilities-related party		_	(17)	
Accrued interest		8,324	11,940	
Revenues and royalties payable		(9,579)	8,726	
Net cash provided by operating activities		339,604	251,995	
Cash flows from investing activities:		·		
Additions to oil and natural gas properties		(326,441)	(309,009)	
Additions to oil and natural gas properties-related party		(26)	(3,410)	
Acquisition of mineral interests		(32,291)	(57,688)	
Acquisition of leasehold interests		(425,507)	(840,482)	
Pipeline and gas gathering assets		(2)	(1,437)	
Purchase of other property and equipment		(992)	(43,215)	
Proceeds from sale of property and equipment		97	11	
Equity investments		(2,702)	(33,851)	
Net cash used in investing activities	<u></u>	(787,864)	(1,289,081)	
		(707,004)	(1,209,001)	
Cash flows from financing activities:		202 501	425.000	
Proceeds from borrowings on credit facility		392,501	425,900	
Repayment on credit facility		(577,001)	(295,900)	
Debt issuance costs		(303)	(2,358)	
Public offering costs		(586)	(2,203)	
Proceeds from public offerings		650,688	928,432	
Exercise of stock options		2,718	5,131	
Excess tax benefits of stock-based compensation			3,173	
Distribution to non-controlling interest		(6,113)	_	
Net cash provided by financing activities		461,904	1,062,175	
Net increase in cash and cash equivalents		13,644	25,089	
Cash and cash equivalents at beginning of period		30,183	15,555	
Cash and cash equivalents at end of period	\$	43,827 \$	40,644	

# Diamondback Energy, Inc. and Subsidiaries Consolidated Statements of Cash Flows - Continued (Unaudited)

	Nine Months Ended September 30,			
		2015	2014	
	(In thousands)			
Supplemental disclosure of cash flow information:				
Interest paid, net of capitalized interest	\$	21,117 \$	12,729	
Supplemental disclosure of non-cash transactions:				
Asset retirement obligation incurred	\$	448 \$	567	
Asset retirement obligation revisions in estimated liability	\$	60 \$	588	
Asset retirement obligation acquired	\$	3,123 \$	3,678	
Change in accrued capital expenditures	\$	(70,579) \$	43,865	
Capitalized stock-based compensation	\$	5,125 \$	4,758	

See accompanying notes to combined consolidated financial statements.

#### 1. DESCRIPTION OF THE BUSINESS AND BASIS OF PRESENTATION

#### Organization and Description of the Business

Diamondback Energy, Inc. ("Diamondback" or the "Company"), together with its subsidiaries, is an independent oil and gas company currently focused on the acquisition, development, exploration and exploitation of unconventional, onshore oil and natural gas reserves in the Permian Basin in West Texas. Diamondback was incorporated in Delaware on December 30, 2011.

On June 17, 2014, Diamondback entered into a contribution agreement with Viper Energy Partners LP (the "Partnership"), Viper Energy Partners GP LLC (the "General Partner") and Viper Energy Partners LLC to transfer Diamondback's ownership interest in Viper Energy Partners LLC to the Partnership in exchange for 70,450,000 common units. Diamondback also owns and controls the General Partner, which holds a non-economic general partner interest in the Partnership. On June 23, 2014, the Partnership completed its initial public offering (the "Viper Offering") of 5,750,000 common units, and the Company's common units represented an approximate 92% limited partner interest in the Partnership. On September 19, 2014, the Partnership completed an underwritten public offering of 3,500,000 common units. At the completion of this offering, the Company owned approximately 88% of the common units of the Partnership. See Note 4—Viper Energy Partners LP for additional information regarding the Partnership.

The wholly-owned subsidiaries of Diamondback, as of September 30, 2015, include Diamondback E&P LLC, a Delaware limited liability company, Diamondback O&G LLC, a Delaware limited liability company, Viper Energy Partners GP LLC, a Delaware limited liability company, and White Fang Energy LLC, a Delaware limited liability company. The consolidated subsidiaries include the wholly-owned subsidiaries as well as Viper Energy Partners LP, a Delaware limited partnership, and Viper Energy Partners LLC, a Delaware limited liability company.

#### **Basis of Presentation**

The consolidated financial statements include the accounts of the Company and its subsidiaries after all significant intercompany balances and transactions have been eliminated upon consolidation.

The Partnership is consolidated in the financial statements of the Company. As of September 30, 2015, the Company owned approximately 88% of the common units of the Partnership and the Company's wholly-owned subsidiary, Viper Energy Partners GP LLC, is the General Partner of the Partnership.

These financial statements have been prepared by the Company without audit, pursuant to the rules and regulations of the SEC. They reflect all adjustments that are, in the opinion of management, necessary for a fair statement of the results for interim periods, on a basis consistent with the annual audited financial statements. All such adjustments are of a normal recurring nature. Certain information, accounting policies and footnote disclosures normally included in financial statements prepared in accordance with GAAP have been omitted pursuant to such rules and regulations, although the Company believes the disclosures are adequate to make the information presented not misleading. This Quarterly Report on Form 10–Q should be read in conjunction with the Company's most recent Annual Report on Form 10–K for the fiscal year ended December 31, 2014, which contains a summary of the Company's significant accounting policies and other disclosures.

#### 2. SUMMARY OF SIGNIFICANT ACCOUNTING POLICIES

#### Use of Estimates

Certain amounts included in or affecting the Company's consolidated financial statements and related disclosures must be estimated by management, requiring certain assumptions to be made with respect to values or conditions that cannot be known with certainty at the time the consolidated financial statements are prepared. These estimates and assumptions affect the amounts the Company reports for assets and liabilities and the Company's disclosure of contingent assets and liabilities at the date of the consolidated financial statements. Actual results could differ from those estimates.

The Company evaluates these estimates on an ongoing basis, using historical experience, consultation with experts and other methods the Company considers reasonable in the particular circumstances. Nevertheless, actual results may differ significantly from the Company's estimates. Any effects on the Company's business, financial position or results of operations resulting from revisions to these estimates are recorded in the period in which the facts that give rise to the revision become known. Significant items subject to such estimates and assumptions include estimates of proved oil and natural gas reserves and related present value estimates of future net cash flows therefrom, the carrying value of oil and natural gas properties, asset retirement obligations, the fair value determination of acquired assets and liabilities, stock-based compensation, fair value estimates of commodity derivatives and estimates of income taxes.

#### **New Accounting Pronouncements**

In May 2014, the Financial Accounting Standards Board issued Accounting Standards Update 2014-09, "Revenue from Contracts with Customers". This update supersedes most of the existing revenue recognition requirements in GAAP and requires (i) an entity to recognize revenue when it transfers promised goods or services to customers in an amount that reflects the consideration to which the entity expects to be entitled to in exchange for those goods or services and (ii) requires expanded disclosures regarding the nature, amount, timing, and certainty of revenue and cash flows from contracts with customers. The standard will be effective for annual and interim reporting periods beginning after December 15, 2017, with early application not permitted. The standard allows for either full retrospective adoption, meaning the standard is applied to all periods presented in the financial statements, or modified retrospective adoption, meaning the standard is applied only to the most current period presented. The Company is currently evaluating the impact, if any, that the adoption of this update will have on the Company's financial position, results of operations, and liquidity.

In April 2015, the Financial Accounting Standards Board issued Accounting Standards Update 2015-03, "Interest—Imputation of Interest". This update requires that debt issuance costs related to a recognized debt liability (except costs associated with revolving debt arrangements) be presented in the balance sheet as a direct deduction from that debt liability, consistent with the presentation of a debt discount to simplify the presentation of debt issuance costs. The standard will be effective for financial statements issued for fiscal years beginning after December 15, 2015, and interim periods within fiscal years beginning after December 15, 2016. Early application will be permitted for financial statements that have not previously been issued. Adoption of the new guidance will only affect the presentation of the Company's consolidated balance sheets and will not have a material impact on its consolidated financial statements.

#### 3. ACQUISITIONS

#### 2015 Activity

Since January 1, 2015, the Company has completed acquisitions from unrelated third party sellers of an aggregate of approximately 16,034 gross (12,396 net) acres in the Midland Basin, primarily in northwest Howard County, for an aggregate purchase price of approximately \$425.5 million, subject to certain adjustments. The acquisitions were accounted for according to the acquisition method, which requires the recording of net assets acquired and consideration transferred at fair value. These acquisitions were funded with the net proceeds of the May 2015 equity offering discussed in Note 9 and borrowings under the Company's revolving credit facility discussed in Note 8.

On July 9, 2015, the Company completed the sale of an approximate average 1.5% overriding royalty interest in certain of its acreage primarily located in Howard County, Texas to the Partnership for \$31.1 million. The Partnership primarily funded this acquisition with borrowings under its revolving credit facility discussed in Note 8.

#### 2014 Activity

On September 9, 2014, the Company completed the acquisition of oil and natural gas interests in the Permian Basin from unrelated third party sellers. The Company acquired approximately 17,617 gross (12,967 net) acres with an approximate 74% working interest (approximately 75% net revenue interest). The acquisition was accounted for according to the acquisition method, which requires the recording of net assets acquired and consideration transferred at fair value. This acquisition was funded with the net proceeds of the July 2014 equity offering discussed in Note 9 below and borrowings under the Company's revolving credit facility discussed in Note 8.

There were no material changes from the purchase price allocation disclosed in the Company's Annual Report on Form 10-K for the year ended December 31, 2014.

The Company has included in its consolidated statements of operations revenues of \$4.9 million and direct operating expenses of \$2.8 million for the three months ended September 30, 2015 due to the acquisition and revenues of \$15.9 million and direct operating expenses of \$8.4 million for the nine months ended September 30, 2015 due to the acquisition. For each of the three and nine months ended September 30, 2014, the Company has included in its consolidated statements of operations revenues of \$2.8 million and direct operating expenses of \$1.4 million attributable to the period from September 9, 2014 to September 30, 2014 due to the acquisition. The disclosure of net earnings is impracticable to calculate due to the full cost method of depletion.

On February 27 and 28, 2014, the Company completed acquisitions of oil and natural gas interests in the Permian Basin from unrelated third party sellers. The Company acquired approximately 6,450 gross (4,785 net) acres with a 74% working interest (56% net revenue interest). The acquisitions were accounted for according to the acquisition method, which requires the recording of net assets acquired and consideration transferred at fair value. These acquisitions were funded with the net proceeds of the February 2014 equity offering discussed in Note 9 and borrowings under the Company's revolving credit facility discussed in Note 8.

There were no material changes from the purchase price allocation disclosed in the Company's Annual Report on Form 10-K for the year ended December 31, 2014.

The Company has included in its consolidated statements of operations revenues of \$9.8 million and direct operating expenses of \$2.7 million for the three months ended September 30, 2015 and revenues of \$11.8 million and direct operating expenses of \$0.1 million for the three months ended September 30, 2014, due to the acquisitions. The Company has included in its consolidated statements of operations revenues of \$24.1 million and direct operating expenses of \$6.9 million for the nine months ended September 30, 2015 and revenues of \$31.0 million and direct operating expenses of \$4.7 million for the nine months ended September 30, 2014 attributable to the period from February 28, 2014 to September 30, 2014, due to the acquisitions. The disclosure of net earnings is impracticable to calculate due to the full cost method of depletion.

#### Pro Forma Financial Information

The following unaudited summary pro forma combined consolidated statement of operations data of Diamondback for the three and nine months ended September 30, 2014 have been prepared to give effect to the February 27 and 28, 2014 acquisitions and the September 9, 2014 acquisition as if they had occurred on January 1, 2014. The pro forma data are not necessarily indicative of financial results that would have been attained had the acquisitions occurred on January 1, 2014. The pro forma data also necessarily exclude various operation expenses related to the properties and the financial statements should not be viewed as indicative of operations in future periods.

	Pro Form	ıa		
	(Unaudited)			
Three Months	Ended	<b>Nine Months Ended</b>		
Septem	ber 30, 2014	September 30, 2014		
	(in thousan	ıds)		
\$	139,127 \$	409,520		
	63,516	186,483		
	43,739	102,583		

### 4. VIPER ENERGY PARTNERS LP

The Partnership is a publicly traded Delaware limited partnership, the common units of which are listed on the NASDAQ Global Market under the symbol "VNOM". The Partnership was formed by Diamondback on February 27, 2014, to, among other things, own, acquire and exploit oil and natural gas properties in North America. The Partnership is currently focused on oil and natural gas properties in the Permian Basin. Viper Energy Partners GP LLC, a fully-consolidated subsidiary of Diamondback, serves as the general partner of, and holds a non-economic general

partner interest in, the Partnership. As of September 30, 2015, the Company owned approximately 88% of the common units of the Partnership.

Prior to the completion on June 23, 2014 of the Viper Offering, Diamondback owned all of the general and limited partner interests in the Partnership. The Viper Offering consisted of 5,750,000 common units representing approximately 8% of the limited partner interests in the Partnership at a price to the public of \$26.00 per common unit, which included 750,000 common units issued pursuant to an option to purchase additional common units granted to the underwriters on the same terms. The Partnership received net proceeds of approximately \$137.2 million from the sale of these common units, net of offering expenses and underwriting discounts and commissions.

In connection with the Viper Offering, Diamondback contributed all of the membership interests in Viper Energy Partners LLC to the Partnership in exchange for 70,450,000 common units. In addition, in connection with the closing of the Viper Offering, the Partnership agreed to distribute to Diamondback all cash and cash equivalents and the royalty income receivable on hand in the aggregate amount of approximately \$11.3 million and the net proceeds from the Viper Offering. As of September 30, 2014, the Partnership had distributed \$148.8 million to Diamondback and the Partnership recorded a payable balance of approximately \$11.3 million. The contribution of Viper Energy Partners LLC to the Partnership was accounted for as a combination of entities under common control with assets and liabilities transferred at their carrying amounts in a manner similar to a pooling of interests. During the three and nine months ended September 30, 2015, the Partnership distributed \$15.5 million and \$46.5 million, respectively, to Diamondback in respect of its common units.

#### Partnership Agreement

In connection with the closing of the Viper Offering, the General Partner and Diamondback entered into the first amended and restated agreement of limited partnership, dated June 23, 2014 (the "Partnership Agreement"). The Partnership Agreement requires the Partnership to reimburse the General Partner for all direct and indirect expenses incurred or paid on the Partnership's behalf and all other expenses allocable to the Partnership or otherwise incurred by the General Partner in connection with operating the Partnership's business. The Partnership Agreement does not set a limit on the amount of expenses for which the General Partner and its affiliates may be reimbursed. These expenses include salary, bonus, incentive compensation and other amounts paid to persons who perform services for the Partnership or on its behalf and expenses allocated to the General Partner by its affiliates. The General Partner is entitled to determine the expenses that are allocable to the Partnership.

#### Tax Sharing

In connection with the closing of the Viper Offering, the Partnership entered into a tax sharing agreement with Diamondback, dated June 23, 2014, pursuant to which the Partnership agreed to reimburse Diamondback for its share of state and local income and other taxes for which the Partnership's results are included in a combined or consolidated tax return filed by Diamondback with respect to taxable periods including or beginning on June 23, 2014. The amount of any such reimbursement is limited to the tax the Partnership would have paid had it not been included in a combined group with Diamondback. Diamondback may use its tax attributes to cause its combined or consolidated group, of which the Partnership may be a member for this purpose, to owe less or no tax. In such a situation, the Partnership agreed to reimburse Diamondback for the tax the Partnership would have owed had the tax attributes not been available or used for the Partnership's benefit, even though Diamondback had no cash tax expense for that period.

## Other Agreements

See Note 11—Related Party Transactions for information regarding the advisory services agreement the Partnership and the General Partner entered into with Wexford Capital LP ("Wexford").

The Partnership has entered into a secured revolving credit facility with Wells Fargo, as administrative agent sole book runner and lead arranger. See Note 8—Debt for a description of this credit facility.

#### 5. PROPERTY AND EQUIPMENT

Property and equipment includes the following:

	·	September 30, 2015	December 31, 2014
		(in thousa	ands)
Oil and natural gas properties:			
Subject to depletion	\$	2,750,460 \$	2,345,077
Not subject to depletion-acquisition costs			
Incurred in 2015		421,576	_
Incurred in 2014		543,499	576,802
Incurred in 2013		71,802	130,474
Incurred in 2012		62,727	65,480
Incurred in 2011		_	764
Total not subject to depletion		1,099,604	773,520
Gross oil and natural gas properties		3,850,064	3,118,597
Accumulated depletion		(870,569)	(379,481)
Impairment		(273,737)	_
Oil and natural gas properties, net		2,705,758	2,739,116
Pipeline and gas gathering assets		7,176	7,174
Other property and equipment		48,913	48,180
Accumulated depreciation		(3,630)	(2,663)
Property and equipment, net of accumulated depreciation, depletion, amortization and impairment	\$	2,758,217 \$	2,791,807

The Company uses the full cost method of accounting for its oil and natural gas properties. Under this method, all acquisition, exploration and development costs, including certain internal costs, are capitalized and amortized on a composite unit of production method based on proved oil, natural gas liquids and natural gas reserves. Internal costs capitalized to the full cost pool represent management's estimate of costs incurred directly related to exploration and development activities such as geological and other administrative costs associated with overseeing the exploration and development activities. All internal costs not directly associated with exploration and development activities were charged to expense as they were incurred. Capitalized internal costs were approximately \$4.0 million and \$2.4 million for the three months ended September 30, 2015 and 2014, respectively, and \$12.1 million and \$7.3 million for the nine months ended September 30, 2015 and 2014, respectively. Costs associated with unevaluated properties are excluded from the full cost pool until the Company has made a determination as to the existence of proved reserves. The inclusion of the Company's unevaluated costs into the amortization base is expected to be completed within three to five years. Sales of oil and natural gas properties, whether or not being amortized currently, are accounted for as adjustments of capitalized costs, with no gain or loss recognized, unless such adjustments would significantly alter the relationship between capitalized costs and proved reserves of oil, natural gas liquids and natural gas.

Under this method of accounting, the Company is required to perform a ceiling test each quarter. The test determines a limit, or ceiling, on the book value of the proved oil and gas properties. Net capitalized costs are limited to the lower of unamortized cost net of deferred income taxes, or the cost center ceiling. The cost center ceiling is defined as the sum of (a) estimated future net revenues, discounted at 10% per annum, from proved reserves, based on the trailing 12-month unweighted average of the first-day-of-the-month price, adjusted for any contract provisions or financial derivatives, if any, that hedge the Company's oil and natural gas revenue, and excluding the estimated abandonment costs for properties with asset retirement obligations recorded on the balance sheet, (b) the cost of properties not being amortized, if any, and (c) the lower of cost or market value of unproved properties included in the cost being amortized, including related deferred taxes for differences between the book and tax basis of the oil and natural gas properties. If the net book value, including related deferred taxes, exceeds the ceiling, an impairment or non-cash writedown is required.

As a result of the significant decline in prices from over \$91.00 per Bbl in September 2014 to a range of prices between \$38.00 per Bbl and \$62.00 per Bbl in 2015, the Company recorded non-cash ceiling test impairments for the nine months ended September 30, 2015 of \$597.2 million, which is included in accumulated depletion. The Company did not have any impairment of its proved oil and gas properties during 2014. The impairment charge affected the Company's reported net income but did not reduce our cash flow. In addition to commodity prices, the Company's production rates, levels of proved reserves, future development costs, transfers of unevaluated properties and other factors will determine its actual ceiling test calculation and impairment analysis in future periods.

#### 6. ASSET RETIREMENT OBLIGATIONS

The following table describes the changes to the Company's asset retirement obligation liability for the following periods:

	Nine Months Ended September 30,		
	 2015	2014	
	(in thousands	s)	
Asset retirement obligation, beginning of period	\$ 8,486 \$	3,029	
Additional liability incurred	448	567	
Liabilities acquired	3,123	3,678	
Liabilities settled	(4)	(10)	
Accretion expense	588	303	
Revisions in estimated liabilities	60	588	
Asset retirement obligation, end of period	 12,701	8,155	
Less current portion	39	40	
Asset retirement obligations - long-term	\$ 12,662 \$	8,115	

The Company's asset retirement obligations primarily relate to the future plugging and abandonment of wells and related facilities. The Company estimates the future plugging and abandonment costs of wells, the ultimate productive life of the properties, a risk-adjusted discount rate and an inflation factor in order to determine the current present value of this obligation. To the extent future revisions to these assumptions impact the present value of the existing asset retirement obligation liability, a corresponding adjustment is made to the oil and natural gas property balance.

#### 7. EQUITY METHOD INVESTMENTS

In October 2014, the Company paid \$0.6 million for a minority interest in an entity that was formed to develop, own and operate an integrated water management system to gather, store, process, treat, distribute and dispose of water to exploration and production companies operating in Midland, Martin and Andrews Counties, Texas. The board of this entity may also authorize the entity to offer these services to other counties in the Permian Basin and to pursue other business opportunities. The Company has committed to invest an aggregate amount of \$5.0 million in this entity, and several other third parties have committed to invest an aggregate of \$15.0 million. For the three and nine months ended September 30, 2015, the Company invested an additional \$1.0 million and \$2.7 million, respectively, in this entity. The Company will retain a minority interest after all commitments are received. The entity was formed as a limited liability company and maintains a specific ownership account for each investor, similar to a partnership capital account structure. Therefore, the Company accounts for this investment under the equity method of accounting.

#### 8. DEBT

Long-term debt consisted of the following as of the dates indicated:

	September 30,	•	December 31,
	2015		2014
		(in thousands)	
Revolving credit facility	\$	10,000 \$	223,500
7.625 % Senior Notes due 2021	4	50,000	450,000
Partnership revolving credit facility		29,000	_
Total long-term debt	\$ 4	\$89,000 \$	673,500

#### Senior Notes

On September 18, 2013, the Company completed an offering of \$450.0 million in aggregate principal amount of 7.625% senior unsecured notes due 2021 (the "Senior Notes"). The Senior Notes bear interest at the rate of 7.625% per annum, payable semi-annually, in arrears on April 1 and October 1 of each year, commencing on April 1, 2014 and will mature on October 1, 2021. On June 23, 2014, in connection with the Viper Offering, the Company designated the Partnership, the General Partner and Viper Energy LLC as unrestricted subsidiaries and, upon such designation, Viper Energy LLC, which was a guarantor under the indenture governing of the Senior Notes, was released as a guarantor under the indenture. As of September 30, 2015, the Senior Notes are fully and unconditionally guaranteed by Diamondback O&G LLC, Diamondback E&P LLC and White Fang Energy LLC and will also be guaranteed by any future restricted subsidiaries of Diamondback. The net proceeds from the Senior Notes were used to fund the acquisition of mineral interests underlying approximately 14,804 gross (12,687 net) acres in Midland County, Texas in the Permian Basin.

The Senior Notes were issued under, and are governed by, an indenture among the Company, the subsidiary guarantors party thereto and Wells Fargo Bank, National Association ("Wells Fargo"), as the trustee, as supplemented (the "Indenture"). The Indenture contains certain covenants that, subject to certain exceptions and qualifications, among other things, limit the Company's ability and the ability of the restricted subsidiaries to incur or guarantee additional indebtedness, make certain investments, declare or pay dividends or make other distributions on, or redeem or repurchase, capital stock, prepay subordinated indebtedness, sell assets including capital stock of subsidiaries, agree to payment restrictions affecting the Company's restricted subsidiaries, consolidate, merge, sell or otherwise dispose of all or substantially all of its assets, enter into transactions with affiliates, incur liens, engage in business other than the oil and gas business and designate certain of the Company's subsidiaries as unrestricted subsidiaries. If the Company experiences certain kinds of changes of control or if it sells certain of its assets, holders of the Senior Notes may have the right to require the Company to repurchase their Senior Notes.

The Company will have the option to redeem the Senior Notes, in whole or in part, at any time on or after October 1, 2016 at the redemption prices (expressed as percentages of principal amount) of 105.719% for the 12-month period beginning on October 1, 2016, 103.813% for the 12-month period beginning on October 1, 2017, 101.906% for the 12-month period beginning on October 1, 2018 and 100.000% beginning on October 1, 2019 and at any time thereafter with any accrued and unpaid interest to, but not including, the date of redemption. In addition, prior to October 1, 2016, the Company may redeem all or a part of the Senior Notes at a price equal to 100% of the principal amount thereof, plus accrued and unpaid interest, if any, to the redemption date, plus a "make-whole" premium at the redemption date. Furthermore, before October 1, 2016, the Company may, at any time or from time to time, redeem up to 35% of the aggregate principal amount of the Senior Notes with the net cash proceeds of certain equity offerings at a redemption price of 107.625% of the principal amount of the Senior Notes being redeemed plus any accrued and unpaid interest to the date of redemption, if at least 65% of the aggregate principal amount of the Senior Notes originally issued under the Indenture remains outstanding immediately after such redemption and the redemption occurs within 120 days of the closing date of such equity offering.

In connection with the issuance of the Senior Notes, the Company and the subsidiary guarantors entered into a registration rights agreement with the initial purchasers on September 18, 2013, pursuant to which the Company and the subsidiary guarantors agreed to file a registration statement with respect to an offer to exchange the Senior Notes

for a new issue of substantially identical debt securities registered under the Securities Act, which registration statement was declared effective by the SEC on September 15, 2014 and the exchange offer completed on October 23, 2014.

#### The Company's Credit Facility

On June 9, 2014, Diamondback O&G LLC, as borrower, entered into a first amendment and on November 13, 2014, Diamondback O&G LLC entered into a second amendment to the second amended and restated credit agreement, dated November 1, 2013 (the "credit agreement"). The first amendment modified certain provisions of the credit agreement to, among other things, allow one or more of the Company's subsidiaries to be designated as "Unrestricted Subsidiaries" that are not subject to certain restrictions contained in the credit agreement. In connection with the Viper Offering, the Partnership, the General Partner and Viper Energy Partners LLC were designated as unrestricted subsidiaries under the credit agreement. As of September 30, 2015, the credit agreement was guaranteed by Diamondback, Diamondback E&P LLC and White Fang Energy LLC and will also be guaranteed by any future restricted subsidiaries of Diamondback. The credit agreement is also secured by substantially all of the assets of Diamondback O&G LLC, the Company and the other guarantors.

The second amendment increased the maximum amount of the credit facility to \$2.0 billion, modified the dates and deadlines of the credit agreement relating to the scheduled borrowing base redeterminations based on the Company's oil and natural gas reserves and other factors and added new provisions that allow the Company to elect a commitment amount that is less than its borrowing base as determined by the lenders. The borrowing base is scheduled to be re-determined semi-annually with effective dates of May 1st and November 1st. In addition, the Company may request up to three additional redeterminations of the borrowing base during any 12-month period. As of September 30, 2015, the borrowing base was set at \$725.0 million, of which the Company had elected a commitment amount of \$500.0 million, and the Company had outstanding borrowings of \$10.0 million.

The outstanding borrowings under the credit agreement bear interest at a rate elected by the Company that is equal to an alternative base rate (which is equal to the greatest of the prime rate, the Federal Funds effective rate plus 0.5% and 3-month LIBOR plus 1.0%) or LIBOR, in each case plus the applicable margin. The applicable margin ranges from 0.5% to 1.50% in the case of the alternative base rate and from 1.50% to 2.50% in the case of LIBOR, in each case depending on the amount of the loan outstanding in relation to the borrowing base. The Company is obligated to pay a quarterly commitment fee ranging from 0.375% to 0.500% per year on the unused portion of the borrowing base, which fee is also dependent on the amount of the loan outstanding in relation to the borrowing base. Loan principal may be optionally repaid from time to time without premium or penalty (other than customary LIBOR breakage), and is required to be repaid (a) to the extent that the loan amount exceeds the borrowing base, whether due to a borrowing base redetermination or otherwise (in some cases subject to a cure period), (b) in an amount equal to the net cash proceeds from the sale of property when a borrowing base deficiency or event of default exists under the credit agreement and (c) at the maturity date of November 1, 2018.

The credit agreement contains various affirmative, negative and financial maintenance covenants. These covenants, among other things, limit additional indebtedness, additional liens, sales of assets, mergers and consolidations, dividends and distributions, transactions with affiliates and entering into certain swap agreements and require the maintenance of the financial ratios described below.

Financial Covenant Required Ratio

Ratio of total debt to EBITDAX Not greater than 4.0 to 1.0

Ratio of current assets to liabilities, as defined in the credit agreement

Not less than 1.0 to 1.0

The covenant prohibiting additional indebtedness allows for the issuance of unsecured debt of up to \$750.0 million in the form of senior or senior subordinated notes and, in connection with any such issuance, the reduction of the borrowing base by 25% of the stated principal amount of each such issuance. A borrowing base reduction in connection with such issuance may require a portion of the outstanding principal of the loan to be repaid. As of September 30, 2015, the Company had \$450.0 million of senior unsecured notes outstanding.

As of September 30, 2015 and December 31, 2014, the Company was in compliance with all financial covenants under its revolving credit facility, as then in effect. The lenders may accelerate all of the indebtedness under the Company's revolving credit facility upon the occurrence and during the continuance of any event of default. The credit agreement contains customary events of default, including non-payment, breach of covenants, materially incorrect

representations, cross-default, bankruptcy and change of control. There are no cure periods for events of default due to non-payment of principal and breaches of negative and financial covenants, but non-payment of interest and breaches of certain affirmative covenants are subject to customary cure periods.

#### The Partnership's Credit Agreement

On July 8, 2014, the Partnership entered into a secured revolving credit agreement with Wells Fargo, as the administrative agent, sole book runner and lead arranger. The credit agreement, which was amended August 15, 2014 to add additional lenders to the lending group, provides for a revolving credit facility in the maximum amount of \$500.0 million, subject to scheduled semi-annual and other elective collateral borrowing base redeterminations based on the Partnership's oil and natural gas reserves and other factors. The borrowing base is scheduled to be re-determined semi-annually with effective dates of April 1st and October 1st. In addition, the Partnership may request up to three additional redeterminations of the borrowing base during any 12-month period. The credit agreement was further amended on May 22, 2015 to, among other things, increase the borrowing base from \$110.0 million to \$175.0 million and to provide for certain restrictions on purchasing margin stock. As of September 30, 2015, the borrowing base remained at \$175.0 million. The Partnership had \$29.0 million outstanding under its credit agreement as of September 30, 2015

The outstanding borrowings under the credit agreement bear interest at a rate elected by the Partnership that is equal to an alternative base rate (which is equal to the greatest of the prime rate, the Federal Funds effective rate plus 0.5% and 3-month LIBOR plus 1.0%) or LIBOR, in each case plus the applicable margin. The applicable margin ranges from 0.5% to 1.50% in the case of the alternative base rate and from 1.50% to 2.50% in the case of LIBOR, in each case depending on the amount of the loan outstanding in relation to the borrowing base. The Partnership is obligated to pay a quarterly commitment fee ranging from 0.375% to 0.500% per year on the unused portion of the borrowing base, which fee is also dependent on the amount of the loan outstanding in relation to the borrowing base. Loan principal may be optionally repaid from time to time without premium or penalty (other than customary LIBOR breakage), and is required to be repaid (a) to the extent that the loan amount exceeds the borrowing base, whether due to a borrowing base redetermination or otherwise (in some cases subject to a cure period) and (b) at the maturity date of July 8, 2019. The loan is secured by substantially all of the assets of the Partnership and its subsidiaries.

The credit agreement contains various affirmative, negative and financial maintenance covenants. These covenants, among other things, limit additional indebtedness, purchases of margin stock, additional liens, sales of assets, mergers and consolidations, dividends and distributions, transactions with affiliates and entering into certain swap agreements and require the maintenance of the financial ratios described below.

Financial Covenant Required Ratio

Ratio of total debt to EBITDAX<sup>(1)</sup> Not greater than 4.0 to 1.0

Ratio of current assets to liabilities, as defined in the credit agreement

Not less than 1.0 to 1.0

(1) EBITDAX is annualized for the four fiscal quarters ending on the last day of the fiscal quarter for which financial statements are available, beginning with the quarter ended September 30, 2014.

The covenant prohibiting additional indebtedness allows for the issuance of unsecured debt of up to \$250.0 million in the form of senior unsecured notes and, in connection with any such issuance, the reduction of the borrowing base by 25% of the stated principal amount of each such issuance. A borrowing base reduction in connection with such issuance may require a portion of the outstanding principal of the loan to be repaid.

The lenders may accelerate all of the indebtedness under the Partnership's credit agreement upon the occurrence and during the continuance of any event of default. The Partnership's credit agreement contains customary events of default, including non-payment, breach of covenants, materially incorrect representations, cross-default, bankruptcy and change of control. There are no cure periods for events of default due to non-payment of principal and breaches of negative and financial covenants, but non-payment of interest and breaches of certain affirmative covenants are subject to customary cure periods.

#### 9. CAPITAL STOCK AND EARNINGS PER SHARE

As of September 30, 2015, Diamondback had completed the following equity offerings since January 1, 2014:

In February 2014, the Company completed an underwritten public offering of 3,450,000 shares of common stock, which included 450,000 shares of common stock issued pursuant to an option to purchase additional shares granted to the underwriters. The stock was sold to the public at \$62.67 per share and the Company received net proceeds of approximately \$208.4 million from the sale of these shares of common stock, net of offering expenses and underwriting discounts and commissions.

In July 2014, the Company completed an underwritten public offering of 5,750,000 shares of common stock, which included 750,000 shares of common stock issued pursuant to an option to purchase additional shares granted to the underwriters. The stock was sold to the public at \$87.00 per share and the Company received net proceeds of approximately \$485.0 million from the sale of these shares of common stock, net of offering expenses and underwriting discounts and commissions.

In January 2015, the Company completed an underwritten public offering of 2,012,500 shares of common stock, which included 262,500 shares of common stock issued pursuant to an option to purchase additional shares granted to the underwriters. The stock was sold to the underwriters at \$59.34 per share and the Company received net proceeds of approximately \$119.4 million from the sale of these shares of common stock, net of offering expenses and underwriting discounts and commissions.

In May 2015, the Company completed an underwritten public offering of 4,600,000 shares of common stock, which included 600,000 shares of common stock issued pursuant to an option to purchase additional shares granted to the underwriters. The stock was sold to the underwriters at \$72.53 per share and the Company received net proceeds of approximately \$333.6 million from the sale of these shares of common stock, net of offering expenses and underwriting discounts and commissions.

In August 2015, the Company completed an underwritten public offering of 2,875,000 shares of common stock, which included 375,000 shares of common stock issued pursuant to an option to purchase additional shares granted to the underwriters. The stock was sold to the underwriters at \$68.74 per share and the Company received net proceeds of approximately \$197.6 million from the sale of these shares of common stock, net of offering expenses and underwriting discounts and commissions.

#### Earnings Per Share

The Company's basic earnings per share amounts have been computed based on the weighted-average number of shares of common stock outstanding for the period. Diluted earnings per share include the effect of potentially dilutive shares outstanding for the period. Additionally, for the diluted earnings per share computation, the per share earnings of the Partnership are included in the consolidated earnings per share computation based on the consolidated group's holdings of the subsidiary. A reconciliation of the components of basic and diluted earnings per common share is presented in the table below:

Three Months Ended September 30, 2015 2014 Per Per Shares Share Shares Share Income Income (in thousands, except per share amounts) Basic: Net income attributable to common stock \$ (156,781)65,251 \$ (2.40) \$ 43,739 55,152 \$ 0.79 **Effect of Dilutive Securities:** Dilutive effect of potential common shares issuable \$ (53)290 Diluted: (2.40) \$ 43,686 55,442 \$ (156,781)65,251 \$ 0.79 Net income attributable to common stock \$

	Nine	Months	Ended	Se	ptember	30	
--	------	--------	-------	----	---------	----	--

			2015			2014	
				Per			Per
		Income	Shares	Share	Income	Shares	Share
	(in thousands, except per share amounts)						
Basic:							
Net income attributable to common stock	\$	(363,219)	61,727 \$	(5.88) \$	95,081	51,489	\$ 1.85
Effect of Dilutive Securities:						<del>-</del>	
Dilutive effect of potential common shares issuable	\$	_	_		16	399	
Diluted:				_			
Net income attributable to common stock	\$	(363,219)	61,727 \$	(5.88) \$	95,097	51,888	\$ 1.83

For the three and nine months ended September 30, 2015, there were 124,400 shares and 191,118 shares, respectively, that were not included in the computation of diluted earnings per share because their inclusion would have been anti-dilutive for the periods presented but could potentially dilute basic earnings per share in future periods.

## 10. EQUITY-BASED COMPENSATION

The following table presents the effects of the equity compensation plans and related costs:

	Three Months Ended September 30,			N	Nine Months Ended September 30,		
		2015	2014		2015	2014	
General and administrative expenses	\$	4,402 \$	2,069	\$	13,659 \$	5,387	
Equity-based compensation capitalized pursuant to full cost method of accounting for oil and natural gas properties		1,534	2,043		5,125	4,758	

### Stock Options

The following table presents the Company's stock option activity under the Company's 2012 Equity Incentive Plan ("2012 Plan") for the nine months ended September 30, 2015.

		Weighted A	Average	
		Exercise	Remaining	Intrinsic
	Options	Price	Term	Value
			(in years)	(in thousands)
Outstanding at December 31, 2014	313,105 \$	18.29		
Exercised	(150,605) \$	18.05		
Outstanding at September 30, 2015	162,500 \$	18.51	1.29 \$	7,489
Vested and Expected to Vest at September 30, 2015	162,500 \$	18.51	1.29 \$	7,489
Exercisable at September 30, 2015	118,500 \$	17.50	1.03 \$	5,581

The aggregate intrinsic value of stock options that were exercised during the nine months ended September 30, 2015 and 2014 was \$8.4 million and \$16.8 million, respectively. As of September 30, 2015, the unrecognized compensation cost related to unvested stock options was \$0.1 million. Such cost is expected to be recognized over a weighted-average period of 1.27 years.

#### Restricted Stock Units

The following table presents the Company's restricted stock units activity under the 2012 Plan during the nine months ended September 30, 2015.

		Weighted Average
	Restricted Stock	<b>Grant-Date</b>
	Units	Fair Value
Unvested at December 31, 2014	167,291 \$	49.99
Granted	98,664 \$	68.46
Vested	(139,671) \$	43.32
Forfeited	(1,954) \$	74.57
Unvested at September 30, 2015	124,330 \$	61.74

The aggregate fair value of restricted stock units that vested during the nine months ended September 30, 2015 and 2014 was \$9.8 million and \$7.2 million, respectively. As of September 30, 2015, the Company's unrecognized compensation cost related to unvested restricted stock awards and units was \$5.0 million. Such cost is expected to be recognized over a weighted-average period of 1.24 years.

#### Performance Based Restricted Stock Units

To provide long-term incentives for the executive officers to deliver competitive returns to the Company's stockholders, the Company has granted performance based restricted stock units to eligible employees. The ultimate number of shares awarded from these conditional restricted stock units is based upon measurement of total shareholder return of the Company's common stock ("TSR") as compared to a designated peer group during a three-year performance period. In February 2014, eligible employees received initial performance restricted stock unit awards totaling 79,150 units from which a minimum of 0% and a maximum of 200% units could be awarded. The awards have a performance period of January 1, 2013 to December 31, 2015 and cliff vest at December 31, 2015. In February 2015, eligible employees received additional performance restricted stock unit awards totaling 90,249 units from which a minimum of 0% and a maximum of 200% units could be awarded. The awards have a performance period of January 1, 2014 to December 31, 2016 and cliff vest at December 31, 2016.

The fair value of each performance restricted stock unit is estimated at the date of grant using a Monte Carlo simulation, which results in an expected percentage of units to be earned during the performance period.

The following table presents a summary of the grant-date fair values of performance restricted stock units granted and the related assumptions for the February 2015 and February 2014 awards.

	7	2015	2014
Grant-date fair value	\$	137.14 \$	125.63
Risk-free rate		0.49%	0.30%
Company volatility		43.36%	39.60%

The following table presents the Company's performance restricted stock units activity under the 2012 Plan for the nine months ended September 30, 2015.

	Performance Weighted		e
	Restricted Stock	<b>Grant-Date</b>	
	Units	Fair Value	
Unvested at December 31, 2014	79,150	\$ 125	5.63
Granted	90,249	\$ 137	7.14
Unvested at September 30, 2015 <sup>(1)</sup>	169,399	<b>\$</b> 131	1.76

(1) A maximum of 338,798 units could be awarded based upon the Company's final TSR ranking.

As of September 30, 2015, the Company's unrecognized compensation cost related to unvested performance based restricted stock awards and units was \$9.5 million. Such cost is expected to be recognized over a weighted-average period of 1.1 years.

#### **Partnership Unit Options**

In accordance with the Viper Energy Partners LP Long Term Incentive Plan ("Viper LTIP"), the exercise price of unit options granted may not be less than the market value of the common units at the date of grant. The units issued under the Viper LTIP will consist of new common units of the Partnership. On June 17, 2014, the Board of Directors of the General Partner granted 2,500,000 unit options to the executive officers of the General Partner. The unit options vest approximately 33% ratably on each of the first three anniversaries of the date of grant or earlier upon a change of control (as defined in the Viper LTIP). Vested unit options will be automatically exercised upon the earlier of a change of control or the third anniversary of the grant date unless extended in accordance with the terms of the Viper LTIP (the "Exercise Date"). In the event the fair market value per unit as of the Exercise Date is less than the exercise price per option unit, the vested options will automatically terminate and become null and void on the Exercise Date.

The fair value of the unit options on the date of grant is expensed over the applicable vesting period. The Partnership estimates the fair values of unit options granted using a Black-Scholes option valuation model, which requires the Partnership to make several assumptions. At the time of grant the Partnership did not have a history of market prices, thus the expected volatility was determined using the historical volatility for a peer group of companies. The expected term of options granted was determined based on the contractual term of the awards. The risk-free interest rate is based on the U.S. treasury yield curve rate for the expected term of the unit option at the date of grant. The expected dividend yield was based upon projected performance of the Partnership.

	201	4
Grant-date fair value	\$	4.24
Expected volatility		36.0%
Expected dividend yield		5.9%
Expected term (in years)		3.0
Risk-free rate		0.99%

The following table presents the unit option activity under the Viper LTIP for the nine months ended September 30, 2015.

	Weighted Average				
	Unit		Exercise	Remaining	Intrinsic
	Options		Price	Term	Value
				(in years)	(in thousands)
Outstanding at December 31, 2014	2,500,000	\$	26.00		
Granted		\$	_		
Outstanding at September 30, 2015	2,500,000	\$	_	1.75 \$	_
Vested and Expected to Vest at September 30, 2015	2,500,000	\$	_	1.75 \$	_
Exercisable at September 30, 2015	_	\$	_	0 \$	_

As of September 30, 2015, the unrecognized compensation cost related to unvested unit options was \$6.1 million. Such cost is expected to be recognized over a weighted-average period of 1.8 years.

#### **Phantom Units**

Under the Viper LTIP, the Board of Directors of the General Partner is authorized to issue phantom units to eligible employees. The Partnership estimates the fair value of phantom units as the closing price of the Partnership's common units on the grant date of the award, which is expensed over the applicable vesting period. Upon vesting, the phantom units entitle the recipient to one common unit of the Partnership for each phantom unit.

The following table presents the phantom unit activity under the Viper LTIP for the nine months ended September 30, 2015.

		Weighted Average
	Phantom	<b>Grant-Date</b>
	Units	Fair Value
Unvested at December 31, 2014	17,776 \$	19.51
Granted	24,690 \$	15.48
Vested	(17,118) \$	17.57
Unvested at September 30, 2015	25,348 \$	16.89

The aggregate fair value of phantom units that vested during the nine months ended September 30, 2015 was \$0.3 million. As of September 30, 2015, the unrecognized compensation cost related to unvested phantom units was \$0.4 million. Such cost is expected to be recognized over a weighted-average period of 1.4 years.

#### 11. RELATED PARTY TRANSACTIONS

Immediately upon the completion of the Company's initial public offering on October 17, 2012, Wexford beneficially owned approximately 47% of the Company's outstanding common stock. As of September 30, 2015, Wexford beneficially owned less than 1% of the Company's outstanding common stock. A partner at Wexford serves as Chairman of the Board of Directors of each of the Company and the General Partner. Another partner at Wexford serves a member of the Board of Directors of the General Partner.

#### Administrative Services

An entity then under common management with the Company provided technical, administrative and payroll services to the Company under a shared services agreement that began March 1, 2008. The initial term of this shared service agreement was two years. Since the expiration of such two-year period on March 1, 2010, the agreement, by its terms, continued on a month-to-month basis. Effective August 31, 2014, this agreement was mutually terminated.

Effective January 1, 2012, the Company entered into an additional shared services agreement with this entity. Under this agreement, the Company provided this entity and, at its request, certain affiliates, with consulting, technical and administrative services. The initial term of the additional shared services agreement was two years. Thereafter, the agreement continued on a month-to-month basis subject to the right of either party to terminate the agreement upon 30 days' prior written notice. Effective August 31, 2014, this agreement was mutually terminated. Costs that are attributable to and billed to other affiliates are reported as other income-related party.

#### **Drilling Services**

Bison Drilling and Field Services LLC ("Bison") has performed drilling and field services for the Company under master drilling and field service agreements. Under the Company's most recent master drilling agreement with Bison, effective as of January 1, 2013, Bison committed to accept orders from the Company for the use of at least two of its rigs. At September 30, 2015, the Company was not utilizing any Bison rigs. This master drilling agreement is terminable by either party on 30 days' prior written notice, although neither party will be relieved of its respective obligations arising from a drilling contract being performed prior to the termination of the master drilling agreement. For the three and nine months ended September 30, 2014, the Company incurred total costs for services performed by Bison of \$0.9 million and \$3.4 million, respectively. Bison is an affiliate of Wexford.

Effective September 9, 2013, the Company entered into a master service agreement with Panther Drilling Systems LLC ("Panther Drilling"), under which Panther Drilling provides directional drilling and other services. This master service agreement is terminable by either party on 30 days' prior written notice, although neither party will be relieved of its respective obligations arising from work performed prior to the termination of the master service agreement. In the third quarter 2013, the Company began using Panther Drilling's directional drilling services. For the three and nine months ended September 30, 2015, Panther Drilling did not perform any services for the Company. For the nine months ended September 30, 2014, the Company incurred \$0.3 million for services performed by Panther

Drilling. Panther Drilling did not perform any services for the Company for the three months ended September 30, 2014. Panther Drilling is an affiliate of Wexford.

#### Coronado Midstream

The Company is party to a gas purchase agreement, dated May 1, 2009, as amended, with Coronado Midstream LLC, formerly known as MidMar Gas LLC, an entity that owns a gas gathering system and processing plant in the Permian Basin. Under this agreement, Coronado Midstream LLC is obligated to purchase from the Company, and the Company is obligated to sell to Coronado Midstream LLC, all of the gas conforming to certain quality specifications produced from certain of the Company's Permian Basin acreage. Following the expiration of the initial ten year term, the agreement will continue on a year-to-year basis until terminated by either party on 30 days' written notice. Under the gas purchase agreement, Coronado Midstream LLC is obligated to pay the Company 87% of the net revenue received by Coronado Midstream LLC for all components of the Company's dedicated gas, including the liquid hydrocarbons, and the sale of residue gas, in each case extracted. recovered or otherwise processed at Coronado Midstream LLC's gas processing plant, and 94.56% of the net revenue received by Coronado Midstream LLC from the sale of such gas components and residue gas, extracted, recovered or otherwise processed at Chevron's Headlee plant. An entity controlled by Wexford had owned an approximately 28% equity interest in Coronado Midstream LLC until Coronado Midstream LLC was sold in March 2015. Coronado Midstream LLC is no longer a related party and any revenues, production and ad valorem taxes and gathering and transportation expense after March 2015 are not classified as those attributable to a related party. The Company recognized related party revenues from Coronado Midstream LLC of \$5.2 million for the three months ended March 31, 2015. The Company recognized revenues from Coronado Midstream LLC of \$6.8 million and \$17.2 million for the three and nine months ended September 30, 2014, respectively. The Company recognized production and ad valorem taxes and gathering and transportation expenses from Coronado Midstream LLC of \$1.1 million for the three months ended March 31, 2015. The Company recognized production and ad valorem taxes and gathering and transportation expenses from Coronado Midstream LLC of \$1.1 million and \$2.8 million for the three and nine months ended September 30, 2014, respectively. As of December 31, 2014, Coronado Midstream LLC owed the Company \$4.0 million for the Company's portion of the net proceeds from the sale of gas, gas products and residue gas.

#### Midland Corporate Lease

Effective May 15, 2011, the Company occupied corporate office space in Midland, Texas under a lease with a five-year term. The office space is owned by an entity controlled by an affiliate of Wexford. The Company paid \$0.3 million and \$0.7 million for the three and nine months ended September 30, 2015, respectively, under this lease. The Company paid \$0.1 million and \$0.3 million for the three and nine months ended September 30, 2014, respectively, under this lease.

The following table contains information regarding recent amendments to the Midland corporate lease:

Date of Amendment	Reason for Amendment	Current Monthly Base Rent	New Monthly Base Rent or Rent for Additional Space	Approx. Annual Increase of Monthly Base Rent
Second quarter 2014	Lease additional space	\$25,000	\$27,000	N/A
Fourth quarter 2014 <sup>(1)</sup>	Lease additional space	\$27,000	\$53,000	4%
November 2014 <sup>(2)(3)</sup>	Extend the term	N/A	N/A	N/A
April 2015	Lease additional space	N/A	\$23,000	N/A
June 2015	Lease additional space	N/A	\$22,000	2%

- (1) The monthly rent will continue to increase approximately 4% annually on June 1 of each year during the remainder of the lease term.
- (2) The lease was amended to extend the term of the lease for an additional 10-year period.
- (3) Upon commencement of the extension in June 2016, the monthly base rent will increase to \$94,000, with an increase of approximately 2% annually.

## Field Office Lease

The Company leased field office space in Midland, Texas from an unrelated third party from March 1, 2011 to March 1, 2014. Effective March 1, 2014, the building was purchased by an entity controlled by an affiliate of Wexford. The term of the lease expires on February 28, 2018. The Company paid rent of less than \$0.1 million and \$0.1 million to the related party for the three and nine months ended September 30, 2015, respectively. The Company paid rent of less than \$0.1 million to the related party for both the three and nine months ended September 30, 2014. The monthly base rent is \$11,000 which will increase 3% annually on March 1 of each year during the remainder of the lease term. During the third quarter of 2014, the Company entered into a sublease with Bison, in which Bison agreed to lease the field office space for the same term as the initial lease and agreed to pay the monthly rent of \$11,000 which will increase 3% annually on March 1 of each year during the remainder of the lease term.

#### Oklahoma City Lease

Effective January 1, 2012, the Company occupied corporate office space in Oklahoma City, Oklahoma under a lease with a 67 month term. The office space is owned by an entity controlled by an affiliate of Wexford. The Company paid \$0.1 million and \$0.2 million for the three and nine months ended September 30, 2014, respectively, under this lease. Effective April 1, 2013, the Company amended this lease to increase the size of the leased premises, at which time the monthly base rent increased to \$19,000 for the remainder of the lease term. The Company was also responsible for paying a portion of specified costs, fees and expenses associated with the operation of the premises. Effective September 23, 2014, this lease agreement was mutually terminated.

#### Advisory Services Agreement - The Company

The Company entered into an advisory services agreement (the "Advisory Services Agreement") with Wexford, dated as of October 11, 2012, under which Wexford provides the Company with general financial and strategic advisory services related to the business in return for an annual fee of \$0.5 million, plus reasonable out-of-pocket expenses. The Advisory Services Agreement had an initial term of two years commencing on October 18, 2012, and continues for additional one-year periods unless terminated in writing by either party at least ten days prior to the expiration of the then current term. It may be terminated at any time by either party upon 30 days prior written notice. In the event the Company terminates such agreement, it is obligated to pay all amounts due through the remaining term. In addition, the Company agreed to pay Wexford to-be-negotiated market-based fees approved by the Company's independent directors for such services as may be provided by Wexford at the Company's request in connection with acquisitions and divestitures, financings or other transactions in which the Company may be involved. The services provided by Wexford under the Advisory Services Agreement do not extend to the Company's day-to-day business or operations. The Company has agreed to indemnify Wexford and its affiliates from any and all losses arising out of or in connection with the Advisory Services Agreement except for losses resulting from Wexford's or its affiliates' gross negligence or willful misconduct. The Company incurred total costs of \$0.1 million and \$0.4 million for the three and nine months ended September 30, 2015, respectively, under the Advisory Services Agreement. The Company incurred total costs of \$0.1 million and \$0.4 million for the three and nine months ended September 30, 2014, respectively, under the Advisory Services Agreement.

#### Advisory Services Agreement- The Partnership

In connection with the closing of the Viper Offering, the Partnership and the General Partner entered into an advisory services agreement (the "Viper Advisory Services Agreement") with Wexford, dated as of June 23, 2014, under which Wexford provides the Partnership and the General Partner with general financial and strategic advisory services related to the business in return for an annual fee of \$0.5 million, plus reasonable out-of-pocket expenses. The Viper Advisory Services Agreement has an initial term of two years commencing on June 23, 2014, and will continue for additional one-year periods unless terminated in writing by either party at least ten days prior to the expiration of the then current term. It may be terminated at any time by either party upon 30 days prior written notice. In the event the Partnership or the General Partner terminates such agreement, the Partnership is obligated to pay all amounts due through the remaining term. In addition, the Partnership and the General Partner have agreed to pay Wexford to-be-negotiated market-based fees approved by the conflict committee of the board of directors of the General Partner for such services as may be provided by Wexford at the Partnership's or the General Partner's request in connection with acquisitions and divestitures, financings or other transactions in which they may be involved. The services provided by Wexford under the Viper Advisory Services Agreement do not extend to the Partnership or General Partners day-

to-day business or operations. The Partnership and General Partner have agreed to indemnify Wexford and its affiliates from any and all losses arising out of or in connection with the Viper Advisory Services Agreement except for losses resulting from Wexford's or its affiliates' gross negligence or willful misconduct. For the three and nine months ended September 30, 2015, the Partnership incurred costs of \$0.2 million and \$0.5 million, respectively, under the Viper Advisory Services Agreement. For both the three and nine months ended September 30, 2014, the Partnership incurred costs of \$0.1 million under the Viper Advisory Services Agreement.

#### 12. DERIVATIVES

**Production Period** 

January - February 2016

All derivative financial instruments are recorded at fair value. The Company has not designated its derivative instruments as hedges for accounting purposes and, as a result, marks its derivative instruments to fair value and recognizes the cash and non-cash changes in fair value in the combined consolidated statements of operations under the caption "Gain (loss) on derivative instruments, net."

The Company has used price swap contracts to reduce price volatility associated with certain of its oil sales. With respect to the Company's fixed price swap contracts, the counterparty is required to make a payment to the Company if the settlement price for any settlement period is less than the swap price, and the Company is required to make a payment to the counterparty if the settlement price for any settlement period is greater than the swap price. The Company's derivative contracts are based upon reported settlement prices on commodity exchanges, with crude oil derivative settlements based on Argus Louisiana light sweet pricing, New York Mercantile Exchange West Texas Intermediate pricing or Inter—Continental Exchange pricing for Brent crude oil.

By using derivative instruments to hedge exposure to changes in commodity prices, the Company exposes itself to credit risk and market risk. Credit risk is the failure of the counterparty to perform under the terms of the derivative contract. When the fair value of a derivative contract is positive, the counterparty owes the Company, which creates credit risk. The Company's counterparties are participants in the secured second amended and restated credit agreement, which is secured by substantially all of the assets of the guarantor subsidiaries; therefore, the Company is not required to post any collateral. The Company does not require collateral from its counterparties. The Company has entered into derivative instruments only with counterparties that are also lenders in our credit facility and have been deemed an acceptable credit risk.

As of September 30, 2015, the Company had open crude oil derivative positions with respect to future production as set forth in the table below. When aggregating multiple contracts, the weighted average contract price is disclosed.

Volume (Bbls)

91,000

**Fixed Swap Price** 

88.72

October - December 2015	276,000	90.99
Crude Oil—NYMEX West Texas Intermediate Fixed Price Swap		
Production Period	Volume (Bbls)	<b>Fixed Swap Price</b>
October - December 2015	460,000	84.10
Crude Oil—Inter-Continental Exchange Brent Fixed Price Swap		
Production Period	Volume (Bbls)	Fixed Swap Price
October - December 2015	184,000	88.78

## Balance sheet offsetting of derivative assets and liabilities

Crude Oil—Argus Louisiana Light Sweet Fixed Price Swap

The fair value of swaps is generally determined using established index prices and other sources which are based upon, among other things, futures prices and time to maturity. These fair values are recorded by netting asset

and liability positions that are with the same counterparty and are subject to contractual terms which provide for net settlement.

The following tables present the gross amounts of recognized derivative assets and liabilities, the amounts offset under master netting arrangements with counterparties and the resulting net amounts presented in the Company's consolidated balance sheets as of September 30, 2015 and December 31, 2014.

	Sept	tember 30, 2015	December 31, 2014			
	(in thousands)					
Gross amounts of recognized assets	\$	40,009 \$	117,541			
Gross amounts offset in the Consolidated Balance Sheet		_	_			
Net amounts of assets presented in the Consolidated Balance Sheet	\$	40,009 \$	117,541			

The net amounts are classified as current or noncurrent based on their anticipated settlement dates. The net fair value of the Company's derivative assets and liabilities and their locations on the consolidated balance sheet are as follows:

	September 30,		December 31,			
	2015		2014			
	(in thousands)					
Current Assets: Derivative instruments	\$	40,009	\$ 115,607			
Noncurrent Assets: Derivative instruments		_	1,934			
Total Assets	\$	40,009	\$ 117,541			

None of the Company's derivatives have been designated as hedges. As such, all changes in fair value are immediately recognized in earnings. The following table summarizes the gains and losses on derivative instruments included in the combined consolidated statements of operations:

	,	Three Months Ended Se	ptember 30,	Nine Months Ended September 30,			
		2015	2014		2015	2014	
		s)					
Change in fair value of open non-hedge derivative instruments	\$	(7,901) \$	16,440	\$	(77,532) \$	5,630	
Gain (loss) on settlement of non-hedge derivative instruments		35,504	(1,531)		104,366	(6,207)	
Gain (loss) on derivative instruments	\$	27,603 \$	14,909	\$	26,834 \$	(577)	

#### 13. FAIR VALUE MEASUREMENTS

Fair value is defined as the price that would be received to sell an asset or paid to transfer a liability in an orderly transaction between market participants at the measurement date. Valuation techniques used to measure fair value must maximize the use of observable inputs and minimize the use of unobservable inputs.

The fair value hierarchy is based on three levels of inputs, of which the first two are considered observable and the last unobservable, that may be used to measure fair value. The Company's assessment of the significance of a particular input to the fair value measurements requires judgment and may affect the valuation of the assets and liabilities being measured and their placement within the fair value hierarchy. The Company uses appropriate valuation techniques based on available inputs to measure the fair values of its assets and liabilities.

Level 1 - Observable inputs that reflect unadjusted quoted prices for identical assets or liabilities in active markets as of the reporting date.

Level 2 - Observable market-based inputs or unobservable inputs that are corroborated by market data. These are inputs other than quoted prices in active markets included in Level 1, which are either directly or indirectly observable as of the reporting date.

Level 3 - Unobservable inputs that are not corroborated by market data and may be used with internally developed methodologies that result in management's best estimate of fair value.

Financial assets and liabilities are classified based on the lowest level of input that is significant to the fair value measurement.

#### Assets and Liabilities Measured at Fair Value on a Recurring Basis

Certain assets and liabilities are reported at fair value on a recurring basis, including the Company's derivative instruments. The fair values of the Company's fixed price crude oil swaps are measured internally using established commodity futures price strips for the underlying commodity provided by a reputable third party, the contracted notional volumes, and time to maturity. These valuations are Level 2 inputs.

The following table provides fair value measurement information for financial assets and liabilities measured at fair value on a recurring basis as of September 30, 2015 and December 31, 2014.

	September 30, 2015	December 31, 2014			
	 (in thousands)				
Fixed price swaps:					
Quoted prices in active markets level 1	\$ _	\$ —			
Significant other observable inputs level 2	40,009	117,541			
Significant unobservable inputs level 3	_	_			
Total	\$ 40,009	\$ 117,541			

## Assets and Liabilities Measured at Fair Value on a Nonrecurring Basis

The following table provides the fair value of financial instruments that are not recorded at fair value in the consolidated balance sheets.

		September 30	, 2015	December 31, 2014					
	·	Carrying		Carrying					
		Amount	Fair Value	Amount	Fair Value				
		(in thousands)							
Debt:									
Revolving credit facility	\$	10,000 \$	10,000 \$	223,500 \$	223,500				
7.625% Senior Notes due 2021		450,000	474,750	450,000	440,438				
Partnership revolving credit facility		29,000	29,000	_	_				

The fair value of the revolving credit facility approximates its carrying value based on borrowing rates available to the Company for bank loans with similar terms and maturities and is classified as Level 2 in the fair value hierarchy. The fair value of the Senior Notes was determined using the September 30, 2015 quoted market price, a Level 1 classification in the fair value hierarchy. The fair value of the Partnership's revolving credit facility approximates its carrying value based on borrowing rates available to us for bank loans with similar terms and maturities and is classified as Level 2 in the fair value hierarchy.

#### 14. COMMITMENTS AND CONTINGENCIES

#### Lease Commitments

The following is a schedule of minimum future lease payments with commitments that have initial or remaining noncancelable lease terms in excess of one year as of September 30, 2015:

Year Ending December 31,	Drilling Rig	Office Commitments	e and Equipment Leases
	0 0	(in thousands)	
2016	\$	27,317 \$	1,743
2017		19,892	2,012
2018		13,031	1,932
2019		<del>-</del>	1,797
2020		_	1,618
Thereafter		_	9,337
Total	\$	60,240 \$	18,439

The Company could be subject to various possible loss contingencies which arise primarily from interpretation of federal and state laws and regulations affecting the natural gas and crude oil industry. Such contingencies include differing interpretations as to the prices at which natural gas and crude oil sales may be made, the prices at which royalty owners may be paid for production from their leases, environmental issues and other matters. Management believes it has complied with the various laws and regulations, administrative rulings and interpretations.

#### Litigation

The Company is one of the defendants in a lawsuit that arose after a contractor's ditching machine cut a third party's refined gasoline pipeline. This matter possibly could result in an adverse outcome. The estimated possible damages are in the range of \$2.0 million to \$4.0 million plus attorneys' fees. The Company believes any loss would be covered by its insurance and would not have a material adverse effect on the Company's financial condition. The Company's financial statements do not include a loss contingency reserve for this matter.

#### 15. GUARANTOR FINANCIAL STATEMENTS

Diamondback E&P LLC, Diamondback O&G LLC and White Fang Energy LLC (the "Guarantor Subsidiaries") are guarantors under the Indenture relating to the Senior Notes. On June 23, 2014, in connection with the Viper Offering, the Company designated the Partnership, the General Partner and Viper Energy Partners LLC (the "Non-Guarantor Subsidiaries") as unrestricted subsidiaries under the Indenture and, upon such designation, Viper Energy Partners LLC, which was a guarantor under the Indenture prior to such designation, was released as a guarantor under the Indenture. Viper Energy Partners LLC is a limited liability company formed on September 18, 2013 to own and acquire mineral and other oil and natural gas interests in properties in the Permian Basin in West Texas. The following presents condensed combined consolidated financial information for the Company (which for purposes of this Note 16 is referred to as the "Parent"), the Guarantor Subsidiaries and the Non–Guarantor Subsidiaries on a consolidated basis. Elimination entries presented are necessary to combine the entities. The information is presented in accordance with the requirements of Rule 3-10 under the SEC's Regulation S-X. The financial information may not necessarily be indicative of results of operations, cash flows or financial position had the Guarantor Subsidiaries operated as independent entities. The Company has not presented separate financial and narrative information for each of the Guarantor Subsidiaries because it believes such financial and narrative information would not provide any additional information that would be material in evaluating the sufficiency of the Guarantor Subsidiaries.

#### Condensed Consolidated Balance Sheet September 30, 2015 (In thousands)

٠.		

		Guarantor	Guarantor		
	 Parent	 Subsidiaries	 Subsidiaries	 Eliminations	 Consolidated
Assets					
Current assets:					
Cash and cash equivalents	\$ 227	\$ 38,649	\$ 4,951	\$ _	\$ 43,827
Restricted cash	_	_	500	_	500
Accounts receivable	9	72,635	10,596	2	83,242
Intercompany receivable	2,248,015	2,980,548	_	(5,228,563)	_
Inventories	_	2,602	_	_	2,602
Other current assets	 497	 42,318	 453	 	 43,268
Total current assets	 2,248,748	 3,136,752	 16,500	 (5,228,561)	 173,439
Property and equipment:					
Oil and natural gas properties, at cost, based on the full cost method of accounting	_	3,306,760	543,304	_	3,850,064
Pipeline and gas gathering assets	_	7,176	_	_	7,176
Other property and equipment	_	48,913	_	_	48,913
Accumulated depletion, depreciation, amortization and impairment	_	(1,089,767)	(59,386)	1,217	(1,147,936)
Net property and equipment	_	 2,273,082	483,918	1,217	2,758,217
Investment in subsidiaries	274,184	_	_	(274,184)	_
Other assets	13,773	 10,259	35,866		59,898
Total assets	\$ 2,536,705	\$ 5,420,093	\$ 536,284	\$ (5,501,528)	\$ 2,991,554
Liabilities and Stockholders' Equity					
Current liabilities:					
Accounts payable-trade	\$ _	\$ 32,010	\$ _	\$ _	\$ 32,010
Intercompany payable	2	5,228,559	_	(5,228,561)	_
Other current liabilities	30,292	135,766	2,104	_	168,162
Total current liabilities	30,294	5,396,335	2,104	(5,228,561)	200,172
Long-term debt	450,000	 10,000	29,000	_	489,000
Asset retirement obligations	_	12,662	_	_	12,662
Total liabilities	480,294	 5,418,997	31,104	(5,228,561)	701,834
Commitments and contingencies		_	_	_	_
Stockholders' equity:	2,056,411	1,096	505,180	(506,276)	2,056,411
Noncontrolling interest		_	_	233,309	233,309
Total equity	2,056,411	1,096	505,180	(272,967)	2,289,720
Total liabilities and equity	\$ 2,536,705	\$ 5,420,093	\$ 536,284	\$ (5,501,528)	\$ 2,991,554

#### Condensed Consolidated Balance Sheet December 31, 2014 (In thousands)

Non-

		Guarantor	Guarantor		
	 Parent	Subsidiaries	Subsidiaries	Eliminations	 Consolidated
Assets					
Current assets:					
Cash and cash equivalents	\$ 6	\$ 15,067	\$ 15,110	\$ _	\$ 30,183
Restricted cash	_	_	500	_	500
Accounts receivable	_	85,752	8,239	2	93,993
Accounts receivable - related party	_	4,001	_	_	4,001
Intercompany receivable	1,658,215	2,167,434	_	(3,825,649)	_
Inventories	_	2,827	_	_	2,827
Other current assets	 562	 119,392	253		120,207
Total current assets	 1,658,783	 2,394,473	 24,102	 (3,825,647)	 251,711
Property and equipment Oil and natural gas properties, at cost, based on the full cost method of accounting	_	2,607,513	511,084	_	3,118,597
Pipeline and gas gathering assets	_	7,174	_	_	7,174
Other property and equipment	_	48,180	_	_	48,180
Accumulated depletion, depreciation, amortization and impairment	 	 (351,200)	 (32,799)	 1,855	 (382,144)
	 	2,311,667	478,285	1,855	 2,791,807
Investment in subsidiaries	839,217	_	_	(839,217)	_
Other assets	 9,155	 7,793	 35,015	 	 51,963
Total assets	\$ 2,507,155	\$ 4,713,933	\$ 537,402	\$ (4,663,009)	\$ 3,095,481
Liabilities and Stockholders' Equity					
Current liabilities:					
Accounts payable-trade	\$ _	\$ 26,224	\$ 6	\$ _	\$ 26,230
Intercompany payable	95,362	3,730,287	_	(3,825,649)	_
Other current liabilities	 49,190	 189,264	 2,045	 	 240,499
Total current liabilities	 144,552	3,945,775	2,051	(3,825,649)	266,729
Long-term debt	450,000	223,500	_	_	673,500
Asset retirement obligations	_	8,447	_	_	8,447
Deferred income taxes	 161,592				161,592
Total liabilities	 756,144	 4,177,722	2,051	(3,825,649)	 1,110,268
Commitments and contingencies					
Stockholders' equity:	1,751,011	536,211	535,351	(1,071,562)	1,751,011
Noncontrolling interest	 	 	 	 234,202	 234,202
Total equity	 1,751,011	536,211	535,351	(837,360)	1,985,213
Total liabilities and equity	\$ 2,507,155	\$ 4,713,933	\$ 537,402	\$ (4,663,009)	\$ 3,095,481

## Condensed Consolidated Statement of Operations Three Months Ended September 30, 2015 (In thousands)

1				
	N	n	m	١-

		Guarantor	Guarantor		
	Parent	Subsidiaries	Subsidiaries	Eliminations	Consolidated
Revenues:					
Oil sales	\$ —	\$ 84,002	\$ —	\$ 17,305	\$ 101,307
Natural gas sales	_	4,905	_	768	5,673
Natural gas liquid sales	_	4,262	_	704	4,966
Royalty income			18,777	(18,777)	
Total revenues		93,169	18,777		111,946
Costs and expenses:					
Lease operating expenses	_	22,189	_	_	22,189
Production and ad valorem taxes	_	7,280	1,686	_	8,966
Gathering and transportation	_	1,521	167	_	1,688
Depreciation, depletion and amortization	_	43,655	8,737	(17)	52,375
Impairment expense	_	273,737	_	_	273,737
General and administrative expenses	4,020	1,864	1,642	_	7,526
Asset retirement obligation accretion expense		238			238
Total costs and expenses	4,020	350,484	12,232	(17)	366,719
Income (loss) from operations	(4,020)	(257,315)	6,545	17	(254,773)
Other income (expense)					
Interest expense	(8,914)	(1,361)	(358)	_	(10,633)
Other income	_	92	168	_	260
Other income - related party	_	40	_	_	40
Gain on derivative instruments, net		27,603			27,603
Total other income (expense), net	(8,914)	26,374	(190)		17,270
Income (loss) before income taxes	(12,934)	(230,941)	6,355	17	(237,503)
Benefit from income taxes	(81,461)				(81,461)
Net income (loss)	68,527	(230,941)	6,355	17	(156,042)
Less: Net income attributable to noncontrolling interest				739	739
Net income (loss) attributable to Diamondback Energy, Inc.	\$ 68,527	\$ (230,941)	\$ 6,355	\$ (722)	\$ (156,781)

## Condensed Consolidated Statement of Operations Three Months Ended September 30, 2014 (In thousands)

1				
	N	n	m	-

		Guarantor	Guarantor		
	Parent	Subsidiaries	Subsidiaries	Eliminations	Consolidated
Revenues:					
Oil sales	\$ —	\$ 105,202	\$ —	\$ 21,204	\$ 126,406
Natural gas sales	_	3,824	_	888	4,712
Natural gas liquid sales	_	6,880	_	1,129	8,009
Royalty income			22,767	(22,767)	_
Total revenues		115,906	22,767	454	139,127
Costs and expenses:					
Lease operating expenses	_	13,805	_	_	13,805
Production and ad valorem taxes	_	7,475	1,460	19	8,954
Gathering and transportation	_	866	_	(6)	860
Depreciation, depletion and amortization	_	38,028	9,025	(1,683)	45,370
General and administrative expenses	4,063	1,039	2,143	(750)	6,495
Asset retirement obligation accretion expense		127			127
Total costs and expenses	4,063	61,340	12,628	(2,420)	75,611
Income (loss) from operations	(4,063)	54,566	10,139	2,874	63,516
Other income (expense)					
Interest expense	(8,821)	(708)	(317)	_	(9,846)
Other income	6	_	11	_	17
Other income - intercompany	_	781	_	(750)	31
Other expense	_	(8)	_	_	(8)
Other expense - intercompany	_	_	(750)	750	_
Gain on derivative instruments, net		14,909			14,909
Total other income (expense), net	(8,815)	14,974	(1,056)		5,103
Income (loss) before income taxes	(12,878)	69,540	9,083	2,874	68,619
Provision for income taxes	23,978				23,978
Net income (loss)	(36,856)	69,540	9,083	2,874	44,641
Less: Net income attributable to noncontrolling interest				902	902
Net income (loss) attributable to Diamondback Energy, Inc.	\$ (36,856)	\$ 69,540	\$ 9,083	\$ 1,972	\$ 43,739

## Condensed Consolidated Statement of Operations Nine Months Ended September 30, 2015 (In thousands)

1				
	N	n	m	-

		Guarantor	Guarantor		
	Parent	Subsidiaries	Subsidiaries	Eliminations	Consolidated
Revenues:					
Oil sales	\$ —	\$ 250,704	s —	\$ 51,146	\$ 301,850
Natural gas sales	_	12,580	_	1,851	14,431
Natural gas liquid sales	_	14,185	_	1,944	16,129
Royalty income			54,941	(54,941)	
Total revenues		277,469	54,941		332,410
Costs and expenses:					
Lease operating expenses	_	65,117	_	_	65,117
Production and ad valorem taxes	_	20,605	4,431	_	25,036
Gathering and transportation	_	4,176	167	_	4,343
Depreciation, depletion and amortization	_	141,923	26,587	638	169,148
Impairment expense	_	597,188	_	_	597,188
General and administrative expenses	12,773	6,172	4,501	_	23,446
Asset retirement obligation accretion expense		588			588
Total costs and expenses	12,773	835,769	35,686	638	884,866
Income (loss) from operations	(12,773)	(558,300)	19,255	(638)	(552,456)
Other income (expense)					
Interest expense	(26,735)	(3,936)	(733)	_	(31,404)
Other income	1	169	960	_	1,130
Other income - related party	_	118	_	_	118
Gain on derivative instruments, net		26,834			26,834
Total other income (expense), net	(26,734)	23,185	227		(3,322)
Income (loss) before income taxes	(39,507)	(535,115)	19,482	(638)	(555,778)
Benefit from income taxes	(194,823)				(194,823)
Net income (loss)	155,316	(535,115)	19,482	(638)	(360,955)
Less: Net income attributable to noncontrolling interest				2,264	2,264
Net income (loss) attributable to Diamondback Energy, Inc.	\$ 155,316	\$ (535,115)	\$ 19,482	\$ (2,902)	\$ (363,219)

# Diamondback Energy, Inc. and Subsidiaries Notes to Consolidated Financial Statements-(Continued) (Unaudited)

# Condensed Consolidated Statement of Operations Nine Months Ended September 30, 2014 (In thousands)

-				
- 10	Je	١,	n.	

			Guarantor	Guarantor		
	Parent		Subsidiaries	Subsidiaries	Eliminations	 Consolidated
Revenues:						
Oil sales	\$ —	\$	280,024	\$ —	\$ 51,422	\$ 331,446
Natural gas sales	_		10,394	_	1,982	12,376
Natural gas liquid sales	_		17,394	_	2,919	20,313
Royalty income			_	55,869	(55,869)	_
Total revenues			307,812	55,869	454	364,135
Costs and expenses:						
Lease operating expenses	_		32,216	_	_	32,216
Production and ad valorem taxes	_		19,540	3,791	19	23,350
Gathering and transportation	_		2,151	_	(6)	2,145
Depreciation, depletion and amortization	_		98,445	19,602	(1,683)	116,364
General and administrative expenses	11,476		1,832	2,584	(906)	14,986
Asset retirement obligation accretion expense		_	303			303
Total costs and expenses	11,476		154,487	25,977	(2,576)	189,364
Income (loss) from operations	(11,476)		153,325	29,892	3,030	174,771
Other income (expense)						
Interest income - intercompany	10,755		_	_	(10,755)	_
Interest expense	(21,365)		(2,408)	(317)	_	(24,090)
Interest expense - intercompany	_		_	(10,755)	10,755	_
Other income	6		_	11	_	17
Other income - related party	_		997	_	(906)	91
Other expense	_		(1,416)	_	_	(1,416)
Other expense - intercompany	_		_	(906)	906	_
Loss on derivative instruments, net			(577)			(577)
Total other income (expense), net	(10,604)	<u> </u>	(3,404)	(11,967)		 (25,975)
Income (loss) before income taxes	(22,080)		149,921	17,925	3,030	148,796
Provision for income taxes	52,742		_	_	_	52,742
Net income (loss)	(74,822)		149,921	17,925	3,030	96,054
Less: Net income attributable to noncontrolling interest					973	 973
Net income (loss) attributable to Diamondback Energy, Inc.	\$ (74,822)	\$	149,921	\$ 17,925	\$ 2,057	\$ 95,081

# Diamondback Energy, Inc. and Subsidiaries Notes to Consolidated Financial Statements-(Continued) (Unaudited)

# Condensed Consolidated Statement of Cash Flows Nine Months Ended September 30, 2015 (In thousands)

			Non-		
		Guarantor	Guarantor		
	Parent	Subsidiaries	Subsidiaries	Eliminations	Consolidated
Net cash provided (used in) by operating activities	\$ (19,081)	\$ 312,712	\$ 45,973	\$ _	\$ 339,604
Cash flows from investing activities:					
Additions to oil and natural gas properties	_	(326,538)	71	_	(326,467)
Acquisition of leasehold interests	_	(425,507)	_	_	(425,507)
Acquisition of mineral interests	_	_	(32,291)	_	(32,291)
Purchase of other property and equipment	_	(992)	_	_	(992)
Proceeds from sale of property and equipment	_	97	_	_	97
Equity investments	_	(2,702)	_	_	(2,702)
Intercompany transfers	(147,214)	147,214	_	_	_
Other investing activities		(2)			(2)
Net cash provided by (used in) investing activities	(147,214)	(608,430)	(32,220)	_	(787,864)
Cash flows from financing activities:					
Proceeds from borrowing on credit facility	_	363,501	29,000	_	392,501
Repayment on credit facility	_	(577,001)	_	_	(577,001)
Proceeds from public offerings	650,688	_	_	_	650,688
Distribution from subsidiary	46,496	_	_	(46,496)	_
Distribution to non-controlling interest	_	_	(52,609)	46,496	(6,113)
Intercompany transfers	(532,800)	532,800	_	_	_
Other financing activities	2,132		(303)		1,829
Net cash provided by (used in) financing activities	166,516	319,300	 (23,912)	 _	461,904
Net increase (decrease) in cash and cash equivalents	221	23,582	(10,159)	_	13,644
Cash and cash equivalents at beginning of period	6	15,067	15,110	_	30,183
Cash and cash equivalents at end of period	\$ 227	\$ 38,649	\$ 4,951	\$ 	\$ 43,827

# Diamondback Energy, Inc. and Subsidiaries Notes to Consolidated Financial Statements-(Continued) (Unaudited)

## Condensed Consolidated Statement of Cash Flows Nine Months Ended September 30, 2014 (In thousands)

			Non-		
		Guarantor	Guarantor		
	Parent	Subsidiaries	Subsidiaries	Eliminations	Consolidated
Net cash provided by operating activities	\$ 1,915	\$ 220,447	\$ 29,633	\$	\$ 251,995
Cash flows from investing activities:					
Additions to oil and natural gas properties	_	(307,144)	(5,275)	_	(312,419)
Acquisition of leasehold interests	_	(840,482)	_	_	(840,482)
Acquisition of mineral interests	_	_	(57,688)	_	(57,688)
Purchase of other property and equipment	_	(43,215)	_	_	(43,215)
Cost method investment	_	_	(33,851)	_	(33,851)
Intercompany transfers	(631,100)	631,100	_	_	_
Other investing activities		(1,426)			(1,426)
Net cash used in investing activities	(631,100)	(561,167)	(96,814)	_	(1,289,081)
Cash flows from financing activities:					
Proceeds from borrowing on credit facility	_	347,900	78,000	_	425,900
Repayment on credit facility	_	(217,900)	(78,000)	_	(295,900)
Proceeds from public offerings	693,886	_	234,546	_	928,432
Distribution to parent	_	_	(148,760)	_	(148,760)
Distribution to subsidiary	148,760	_	_	_	148,760
Intercompany transfers	(217,900)	217,900	_	_	_
Other financing activities	10,431	(825)	(5,863)		3,743
Net cash provided by (used in) financing activities	635,177	347,075	79,923		1,062,175
Net increase (decrease) in cash and cash equivalents	5,992	6,355	12,742	_	25,089
Cash and cash equivalents at beginning of period	526	14,267	762	_	15,555
Cash and cash equivalents at end of period	\$ 6,518	\$ 20,622	\$ 13,504	\$ —	\$ 40,644

#### ITEM 2. MANAGEMENT'S DISCUSSION AND ANALYSIS OF FINANCIAL CONDITION AND RESULTS OF OPERATIONS

The following discussion and analysis should be read in conjunction with our unaudited consolidated financial statements and notes thereto presented in this report as well as our audited combined consolidated financial statements and notes thereto included in our Annual Report on Form 10-K for the year ended December 31, 2014. The following discussion contains "forward-looking statements" that reflect our future plans, estimates, beliefs, and expected performance. Actual results and the timing of events may differ materially from those contained in these forward-looking statements due to a number of factors. See "Part II. Item 1A. Risk Factors" and "Cautionary Statement Regarding Forward-Looking Statements."

#### Overview

We are an independent oil and natural gas company focused on the acquisition, development, exploration and exploitation of unconventional, onshore oil and natural gas reserves in the Permian Basin in West Texas. Our activities are primarily directed at the Clearfork, Spraberry, Wolfcamp, Cline, Strawn and Atoka formations which we refer to as the Wolfberry play. We intend to grow our reserves and production through development drilling, exploitation and exploration activities on our multiyear inventory of identified potential drilling locations and through acquisitions that meet our strategic and financial objectives, targeting oil-weighted reserves. Substantially all of our revenues are generated through the sale of oil, natural gas liquids and natural gas production. Our production was approximately 73% oil, 16% natural gas liquids and 11% natural gas for the three months ended September 30, 2015, and was approximately 75% oil, 14% natural gas for the nine months ended September 30, 2014. Our production was approximately 74% oil, 15% natural gas liquids and 11% natural gas for the nine months ended September 30, 2015, our net acreage position in the Permian Basin was approximately 85,229 net acres.

## 2015 Highlights

### Common stock transactions

In January 2015, we completed an underwritten public offering of 2,012,500 shares of common stock, which included 262,500 shares of common stock issued pursuant to an option to purchase additional shares granted to the underwriters. The stock was sold to the underwriters at \$59.34 per share and we received net proceeds of approximately \$119.4 million from the sale of these shares of common stock, net of offering expenses and underwriting discounts and commissions.

In May 2015, we completed an underwritten public offering of 4,600,000 shares of common stock, which included 600,000 shares of common stock issued pursuant to an option to purchase additional shares granted to the underwriters. The stock was sold to the underwriters at \$72.53 per share and we received net proceeds of approximately \$333.6 million from the sale of these shares of common stock, net of offering expenses and underwriting discounts and commissions.

In August 2015, we completed an underwritten public offering of 2,875,000 shares of common stock, which included 375,000 shares of common stock issued pursuant to an option to purchase additional shares granted to the underwriters. The stock was sold to the underwriters at \$68.74 per share and we received net proceeds of approximately \$197.6 million from the sale of these shares of common stock, net of offering expenses and underwriting discounts and commissions.

# Acquisitions

Since January 1, 2015, we have acquired from unrelated third party sellers an aggregate of approximately 16,034 gross (12,396 net) acres in the Midland Basin, primarily in northwest Howard County, in the Permian Basin, for an aggregate purchase price of approximately \$425.5 million, subject to certain adjustments. Approximately 83% of this acreage is held by production. We believe the acreage is prospective for horizontal drilling in the Lower Spraberry, Wolfcamp A and Wolfcamp B horizons, and have identified an aggregate of approximately 232 net potential horizontal drilling locations in these horizons based on 660 foot spacing between wells. We currently estimate that approximately 42% of the potential horizontal locations will have approximately 10,000 foot laterals, which can provide higher rates of return and capital efficiency than shorter laterals. The average lateral length for these potential horizontal locations

is estimated to be approximately 8,357 feet. We also believe that additional development potential may exist in the Middle Spraberry horizon. Salt water disposal infrastructure is already in place on the acreage in Northwest Howard County, and the acquisitions include 3-D seismic data that can be used to geosteer the drilling of horizontal wells. On July 9, 2015, we completed the sale of an approximate average 1.5% overriding royalty interest in certain of our acreage primarily located in Howard County, Texas to the Partnership for \$31.1 million.

## **Operating Results Overview**

During the three months ended September 30, 2015, our average daily production was approximately 34,082 BOE/d, consisting of 24,956 Bbls/d of oil, 23,068 Mcf/d of natural gas and 5,281 Bbls/d of natural gas liquids, an increase of 13,446 BOE/d, or 65%, from average daily production of 20,636 BOE/d for the three months ended September 30, 2014, consisting of 15,503 Bbls/d of oil, 13,058 Mcf/d of natural gas and 2,957 Bbls/d of natural gas liquids.

During the nine months ended September 30, 2015, our average daily production was approximately 31,576 BOE/d, consisting of 23,589 Bbls/d of oil, 20,235 Mcf/d of natural gas and 4,615 Bbls/d of natural gas liquids, an increase of 14,208 BOE/d, or 81.8%, from average daily production of 17,368 BOE/d for the nine months ended September 30, 2014, consisting of 13,176 Bbls/d of oil, 10,619 Mcf/d of natural gas and 2,422 Bbls/d of natural gas liquids.

During the three months ended September 30, 2015, we drilled 21 gross (18 net) horizontal wells and participated in the drilling of six gross (2.6 net) non-operated wells in the Permian Basin. During the nine months ended September 30, 2015, we drilled 47 gross (40 net) horizontal wells and three gross (two net) vertical wells and participated in the drilling of 12 gross (five net) non-operated wells in the Permian Basin.

During the third quarter of 2015, we completed our first operated Wolfcamp A well as part of a triple stacked lateral that included a Lower Spraberry and Wolfcamp B. The Trailand A Unit 3906A has a 7,297 foot lateral and was completed with 33 frac stages. It achieved an average peak 30-day 2-stream initial production rate of 1,034 BOE/d (90% oil) on electric submersible pump when normalized to a 7,500 foot lateral. Initial performance indicates that this well is tracking a 750 to 850 MBOE type curve. The Lower Spraberry and Wolfcamp B completions appear consistent with our Ryder Scott type curves for Spanish Trail. We also completed our first operated Middle Spraberry well during the third quarter of 2015. The ST W 705MS has a lateral length of 7,503 feet and was completed with 32 stages. Its peak 30-hour 2-stream initial production rate is 851 BOE/d (91% oil) on electric submersible pump. During the third quarter of 2015, we began drilling our first three-well pad in Glasscock County, which targeted the Lower Spraberry, Wolfcamp A and Wolfcamp B formations. We intend to complete these wells later this year and are currently drilling another pad in the county that targets the Wolfcamp A and Wolfcamp B. We intend to begin drilling a three-well pad in Howard County at the end of the year. This pad will target the Lower Spraberry, Wolfcamp A and Wolfcamp B. We are drilling our first operated four-well stacked pad in southwest Martin County that targets the Middle Spraberry, Lower Spraberry, Wolfcamp A and Wolfcamp B.

As a result of the significant decline in prices from over \$91.00 per Bbl in September 2014 to a range of prices between \$38.00 per Bbl and \$62.00 per Bbl in 2015, we recorded non-cash ceiling test impairments for the three and nine months ended September 30, 2015 of \$273.7 million and \$597.2 million, respectively.

Oil, natural gas liquids and gas prices have remained low in the fourth quarter of 2015. If prices remain at or below the current low levels, subject to numerous factors and inherent limitations, we will incur an additional non-cash full cost impairment in the fourth quarter of 2015, which will have an adverse effect on our results of operations.

We have received cost concessions from our service providers of 20% to 30% as compared to their peak pricing during 2014. During the third quarter of 2015, we added a fourth and fifth horizontal rig. In October 2015, we released one of our five rigs. We currently intend to run four horizontal rigs during the fourth quarter of 2015 and continue to expect to complete 60 to 70 gross horizontal wells during 2015 for an estimated \$400.0 million to \$450.0 million of capital expenditures in 2015. We believe that with service cost concessions and increased efficiencies, our high quality assets still provide us with economic wells in a lower cost environment.

# Sources of our revenue

Our revenues are derived from the sale of oil and natural gas production, as well as the sale of natural gas liquids that are extracted from our natural gas during processing. Our oil and natural gas revenues do not include the effects of derivatives. For the three months ended September 30, 2015, our revenues were derived 91% from oil sales, 4% from natural gas liquids sales and 5% from natural gas sales and for the three months ended September 30, 2014,

our revenues were derived 91% from oil sales, 6% from natural gas liquids sales and 3% from natural gas sales. For the nine months ended September 30, 2015, our revenues were derived 91% from oil sales, 5% from natural gas liquids sales and 4% from natural gas sales and for the nine months ended September 30, 2014, our revenues were derived 91% from oil sales, 6% from natural gas liquids sales and 3% from natural gas sales. Our revenues may vary significantly from period to period as a result of changes in volumes of production sold, production mix or commodity prices.

Since our production consists primarily of oil, our revenues are more sensitive to fluctuations in oil prices than they are to fluctuations in natural gas liquids or natural gas prices. Oil, natural gas liquids and natural gas prices have historically been volatile. During 2014, West Texas Intermediate posted prices ranged from \$53.45 to \$107.95 per Bbl and the Henry Hub spot market price of natural gas ranged from \$2.74 to \$8.15 per MMBtu. On September 30, 2015, the West Texas Intermediate posted price for crude oil was \$45.09 per Bbl and the Henry Hub spot market price of natural gas was \$2.47 per MMBtu.

# **Results of Operations**

The following table sets forth selected historical operating data for the periods indicated.

	Thre	e Months En	ded September 30,	Nine	e Months Ended	nded September 30,	
		2015	2014		2015	2014	
	·	(in thousands, except Bbl, Mcf and BOE amou					
Revenues:							
Oil, natural gas and natural gas liquids revenues	\$	111,946	\$ 139,127	\$	332,410 \$	364,135	
Operating Expenses:							
Lease operating expenses		22,189	13,805		65,117	32,216	
Production and ad valorem taxes		8,966	8,954		25,036	23,350	
Gathering and transportation expense		1,688	860		4,343	2,145	
Depreciation, depletion and amortization		52,375	45,370		169,148	116,364	
Impairment of oil and gas properties		273,737	_		597,188	_	
General and administrative		7,526	6,495		23,446	14,986	
Asset retirement obligation accretion expense		238	127		588	303	
Total expenses		366,719	75,611		884,866	189,364	
Income (loss) from operations		(254,773)	63,516		(552,456)	174,771	
Net interest expense		(10,633)	(9,846)		(31,404)	(24,090)	
Other income		300	48		1,248	108	
Other expense		_	(8)		_	(1,416)	
Gain (loss) on derivative instruments, net		27,603	14,909		26,834	(577)	
Total other income (expense), net		17,270	5,103		(3,322)	(25,975)	
Income (loss) before income taxes		(237,503)	68,619		(555,778)	148,796	
Income tax provision (benefit)		(81,461)	23,978		(194,823)	52,742	
Net income (loss)		(156,042)	44,641		(360,955)	96,054	
Less: Net income attributable to noncontrolling interest		739	902		2,264	973	
Net income (loss) attributable to Diamondback Energy, Inc.	\$	(156,781)	\$ 43,739		(363,219)	95,081	

	Three Months Ended September 30,		N	Nine Months Ended S		September 30,		
		2015		2014		2015		2014
	(in thousands, except Bl				ol, Mo	l, Mcf and BOE amounts)		
roduction Data:								
Oil (Bbls)		2,295,940		1,426,271		6,439,699		3,596,983
Natural gas (Mcf)		2,122,248		1,201,296		5,524,138		2,899,097
Natural gas liquids (Bbls)		485,871		272,013		1,259,777		661,160
Combined volumes (BOE)		3,135,519		1,898,500		8,620,166		4,741,326
Daily combined volumes (BOE/d)		34,082		20,636		31,576		17,367
verage Prices:								
Oil (per Bbl)	\$	44.12	\$	88.63	\$	46.87	\$	92.15
Natural gas (per Mcf)		2.67		3.92		2.61		4.27
Natural gas liquids (per Bbl)		10.22		29.44		12.80		30.72
Combined (per BOE)		35.70		73.28		38.56		76.80
Oil, hedged(\$/Bbl) <sup>(1)</sup>		59.59		87.55		63.08		90.42
Average price, hedged(\$/BOE) <sup>(1)</sup>		47.03		72.48		50.67		75.49
verage Costs (per BOE)								
Lease operating expense	\$	7.08	\$	7.27	\$	7.55	\$	6.79
Gathering and transportation expense		0.54		0.45		0.50		0.45
Production and ad valorem taxes		2.86		4.72		2.90		4.92
Production and ad valorem taxes as a % of sales		8.0%	ó	6.4%		7.5%	ó	6.4
Depreciation, depletion, and amortization	\$	16.70	\$	23.90	\$	19.62	\$	24.54
General and administrative		2.40		3.42		2.72		3.16
Interest expense		3.39		5.19		3.64		5.08
omponents of general and administrative expense:								
Non-cash stock based compensation, net of capitalized amounts	\$	4,402	\$	2,069	\$	13,659	\$	5,387
General and administrative cost per BOE excluding non-cash stock based compensation, net of capitalized amounts	\$	1.00	\$	2.33	\$	1.14	\$	2.03

(1) Hedged prices reflect the effect of our commodity derivative transactions on our average sales prices. Our calculation of such effects include realized gains and losses on cash settlements for commodity derivatives, which we do not designate for hedge accounting.

# Comparison of the Three Months Ended September 30, 2015 and 2014

Oil, Natural Gas Liquids and Natural Gas Revenues. Our oil, natural gas liquids and natural gas revenues decreased by approximately \$27.2 million, or 20%, to \$111.9 million for the three months ended September 30, 2015 from \$139.1 million for the three months ended September 30, 2014. Our revenues are a function of oil, natural gas liquids and natural gas production volumes sold and average sales prices received for those volumes. Average daily production sold increased by 13,446 BOE/d to 34,082 BOE/d during the three months ended September 30, 2015 from 20,636 BOE/d during the three months ended September 30, 2014. The total decrease in revenue of approximately \$27.2 million is largely attributable to lower average sales prices partially offset by higher oil, natural gas liquids and natural gas production volumes for the three months ended September 30, 2015 as compared to the three months ended September 30, 2014. The increases in production volumes were due to a combination of increased drilling activity and growth through acquisitions. Our production increased by 869,669 Bbls of oil, 213,858 Bbls of natural gas liquids and 920,952 Mcf of natural gas for the three months ended September 30, 2015 as compared to the three months ended September 30, 2014. The net dollar effect of the decreases in prices of approximately \$114.2 million (calculated as the change in period-to-period average prices multiplied by current period production volumes of oil, natural gas liquids and natural gas multiplied by the period average prices) are shown below.

	Chan	Production Change in prices volumes <sup>(1)</sup>			t dollar effect change
				(in tl	housands)
Effect of changes in price:					
Oil	\$	(44.51)	2,295,940	\$	(102,192)
Natural gas liquids		(19.22)	485,871		(9,338)
Natural gas		(1.25)	2,122,248		(2,653)
Total revenues due to change in price				\$	(114,183)
	9	in production lumes <sup>(1)</sup>	Prior period average prices		t dollar effect change
	9			of	
Effect of changes in production volumes:	9			of	change
Effect of changes in production volumes:  Oil	9		prices	of (in tl	change
5 1	9	olumes <sup>(1)</sup>	prices	of (in tl	change housands)
Oil	9	869,669	<b>prices</b> \$ 88.63	of (in tl	change housands) 77,096

(1) Production volumes are presented in Bbls for oil and natural gas liquids and Mcf for natural gas

Total change in revenues

*Lease Operating Expense.* Lease operating expense was \$22.2 million (\$7.08 per BOE) for the three months ended September 30, 2015, an increase of \$8.4 million, or 61%, from \$13.8 million (\$7.27 per BOE) for the three months ended September 30, 2014. The increase is due to increased drilling activity and acquisitions, which resulted in 236 additional gross producing wells as of September 30, 2015 as compared to September 30, 2014. Upon becoming the operator of wells acquired in our acquisitions, we seek to achieve the efficiencies in those wells that we have established with our existing portfolio of wells.

(27,181)

**Production and Ad Valorem Tax Expense.** Production and ad valorem taxes were \$9.0 million for both the three months ended September 30, 2015 and 2014. In general, production taxes and ad valorem taxes are directly related to commodity price changes; however, Texas ad valorem taxes are based upon prior year commodity prices, among other factors, whereas production taxes are based upon current year commodity prices. During the three months ended September 30, 2015, our production taxes per BOE decreased by \$1.86 as compared to the three months ended September 30, 2014, primarily reflecting the impact of lower oil and natural gas prices on production taxes in 2015, offset by an increase in ad valorem taxes primarily as a result of increased production, as a result of our acquisitions and drilling activity.

*Depreciation, Depletion and Amortization.* Depreciation, depletion and amortization expense increased \$7.0 million, or 15%, from \$45.4 million for the three months ended September 30, 2014 to \$52.4 million for the three months ended September 30, 2015.

The following table provides the components of our depreciation, depletion and amortization expense for the periods presented:

	Three Months Ended September 30,				
	 2015 2014				
	(in thousands, except BOE amou				
Depletion of proved oil and natural gas properties	\$ 51,996	\$	45,010		
Depreciation of other property and equipment	379		360		
Depreciation, depletion and amortization	\$ 52,375	\$	45,370		
Oil and natural gas properties depreciation, depletion and amortization per BOE	\$ 16.58	\$	23.71		
Total depreciation, depletion and amortization per BOE	\$ 16.70	\$	23.90		

The increases in depletion of proved oil and natural gas properties of \$7.0 million for the three months ended September 30, 2015 as compared to the three months ended September 30, 2014 resulted primarily from higher total production levels and an increase in net book value on new reserves. On a per BOE basis, depreciation, depletion and amortization decreased primarily due to the impairment of oil and gas properties recorded in the second and third quarter of 2015.

*Impairment of Oil and Gas Properties.* During the three months ended September 30, 2015, we recorded an impairment of oil and gas properties of \$273.7 million as a result of the significant decline in prices from the second quarter of 2015.

*General and Administrative Expense.* General and administrative expense increased \$1.0 million from \$6.5 million for the three months ended September 30, 2014 to \$7.5 million for the three months ended September 30, 2015. The increase was due to increases in salaries and benefits expense as a result of an increase in workforce and equity based compensation.

*Net Interest Expense.* Net interest expense for the three months ended September 30, 2015 was \$10.6 million as compared to \$9.8 million for the three months ended September 30, 2014, an increase of \$0.8 million. This increase was due primarily to the higher average level of outstanding borrowings under our credit facility during the three months ended September 30, 2015 as compared to the three months ended September 30, 2014.

**Derivatives.** We are required to recognize all derivative instruments on the balance sheet as either assets or liabilities measured at fair value. We have not designated our derivative instruments as hedges for accounting purposes. As a result, we mark our derivative instruments to fair value and recognize the cash and non-cash changes in fair value on derivative instruments in our combined consolidated statements of operations under the line item captioned "Gain (loss) on derivative instruments, net." For the three months ended September 30, 2015 and 2014, we had a cash gain on settlement of derivative instruments of \$3.5 million and a cash loss on settlement of derivative instruments of \$1.5 million, respectively. For the three months ended September 30, 2015, we had a negative change in the fair value of open derivative instruments of \$7.9 million as compared to a positive change in the fair value of open derivative instruments of \$16.4 million during the three months ended September 30, 2014.

*Income Tax Expense (Benefit).* We recorded income tax benefit of \$81.5 million for the three months ended September 30, 2015 as compared to \$24.0 million for the three months ended September 30, 2015 as compared to 34.9% for the three months ended September 30, 2015 as compared to 34.9% for the three months ended September 30, 2014.

## Comparison of the Nine Months Ended September 30, 2015 and 2014

Oil, Natural Gas Liquids and Natural Gas Revenues. Our oil, natural gas liquids and natural gas revenues decreased by approximately \$31.7 million, or 9%, to \$332.4 million for the nine months ended September 30, 2015 from \$364.1 million for the nine months ended September 30, 2014. Our revenues are a function of oil, natural gas liquids and natural gas production volumes sold and average sales prices received for those volumes. Average daily production sold increased by 14,208 BOE/d to 31,576 BOE/d during the nine months ended September 30, 2015 from 17,368 BOE/d during the nine months ended September 30, 2014. The total decrease in revenue of approximately \$31.7 million is largely attributable to lower average sales prices partially offset by higher oil, natural gas liquids and natural gas production volumes for the nine months ended September 30, 2015 as compared to the nine months ended September

30, 2014. The increases in production volumes were due to a combination of increased drilling activity and growth through acquisitions. Our production increased by 2,842,716 Bbls of oil, 598,617 Bbls of natural gas liquids and 2,625,041 Mcf of natural gas for the nine months ended September 30, 2015 as compared to the nine months ended September 30, 2014. The net dollar effect of the decreases in prices of approximately \$323.3 million (calculated as the change in period-to-period average prices multiplied by current period production volumes of oil, natural gas liquids and natural gas) and the net dollar effect of the increase in production of approximately \$291.6 million (calculated as the increase in period-to-period volumes for oil, natural gas liquids and natural gas multiplied by the period average prices) are shown below.

		Change in prices	Production volumes <sup>(1)</sup>	Total net dollar effect of change
	•			(in thousands)
Effect of changes in price:				
Oil		\$ (45.28)	6,439,699	\$ (291,590)
Natural gas liquids		\$ (17.92)	1,259,777	\$ (22,575)
Natural gas		\$ (1.66)	5,524,138	\$ (9,170)
Total revenues due to change in price				\$ (323,335)
		Change in production volumes <sup>(1)</sup>	Prior period average prices	Total net dollar effect of change
				(in thousands)
Effect of changes in production volumes:				
Oil		2,842,716	\$ 92.15	\$ 262,011
Natural gas liquids		598,617	\$ 30.72	\$ 18,390
Natural gas		2,625,041	\$ 4.27	\$ 11,209
Total revenues due to change in production volumes				\$ 291,610
Total change in revenues				\$ (31,725)

(1) Production volumes are presented in Bbls for oil and natural gas liquids and Mcf for natural gas

**Lease Operating Expense.** Lease operating expense was \$65.1 million (\$7.55 per BOE) for the nine months ended September 30, 2015, an increase of \$32.9 million, or 102%, from \$32.2 million (\$6.79 per BOE) for the nine months ended September 30, 2014. The increase is due to increased drilling activity and acquisitions, which resulted in 236 additional gross producing wells as of September 30, 2015 as compared to September 30, 2014. Upon becoming the operator of wells acquired in our acquisitions, we seek to achieve the efficiencies in those wells that we have established with our existing portfolio of wells.

**Production and Ad Valorem Tax Expense.** Production and ad valorem taxes increased to \$25.0 million for the nine months ended September 30, 2015 from \$23.4 million for the nine months ended September 30, 2014. In general, production taxes and ad valorem taxes are directly related to commodity price changes; however, Texas ad valorem taxes are based upon prior year commodity prices, among other factors, whereas production taxes are based upon current year commodity prices. During the nine months ended September 30, 2015, our production taxes per BOE decreased by \$2.02 as compared to the nine months ended September 30, 2014, primarily reflecting the impact of lower oil and natural gas prices on production taxes in 2015, offset by an increase in ad valorem taxes primarily as a result of increased production, as a result of our acquisitions and drilling activity.

*Depreciation, Depletion and Amortization.* Depreciation, depletion and amortization expense increased \$52.8 million, or 45%, to \$169.1 million for the nine months ended September 30, 2015 from \$116.4 million for the nine months ended September 30, 2014.

The following table provides the components of our depreciation, depletion and amortization expense for the periods presented:

	Nine Months Ended September 30,				
	 2015 2014				
	(in thousands, except BOE amounts)				
Depletion of proved oil and natural gas properties	\$ 167,928	\$	115,437		
Depreciation of other property and equipment	1,220		927		
Depreciation, depletion and amortization	\$ 169,148	\$	116,364		
Oil and natural gas properties depreciation, depletion and amortization per BOE	\$ 19.50	\$	24.39		
Total depreciation, depletion and amortization per BOE	\$ 19.62	\$	24.54		

The increases in depletion of proved oil and natural gas properties of \$52.8 million for the nine months ended September 30, 2015 as compared to the nine months ended September 30, 2014 resulted primarily from higher total production levels and an increase in net book value on new reserves. On a per BOE basis, depreciation, depletion and amortization decreased primarily due to the impairment of oil and gas properties recorded in the second and third quarter of 2015.

*Impairment of Oil and Gas Properties.* During the nine months ended September 30, 2015, we recorded an impairment of oil and gas properties of \$597.2 million as a result of the significant decline in prices from the third quarter of 2014.

*General and Administrative Expense.* General and administrative expense increased \$8.5 million from \$15.0 million for the nine months ended September 30, 2014 to \$23.4 million for the nine months ended September 30, 2015. The increase was due to increases in salaries and benefits expense as a result of an increase in workforce and equity-based compensation.

*Net Interest Expense.* Net interest expense for the nine months ended September 30, 2015 was \$31.4 million as compared to \$24.1 million for the nine months ended September 30, 2014, an increase of \$7.3 million. This increase was due primarily to the higher average level of outstanding borrowings under our credit facility during the nine months ended September 30, 2015 as compared to the nine months ended September 30, 2014.

**Derivatives.** We are required to recognize all derivative instruments on the balance sheet as either assets or liabilities measured at fair value. We have not designated our derivative instruments as hedges for accounting purposes. As a result, we mark our derivative instruments to fair value and recognize the cash and non-cash changes in fair value on derivative instruments in our combined consolidated statements of operations under the line item captioned "Gain (loss) on derivative instruments, net." For the nine months ended September 30, 2015 and 2014, we had a cash gain on settlement of derivative instruments of \$104.4 million and a cash loss on settlement of derivative instruments of \$6.2 million, respectively. For the nine months ended September 30, 2015, we had a negative change in the fair value of open derivative instruments of \$77.5 million as compared to a positive change in the fair value of open derivative instruments of \$5.6 million during the three months ended September 30, 2014

*Income Tax Expense (Benefit).* We recorded income tax benefit of \$194.8 million for the nine months ended September 30, 2015 as compared to income tax expense of \$52.7 million for the nine months ended September 30, 2014. Our effective tax rate was 35.1% for the nine months ended September 30, 2015 as compared to 35.4% for the nine months ended September 30, 2014.

# **Liquidity and Capital Resources**

Our primary sources of liquidity have been proceeds from our public equity offerings, borrowings under our revolving credit facility, proceeds from the issuance of the senior notes and cash flows from operations. Our primary use of capital has been for the acquisition, development and exploration of oil and natural gas properties. As we pursue reserves and production growth, we regularly consider which capital resources, including equity and debt financings, are available to meet our future financial obligations, planned capital expenditure activities and liquidity requirements. Our future ability to grow proved reserves and production will be highly dependent on the capital resources available to us.

#### Liquidity and Cash Flow

Our cash flows for the nine months ended September 30, 2015 and 2014 are presented below:

	N	Nine Months Ended September 30,			
		2015	2014		
		(in thousands)			
Net cash provided by operating activities	\$	339,604 \$	251,995		
Net cash used in investing activities		(787,864)	(1,289,081)		
Net cash provided by financing activities		461,904	1,062,175		
Net change in cash	\$	13,644 \$	25,089		

#### **Operating Activities**

Net cash provided by operating activities was \$339.6 million for the nine months ended September 30, 2015 as compared to \$252.0 million for the nine months ended September 30, 2014. The increase in operating cash flows is primarily the result of the increase in our oil and natural gas revenues due to an 81.8% increase in our net BOE production, partially offset by a 49.8% decrease in our net realized sales prices.

Our operating cash flow is sensitive to many variables, the most significant of which is the volatility of prices for the oil and natural gas we produce. Prices for these commodities are determined primarily by prevailing market conditions. Regional and worldwide economic activity, weather and other substantially variable factors influence market conditions for these products. These factors are beyond our control and are difficult to predict. See "—Sources of our revenue" above.

## **Investing Activities**

The purchase and development of oil and natural gas properties accounted for the majority of our cash outlays for investing activities. Net cash used in investing activities was \$787.9 million and \$1,289.1 million during the nine months ended September 30, 2015 and 2014, respectively.

During the nine months ended September 30, 2015, we spent \$326.5 million on capital expenditures in conjunction with our infrastructure projects and drilling program, in which we drilled 47 gross (40 net) horizontal wells and three gross (two net) vertical wells and participated in the drilling of 12 gross (five net) non-operated wells in the Permian Basin. We spent an additional \$425.5 million on leasehold costs, \$1.0 million for the purchase of other property and equipment. In June 2015, we completed acquisitions of oil and natural gas leasehold and mineral interests in Howard County, Texas, in the Permian Basin from unrelated third party sellers for an aggregate purchase price of approximately \$425.5 million. Also, during the first nine months of 2015, we completed several smaller acquisitions of oil and natural gas leasehold and mineral interests in the Permian Basin from unrelated third party sellers for an aggregate purchase price of \$32.3 million.

During the nine months ended September 30, 2014, we spent \$313.9 million on capital expenditures in conjunction with our drilling program in which we drilled 61 gross (49 net) horizontal wells, 31 gross (25 net) vertical wells and participated in the drilling of an additional three gross (one net) non-operated wells. We spent an additional \$840.5 million on leasehold acquisitions and \$43.2 million for the purchase of other property and equipment. In February 2014, we completed acquisitions of additional oil and natural gas leasehold interests in Martin County, Texas, in the Permian Basin, from unrelated third party sellers for an aggregate purchase price of \$289.0 million. On August 25, 2014, we completed an acquisition of surface rights in the Permian Basin from unrelated third party sellers for a purchase price of approximately \$41.9 million. On September 9, 2014, we completed the acquisition of oil and natural gas interests from unrelated third party sellers of additional leasehold interests in Midland, Glasscock, Reagan and Upton Counties, Texas in the Permian Basin, for an aggregate purchase price of \$524.5 million. We also spent approximately \$57.7 million on acquisitions of mineral interests underlying approximately 10,565 gross (3,461) net acres in the Midland and Delaware basins and approximately \$33.9 million for a minor equity interest in an entity that owns mineral, overriding royalty, net profits, leasehold and other similar interests.

Our investing activities for the nine months ended September 30, 2015 and 2014 are summarized in the following table:

	Nine Months Ended September 30,		
	2015	2014	
	(in thousand	ls)	
Drilling, completion and infrastructure	\$ (326,469) \$	(313,856)	
Acquisition of leasehold interests	(425,507)	(840,482)	
Acquisition of mineral interests	(32,291)	(57,688)	
Purchase of other property and equipment	(992)	(43,215)	
Proceeds from sale of property and equipment	97	11	
Equity investments	(2,702)	(33,851)	
Net cash used in investing activities	\$ (787,864) \$	(1,289,081)	

### Financing Activities

Net cash provided by financing activities for the nine months ended September 30, 2015 and 2014 was \$461.9 million and \$1,062.2 million, respectively. During the nine months ended September 30, 2015, the amount provided by financing activities was primarily attributable to the aggregate net proceeds from our January, May and August 2015 equity offerings of \$650.7 million partially offset by repayments net of borrowings, of \$184.5 million, under our credit facility. The 2014 amount provided by financing activities was primarily attributable to the net proceeds of \$208.4 million from our February 2014 equity offering, net proceeds from the Viper Offering of \$137.2 million, net proceeds of \$485.0 million from our July 2014 equity offering, net proceeds of \$95.1 million from the Viper September 2014 equity offering and borrowings, net of repayment of \$130.0 million, under our credit facility.

## The Company's Second Amended and Restated Credit Facility

Our second amended and restated credit agreement, dated November 1, 2013, as amended on June 9, 2014 and November 13, 2014, with a syndicate of banks, including Wells Fargo, as administrative agent, sole book runner and lead arranger, provides for a revolving credit facility in the maximum amount of \$2.0 billion, subject to scheduled semi-annual and other elective collateral borrowing base redeterminations based on our oil and natural gas reserves and other factors. The borrowing base is scheduled to be re-determined semi-annually with effective dates of May 1st and November 1st. In addition, we may request up to three additional redeterminations of the borrowing base during any 12-month period. As of September 30, 2015, the borrowing base was set at \$725.0 million, although we elected a commitment amount of \$500.0 million. As of September 30, 2015, we had outstanding borrowings of \$10.0 million, which bore a weighted-average interest rate of 1.63%, and \$490.0 million available for future borrowings under this facility. As of September 30, 2015, the credit agreement was guaranteed by Diamondback, Diamondback E&P LLC and White Fang Energy LLC and will also be guaranteed by any future restricted subsidiaries of Diamondback. The credit agreement is also secured by substantially all of the assets of Diamondback O&G LLC, the Company and the other guarantors.

The outstanding borrowings under the credit agreement bear interest at a rate elected by us that is equal to an alternative base rate (which is equal to the greatest of the prime rate, the Federal Funds effective rate plus 0.5% and 3-month LIBOR plus 1.0%) or LIBOR, in each case plus the applicable margin. The applicable margin ranges from 0.5% to 1.50% in the case of the alternative base rate and from 1.50% to 2.50% in the case of LIBOR, in each case depending on the amount of the loan outstanding in relation to the borrowing base. We are obligated to pay a quarterly commitment fee ranging from 0.375% to 0.500% per year on the unused portion of the borrowing base, which fee is also dependent on the amount of the loan outstanding in relation to the borrowing base. Loan principal may be optionally repaid from time to time without premium or penalty (other than customary LIBOR breakage), and is required to be repaid (a) to the extent that the loan amount exceeds the borrowing base, whether due to a borrowing base redetermination or otherwise (in some cases subject to a cure period), (b) in an amount equal to the net cash proceeds from the sale of property when a borrowing base deficiency or event of default exists under the credit agreement and (c) at the maturity date of November 1, 2018.

The credit agreement contains various affirmative, negative and financial maintenance covenants. These covenants, among other things, limit additional indebtedness, additional liens, sales of assets, mergers and

consolidations, dividends and distributions, transactions with affiliates and entering into certain swap agreements and require the maintenance of the financial ratios described below.

Financial Covenant Required Ratio

Ratio of total debt to EBITDAX Not greater than 4.0 to 1.0

Ratio of current assets to liabilities, as defined in the credit agreement

Not less than 1.0 to 1.0

The covenant prohibiting additional indebtedness allows for the issuance of unsecured debt of up to \$750.0 million in the form of senior or senior subordinated notes and, in connection with any such issuance, the reduction of the borrowing base by 25% of the stated principal amount of each such issuance. A borrowing base reduction in connection with such issuance may require a portion of the outstanding principal of the loan to be repaid. As of September 30, 2015, we had \$450.0 million of senior unsecured notes outstanding.

As of September 30, 2015, we were in compliance with all financial covenants under our revolving credit facility. The lenders may accelerate all of the indebtedness under our revolving credit facility upon the occurrence and during the continuance of any event of default. The credit agreement contains customary events of default, including non-payment, breach of covenants, materially incorrect representations, cross-default, bankruptcy and change of control. With certain specified exceptions, the terms and provisions of our revolving credit facility generally may be amended with the consent of the lenders holding a majority of the outstanding loans or commitments to lend.

## Partnership Credit Facility-Wells Fargo Bank

On July 8, 2014, the Partnership entered into a secured revolving credit agreement with Wells Fargo, as the administrative agent, sole book runner and lead arranger. The credit agreement, which was amended August 15, 2014 to add additional lenders to the lending group, provides for a revolving credit facility in the maximum amount of \$500.0 million, subject to scheduled semi-annual and other elective collateral borrowing base redeterminations based on the Partnership's oil and natural gas reserves and other factors. The borrowing base is scheduled to be re-determined semi-annually with effective dates of April 1st and October 1st. The credit agreement was further amended on May 22, 2015 to, among other things, increase the borrowing base from \$110.0 million to \$175.0 million and to provide for certain restrictions on purchasing margin stock. In addition, the Partnership may request up to three additional redeterminations of the borrowing base during any 12-month period. As of September 30, 2015, the borrowing base remained at \$175.0 million and the Partnership had \$29.0 million outstanding borrowings.

The outstanding borrowings under the Partnership's credit agreement bear interest at a rate elected by the Partnership that is equal to an alternative base rate (which is equal to the greatest of the prime rate, the Federal Funds effective rate plus 0.5% and 3-month LIBOR plus 1.0%) or LIBOR, in each case plus the applicable margin. The applicable margin ranges from 0.5% to 1.50% in the case of the alternative base rate and from 1.50% to 2.50% in the case of LIBOR, in each case depending on the amount of the loan outstanding in relation to the borrowing base. The Partnership is obligated to pay a quarterly commitment fee ranging from 0.375% to 0.500% per year on the unused portion of the borrowing base, which fee is also dependent on the amount of the loan outstanding in relation to the borrowing base. Loan principal may be optionally repaid from time to time without premium or penalty (other than customary LIBOR breakage), and is required to be repaid (a) to the extent that the loan amount exceeds the borrowing base, whether due to a borrowing base redetermination or otherwise (in some cases subject to a cure period) and (b) at the maturity date of July 8, 2019. The loan is secured by substantially all of the assets of the Partnership and its subsidiaries.

The credit agreement contains various affirmative, negative and financial maintenance covenants. These covenants, among other things, limit additional indebtedness, purchases of margin stock, additional liens, sales of assets, mergers and consolidations, dividends and distributions, transactions with affiliates and entering into certain swap agreements and require the maintenance of the financial ratios described below.

Financial Covenant Required Ratio

Ratio of total debt to EBITDAX<sup>(1)</sup>

Not greater than 4.0 to 1.0

Ratio of current assets to liabilities, as defined in the credit agreement

Not less than 1.0 to 1.0

(1) EBITDAX is annualized for the four fiscal quarters ending on the last day of the fiscal quarter for which financial statements are available, beginning with the quarter ended September 30, 2014.

The covenant prohibiting additional indebtedness allows for the issuance of unsecured debt of up to \$250.0 million in the form of senior unsecured notes and, in connection with any such issuance, the reduction of the borrowing

base by 25% of the stated principal amount of each such issuance. A borrowing base reduction in connection with such issuance may require a portion of the outstanding principal of the loan to be repaid.

The lenders may accelerate all of the indebtedness under the Partnership's credit agreement upon the occurrence and during the continuance of any event of default. The Partnership's credit agreement contains customary events of default, including non-payment, breach of covenants, materially incorrect representations, cross-default, bankruptcy and change of control. There are no cure periods for events of default due to non-payment of principal and breaches of negative and financial covenants, but non-payment of interest and breaches of certain affirmative covenants are subject to customary cure periods.

## Capital Requirements and Sources of Liquidity

Our board of directors approved a 2015 capital budget for drilling and infrastructure of \$400.0 million to \$450.0 million (although at the upper end of that range). We estimate that, of these expenditures, approximately:

- \$285.0 million to \$315.0 million will be spent on drilling and completing 60 to 70 gross (49 to 57 net) operated horizontal wells focused in Midland, Andrews, Upton, Martin and Dawson Counties;
- \$20.0 million to \$30.0 million will be spent on infrastructure;
- \$20.0 million to \$30.0 million will be spent on non-operated activity and other expenditures; and
- an estimated \$75.0 million for expenditures related to 2014 activity (net of expenditures from 2015 expected to be carried into 2016).

During the nine months ended September 30, 2015, our aggregate capital expenditures for drilling and infrastructure were \$326.5 million. We do not have a specific acquisition budget since the timing and size of acquisitions cannot be accurately forecasted. During the nine months ended September 30, 2015, we spent approximately \$425.5 million on acquisitions of leasehold interests and \$32.3 million on acquisitions of mineral interests. For information regarding our recently completed and pending acquisitions, see "—2015 Highlights—Acquisitions."

The amount and timing of these capital expenditures are largely discretionary and within our control. We could choose to defer a portion of these planned capital expenditures depending on a variety of factors, including but not limited to the success of our drilling activities, prevailing and anticipated prices for oil and natural gas, the availability of necessary equipment, infrastructure and capital, the receipt and timing of required regulatory permits and approvals, seasonal conditions, drilling and acquisition costs and the level of participation by other interest owners.

Based upon current oil and natural gas price and production expectations for 2015, we believe that our cash flow from operations and borrowings under our revolving credit facility will be sufficient to fund our operations through year-end 2015. However, future cash flows are subject to a number of variables, including the level of oil and natural gas production and prices, and significant additional capital expenditures will be required to more fully develop our properties. Further, our 2015 capital expenditure budget does not allocate any funds for leasehold interest and property acquisitions.

We monitor and adjust our projected capital expenditures in response to success or lack of success in drilling activities, changes in prices, availability of financing, drilling and acquisition costs, industry conditions, the timing of regulatory approvals, the availability of rigs, contractual obligations, internally generated cash flow and other factors both within and outside our control. If we require additional capital, we may seek such capital through traditional reserve base borrowings, joint venture partnerships, production payment financing, asset sales, offerings of debt and or equity securities or other means. We cannot assure you that the needed capital will be available on acceptable terms or at all. If we are unable to obtain funds when needed or on acceptable terms, we may be required to curtail our drilling programs, which could result in a loss of acreage through lease expirations. In addition, we may not be able to complete acquisitions that may be favorable to us or finance the capital expenditures necessary to replace our reserves.

# **Contractual Obligations**

Except as discussed in Note 14 of the Notes to the Consolidated Financial Statements of this report, there were no material changes to our contractual obligations and other commitments, as disclosed in our Annual Report on Form 10-K for the year ended December 31, 2014.

#### **Critical Accounting Policies**

There have been no changes in our critical accounting policies from those disclosed in our Annual Report on Form 10-K for the year ended December 31, 2014

#### **Off-balance Sheet Arrangements**

We had no off-balance sheet arrangements as of September 30, 2015. Please read Note 14 included in Notes to the Combined Consolidated Financial Statements set forth in Part I, Item 1 of this report, for a discussion of our commitments and contingencies, some of which are not recognized in the balance sheets under GAAP.

## ITEM 3. QUANTITATIVE AND QUALITATIVE DISCLOSURES ABOUT MARKET RISK

## Commodity Price Risk

Our major market risk exposure is in the pricing applicable to our oil and natural gas production. Realized pricing is primarily driven by the prevailing worldwide price for crude oil and spot market prices applicable to our natural gas production. Pricing for oil and natural gas production has been volatile and unpredictable for several years, and we expect this volatility to continue in the future. The prices we receive for production depend on many factors outside of our control.

We use price swap derivatives to reduce price volatility associated with certain of our oil sales. With respect to these fixed price swap contracts, the counterparty is required to make a payment to us if the settlement price for any settlement period is less than the swap price, and we are required to make a payment to the counterparty if the settlement price for any settlement period is greater than the swap price. Our derivative contracts are based upon reported settlement prices on commodity exchanges, with crude oil derivative settlements based on Argus Louisiana light sweet pricing.

At September 30, 2015, we had a net asset derivative position of \$40.0 million, related to our price swap derivatives, as compared to a net asset derivative position of \$117.5 million as of December 31, 2014 related to our price swap derivatives. Utilizing actual derivative contractual volumes under our fixed price swaps as of September 30, 2015, a 10% increase in forward curves associated with the underlying commodity would have decreased the net asset position to \$35.2 million, an increase of \$4.8 million, while a 10% decrease in forward curves associated with the underlying commodity would have increased the net asset derivative position to \$44.8 million, an increase of \$4.8 million. However, any cash derivative gain or loss would be substantially offset by a decrease or increase, respectively, in the actual sales value of production covered by the derivative instrument.

# Counterparty and Customer Credit Risk

Our principal exposures to credit risk are through receivables resulting from joint interest receivables (approximately \$41.0 million at September 30, 2015) and receivables from the sale of our oil and natural gas production (approximately \$42.2 million at September 30, 2015).

We are subject to credit risk due to the concentration of our oil and natural gas receivables with several significant customers. We do not require our customers to post collateral, and the inability of our significant customers to meet their obligations to us or their insolvency or liquidation may adversely affect our financial results. For the nine months ended September 30, 2015, two purchasers accounted for more than 10% of our revenue: Shell Trading (US) Company (60%) and Enterprise Crude Oil LLC (14%). For the year ended December 31, 2014, two purchasers accounted for more than 10% of our revenue: Shell Trading (US) Company (64%) and Enterprise Crude Oil LLC (16%). No other customer accounted for more than 10% of our revenue during these periods.

Joint operations receivables arise from billings to entities that own partial interests in the wells we operate. These entities participate in our wells primarily based on their ownership in leases on which we intend to drill. We have little ability to control whether these entities will participate in our wells. At September 30, 2015, we had three customers that represented approximately 76% of our total joint operations receivables. At December 31, 2014, we had two customers that represented approximately 61% of our total joint operations receivables.

#### Interest Rate Risk

We are subject to market risk exposure related to changes in interest rates on our indebtedness under our revolving credit facility. The terms of our revolving credit facility provide for interest on borrowings at a floating rate equal to an alternative base rate (which is equal to the greatest of the prime rate, the Federal Funds effective rate plus 0.5% and 3-month LIBOR plus 1.0%) or LIBOR, in each case plus the applicable margin. The applicable margin ranges from 0.5% to 1.50% in the case of the alternative base rate and from 1.50% to 2.50% in the case of LIBOR, in each case depending on the amount of the loan outstanding in relation to the borrowing base. Our weighted-average interest rate on borrowings under our credit facility was 1.63% at September 30, 2015. An increase or decrease of 1% in the interest rate would have a corresponding decrease or increase in our interest expense of approximately \$0.1 million based on the \$10.0 million outstanding in the aggregate under our revolving credit facility on September 30, 2015.

#### ITEM 4. CONTROLS AND PROCEDURES

## **Evaluation of Disclosure Control and Procedures**

Under the direction of our Chief Executive Officer and Chief Financial Officer, we have established disclosure controls and procedures, as defined in Rule 13a-15(e) and 15d-15(e) under the Securities Exchange Act of 1934, as amended, or the Exchange Act, that are designed to ensure that information required to be disclosed by us in the reports that we file or submit under the Exchange Act is recorded, processed, summarized and reported within the time periods specified in the SEC's rules and forms. The disclosure controls and procedures are also intended to ensure that such information is accumulated and communicated to management, including our Chief Executive Officer and Chief Financial Officer, as appropriate, to allow timely decisions regarding required disclosures. In designing and evaluating the disclosure controls and procedures, management recognizes that any controls and procedures, no matter how well designed and operated, can provide only reasonable assurance of achieving the desired control objectives. In addition, the design of disclosure controls and procedures must reflect the fact that there are resource constraints and that management is required to apply judgment in evaluating the benefits of possible controls and procedures relative to their costs.

As of September 30, 2015, an evaluation was performed under the supervision and with the participation of management, including our Chief Executive Officer and Chief Financial Officer, of the effectiveness of the design and operation of our disclosure controls and procedures pursuant to Rule 13a-15(b) under the Exchange Act. Based upon our evaluation, our Chief Executive Officer and Chief Financial Officer have concluded that as of September 30, 2015, our disclosure controls and procedures are effective.

## **Changes in Internal Control over Financial Reporting**

There have not been any changes in our internal control over financial reporting that occurred during the quarter ended September 30, 2015 that have materially affected, or are reasonably likely to materially affect, internal controls over financial reporting.

#### PART II

## ITEM 1. LEGAL PROCEEDINGS

Due to the nature of our business, we are, from time to time, involved in routine litigation or subject to disputes or claims related to our business activities, including workers' compensation claims and employment related disputes. In the opinion of our management, none of the pending litigation, disputes or claims against us, if decided adversely, will have a material adverse effect on our financial condition, cash flows or results of operations.

# ITEM 1A. RISK FACTORS

Our business faces many risks. Any of the risks discussed in this Form 10-Q and our other SEC filings could have a material impact on our business, financial position or results of operations. Additional risks and uncertainties not presently known to us or that we currently believe to be immaterial may also materially impair our business operations, financial condition or future results.

In addition to the information set forth in this report, you should carefully consider the risk factors discussed in Part I, Item 1A. Risk Factors in our Annual Report on Form 10-K for the year ended December 31, 2014. There have been no material changes in our risk factors from those described in our Annual Report on Form 10-K for the year ended December 31, 2014.

# ITEM 6. EXHIBITS

# EXHIBIT INDEX

# **Exhibit Number Description**

0.4	
3.1	Amended and Restated Certificate of Incorporation of the Company (incorporated by reference to Exhibit 3.1 to the Form 10-Q, File No. 001-35700, filed by the Company with the SEC on November 16, 2012).
3.2	Amended and Restated Bylaws of the Company (incorporated by reference to Exhibit 3.2 to the Form 10-Q, File No. 001-35700, filed by the Company with the SEC on November 16, 2012).
4.1	Specimen certificate for shares of common stock, par value \$0.01 per share, of the Company (incorporated by reference to Exhibit 4.1 to Amendment No. 4 to the Registration Statement on Form S-1, File No. 333-179502, filed by the Company with the SEC on August 20, 2012).
4.2	Registration Rights Agreement, dated as of October 11, 2012, by and between the Company and DB Energy Holdings LLC (incorporated by reference to Exhibit 4.2 to the Form 10-Q, File No. 001-35700, filed by the Company with the SEC on November 16, 2012).
4.3	Investor Rights Agreement, dated as of October 11, 2012, by and between the Company and Gulfport Energy Corporation (incorporated by reference to Exhibit 4.3 to the Form 10-Q, File No. 001-35700, filed by the Company with the SEC on November 16, 2012).
10.1*	Lease Amendment No. 11 effective July 31, 2014 to Lease Agreement dated as of April 19, 2011, as amended, by and between Fasken Midland, LLC and Diamondback E&P LLC.
10.2*	Lease Amendment No. 12 effective October 23, 2014 to Lease Agreement dated as of April 19, 2011, as amended, by and between Fasken Midland, LLC and Diamondback E&P LLC.
10.3*	Lease Amendment No. 13 effective October 30, 2014 to Lease Agreement dated as of April 19, 2011, as amended, by and between Fasken Midland, LLC and Diamondback E&P LLC.
10.4*	Lease Amendment No. 14 effective November 10, 2014 to Lease Agreement dated as of April 19, 2011, as amended, by and between Fasken Midland, LLC and Diamondback E&P LLC.
10.5*	Lease Amendment No. 15 effective November 10, 2014 to Lease Agreement dated as of April 19, 2011, as amended, by and between Fasken Midland, LLC and Diamondback E&P LLC.
10.6*	Lease Amendment No. 16 effective April 1, 2015 to Lease Agreement dated as of April 19, 2011, as amended, by and between Fasken Midland, LLC and Diamondback E&P LLC.
10.7*	Lease Amendment No. 17 effective June 1, 2015 to Lease Agreement dated as of April 19, 2011, as amended, by and between Fasken Midland, LLC and Diamondback E&P LLC.
31.1*	Certification of Chief Executive Officer of the Registrant pursuant to Rule 13a-14(a) promulgated under the Securities Exchange Act of 1934, as amended.
31.2*	Certification of Chief Financial Officer of the Registrant pursuant to Rule 13a-14(a) promulgated under the Securities Exchange Act of 1934, as amended.
32.1**	Certification of Chief Executive Officer of the Registrant pursuant to Rule 13a-14(b) promulgated under the Securities Exchange Act of 1934, as amended, and Section 1350 of Chapter 63 of Title 18 of the United States Code.
32.2**	Certification of Chief Financial Officer of the Registrant pursuant to Rule 13a-14(b) promulgated under the Securities Exchange Act of 1934, as amended, and Section 1350 of Chapter 63 of Title 18 of the United States Code.
101.INS*	XBRL Instance Document.
101.SCH*	XBRL Taxonomy Extension Schema Document.
101.CAL*	XBRL Taxonomy Extension Calculation Linkbase.
101.DEF*	XBRL Taxonomy Extension Definition Linkbase Document.
101.LAB*	XBRL Taxonomy Extension Labels Linkbase Document.
101.PRE*	XBRL Taxonomy Extension Presentation Linkbase Document.

- \* Filed herewith.
- \*\* The certifications attached as Exhibit 32.1 and Exhibit 32.2 accompany this Annual Report on Form 10-K pursuant to 18 U.S.C. Section 1350, as adopted pursuant to Section 906 of the Sarbanes-Oxley Act of 2002, and shall not be deemed "filed" by the Registrant for purposes of Section 18 of the Securities Exchange Act of 1934, as amended.

# **SIGNATURES**

Pursuant to the requirements of the Securities and Exchange Act of 1934, the Registrant has duly caused this report to be signed on its behalf by the undersigned thereunto duly authorized.

DIAMONDBACK ENERGY, INC.

Date: November 5, 2015 /s/ Travis D. Stice

Travis D. Stice

Chief Executive Officer (Principal Executive Officer)

Date: November 5, 2015 /s/ Teresa L. Dick

Teresa L. Dick

Chief Financial Officer

(Principal Financial and Accounting Officer)

## **LEASE AMENDMENT #11**

#### DIAMONDBACK E & P LLC

FASKEN MIDLAND, LLC (hereinafter called "Lessor") and DIAMONDBACK E & P LLC, successor to Windsor Permian, LLC (hereinafter called "Lessee"), for good and valuable consideration the receipt of which is hereby acknowledged on July 31, 2014 (the "Effective Date"), do hereby amend that certain Lease Agreement dated April 19, 2011 (the "Original Lease Agreement"), as amended by Lease Amendment #1 dated June 6, 2011, Lease Amendment #2 dated August 5, 2011 (surrendered September 30, 2012), Lease Amendment #3 dated September 28, 2011, Lease Amendment #4 dated February 6, 2012, Lease Amendment #5 dated July 25, 2012, Lease Amendment #6 dated December 18, 2012, Lease Amendment #7 dated June 14, 2013, Lease Amendment #8 dated June 14, 2013, Lease Amendment #9 dated September 3, 2013 and Lease Amendment #10 dated September 26, 2013 (collectively, the "Lease Agreement"), covering a total of approximately 13,916 square feet of Net Rentable Area located on Level Twelve (12) of One Fasken Center at 500 West Texas Avenue, Midland, Texas 79701 ("One Fasken Center"), under the following terms and conditions:

- 1. **LEASED PREMISES.** Effective August 1, 2014, Section 1.5 "Leased Premises" of the Lease Agreement shall be amended to add approximately 475 square feet of Net Rentable Area located on the twelfth (12<sup>th</sup>) floor of One Fasken Center as more fully diagramed on the floor plans attached hereto and made a part hereof as <a href="Exhibit">Exhibit</a> "B-2"; ("Suite 1235 Expansion Space"). The term "Leased Premises" shall hereinafter mean and include the Suite 1235 Expansion Space. The Leased Premises, with the Suite 1235 Expansion Space, will then consist of a total of approximately 14,391 square feet of Net Rentable Area, which represents 3.41% of the total Net Rentable Area of the Building, such total Net Rentable Area of the Building being 421,546 square feet. Lessor and Lessee acknowledge and agree that the aforesaid description of the size and square footage of the Leased Premises and the Building are an approximation, which the parties agree is reasonable and payments made thereupon are not subject to dispute.
- 2. **LEASE TERM.** The Lease Term for the Suite 1235 Expansion Space shall be for a period commencing on August 1, 2014, and expiring on May 31, 2016.
- 3. BASE YEAR. The Base Year for Operating Expenses and Tax Expenses for the Suite 1235 Expansion Space shall be the calendar year 2014.
- 4. **RENT.** The Base Rent for the Suite 1235 Expansion Space is as follows:

DEDIOD	ANNUA	L RATE PER SQ.	MONTHLY BASE
PERIOD		F1.	RENT
8/1/2014 - 5/31/2015	\$	29.00	\$ 1,147.92
6/1/2015 - 5/31/2016	\$	29.75	\$ 1,177.60

All monthly Base Rent for the Suite 1235 Expansion Space shall be paid to Lessor in advance and without demand, counterclaim or offset, on or before the first day of each calendar month.

5. **TENANT IMPROVEMENTS**. Lessee accepts the Suite 1235 Expansion Space on an "AS IS" basis, without any finish out allowance from Lessor to refurbish the Suite 1235 Expansion Space. Any alterations to the Suite 1235 Expansion Space shall be at Lessee's sole expense and responsibility.

- 6. PARKING. Effective August 1, 2014, Lessor agrees to provide one (1) additional parking spaces with respect to the Suite 1235 Expansion Space during the Term, in the designated areas, at the following rate per space per month plus applicable sales tax:

  1 @\$195.00 per space per month for Officer Reserved (Basement & Level One) 
  space may be limited, if available
  - 0 @ \$150.00 per space per month for Preferred Reserved (Level Two and above) space may be limited, if available

0 @ \$115.00 per space per month for General Unreserved

The monthly rates set forth in this Section 7 shall be adjusted annually during the Term to an amount equal to the prevailing market rates being charged in the Building for similar parking spaces. The parking spaces set forth in this Section 7 shall be for Lessee and/or Lessee's employees and Lessor shall have the right to assign parking space as conditions permit. However, Lessor shall not be required to police the use of these spaces. Lessor may make, modify and enforce rules and regulations relating to the parking of automobiles in the parking area(s), and Lessee shall abide thereby. Lessor shall not be liable to Lessee or Lessee's agents, servants, employees, customers, or invitees for damage to person or property caused by any act of omission or neglect of Lessee, and Lessee agrees to hold Lessor harmless from all claims for any such damage.

7. <u>ADDITIONAL RENT</u>. Section 2.3 "Operating Expenses" of the Original Lease Agreement is hereby deleted and the following substituted in lieu thereof:

# "2.3 <u>Additional Rent.</u>

- In addition to Base Rent, during each calendar year, or portion thereof, falling within the Extended Term, Lessee shall pay to Lessor as Additional Rent hereunder Lessee's Ratable Share of the amount by which (i) Operating Expenses (as defined below) for the applicable calendar year exceeds Operating Expenses for the Base Year, and (ii) Tax Expenses (as defined below) for the applicable calendar year exceeds Tax Expenses for the Base Year. Prior to January 1 of each calendar year during the Term, or as soon as practical thereafter, Lessor shall make a good faith estimate of Operating Expenses and Tax Expenses for the applicable full or partial calendar year and Lessee's Ratable Shares thereof. On or before the first day of each month during such calendar year, Lessee shall pay Lessor, as Additional Rent, a monthly installment equal to one-twelfth of Lessee's Ratable Share of (1) Lessor's estimate of the amount by which Operating Expenses for such calendar year will exceed Operating Expenses for the Base Year, and (2) Lessor's estimate of the amount by which Tax Expenses for such calendar year will exceed Tax Expenses for the Base Year. Lessor shall have the right from time to time during any such calendar year to reasonably revise the estimate of Operating Expenses and Tax Expenses for such year and provide Lessee with a revised statement therefor (provided, however, Lessor agrees that Lessor shall not issue a revised statement more than twice in any calendar year for Operating Expenses and twice in any calendar year for Tax Expenses), and thereafter the amount Lessee shall pay each month shall be based upon such revised estimate. If Lessor does not provide Lessee with an estimate of the Operating Expenses and/or Tax Expenses by January 1 of any calendar year, Lessee shall continue to pay a monthly installment based on the previous year's estimate until such time as Lessor provides Lessee with an estimate of Operating Expenses and/or Tax Expenses for the current year. Upon receipt of such current year's estimate, an adjustment shall be made for any month during the current year with respect to which Lessee paid monthly installments of Additional Rent based on the previous year's estimate. Lessee shall pay Lessor for any underpayment within thirty (30) days after Lessor's written demand. Any overpayment of Additional Rent shall, at Lessor's option, be refunded to Lessee or credited against the installments of Additional Rent next coming due under the Lease. Any amount paid by Lessee based on any estimate shall be subject to adjustment pursuant to subsection 2.3(b) below when actual Operating Expenses or actual Tax Expenses, as applicable, are determined.
- (b) As soon as is practical following the end of each calendar year during the Extended Term, Lessor shall furnish to Lessee a statement of Lessor's actual Operating Expenses and Tax Expenses for the previous calendar year. If for any calendar year the Additional Rent collected from Lessee for such calendar year, as a result of Lessor's estimate of Operating Expenses or Tax Expenses, is in excess of Lessee's Ratable Share of the amount by which Operating Expenses or Tax Expenses, as applicable, for such year exceeds Operating Expenses or Tax Expenses for the Base Year, then Lessor shall refund to Lessee any overpayment (or at Lessor's option apply such amount against Additional Rent due or to become

due hereunder). Likewise, Lessee shall pay to Lessor, within thirty (30) days after demand, any underpayment with respect to such calendar year whether or not the Lease has terminated prior to receipt by Lessee of a statement for such underpayment, it being understood that this clause shall survive the expiration or termination of the Lease."

8. **OPERATING EXPENSES**. Section 2.4 "<u>Definition of Operating Expenses</u>" of the Original Lease Agreement is hereby deleted and the following substituted in lieu thereof:

# "2.4 <u>Definition of Operating Expenses.</u>

- Operating Expenses. The term "Operating Expenses" means the following costs and expenses that are incurred, paid or are an obligation to (a) be paid by Lessor with respect to the management, operation, ownership, maintenance, insuring, servicing, and repairing of the Property, including, but not limited to: (a) insurance premiums and policy deductibles paid with respect to the Property, including fire and extended coverage insurance and liability insurance; (b) utilities and sales taxes and fees thereon, including, without limitation, water, power, heating, lighting, ventilation, sanitary sewer and air conditioning, but not including those utility charges actually and directly paid by Lessee or other lessees or occupants; (c) ad valorem taxes (or any tax hereafter imposed in lieu thereof) levied on the Premises, the Building, the Common Areas or any improvements thereon; (d) personal property taxes applicable to the Building or the Premises, but not personal property taxes applicable to the personal property or premises leased to other lessees, prospective lessees or other occupants; (e) any reasonable fees or costs incurred in connection with protesting any tax assessment; (f) janitorial and maintenance expenses, including without limitation: (i) janitorial services and janitorial supplies and other materials used in the operation and maintenance of all Common Areas; and (ii) the cost of maintenance and service agreements on equipment, window cleaning, landscaping, grounds maintenance, pest control, security, trash and snow removal, and other similar services or agreements; (g) management fees and expenses (or a charge equal to a customary management fee if Lessor provides its own management services); (h) costs of operating a property management office including reasonable rent and personnel; (i) wages, salaries and benefits of personnel at or below the level of building manager; (j) contract labor performing duties of the foregoing personnel; (k) the costs, including interest thereon, amortized over its useful life, of any improvement, including capital improvements (i) made by or on behalf of Lessor which is required under any laws, (ii) of the acquisition and installation of any device or equipment designed to improve the operating efficiency of any system or which is acquired to improve safety, (iii) the acquisition and installation of any device equipment or construction component, which represents a replacement of an item the repair and maintenance of which would otherwise included in Operating Expenses; (1) all services, supplies, repairs, replacements or other expenses associated with servicing, maintaining, managing and operating the Property, including, but not limited to the Building, systems of the Building (HVAC, elevators, life safety, plumbing and electrical), lobbies of the Building, garage, vehicular and pedestrian traffic areas and all other Common Areas; (m) wages and salaries of Lessor's employees engaged in the maintenance, operation, repair of the Building and providing services to the Building, including taxes, insurance and customary fringe benefits; (n) legal fees and accounting costs; (o) landscaping and security costs; (p) costs of operating and maintaining parking facilities; (q) all costs of business licenses and permits, including permits and licenses required for - equipment and systems in the Building; (r) all costs and expenses in connection with providing parking services and traffic control; and (s) all marketing and promotional efforts (including installation, removal and storage of such marketing and promotional materials) as are selected by Lessor or in which Lessor participates.
- (b) Tax Expenses. "Tax Expenses" and "Taxes" mean the total costs incurred for: (a) real and personal property taxes and assessments (including ad valorem and general or special assessments) levied on the Property and Lessor's and manager's personal property used in connection with the Property; (b) all franchise taxes and all sales, use and other taxes now or hereafter imposed by any governmental authority upon rent received by Lessor or revenue from the Building (specifically including, without limitation, the taxes imposed under Chapter 171 of the Texas Tax Code, commonly known as the "Texas Margin Tax", as said legislation may be amended or modified, together with any binding rules or regulations passed by the Comptroller of the State of Texas or other governmental body in connection therewith); (c) capital and place-of-business taxes; (d) taxes, assessments or fees in lieu pf the taxes described in this Section 2.4(c); and (e) all reasonable costs and fees incurred in connection with seeking reductions in or refunds in Taxes including, without limitation, any costs incurred by Lessor to challenge the tax valuation of the Building or the Property.
- (c) <u>Operating Expenses Exclusions.</u> Operating Expenses do <u>not</u> include: expenses for repairs, restoration or other work occasioned by fire, wind, the elements or other casualty to the extent they are covered by insurance proceeds; expenses incurred in leasing to or procuring of lessees; leasing commissions, advertising expenses and expenses for the renovating of space for new lessees; interest or principal payments on any mortgage or other indebtedness of Lessor; compensation paid to any employee of Lessor above the grade of property manager; any depreciation allowance or

expense; federal income taxes of Lessor; Operating Expenses which are the responsibility of Lessee or that portion of after-hours charges specifically attributable to increased utility costs as calculated by Lessor.

- (d) <u>Gross Up Adjustment</u>. If the Building is not at least ninety-five percent (95%) occupied as to the Rentable Area of the Building, in the aggregate, during any calendar year of the Extended Term or if Lessor is not supplying services to at least ninety-five percent (95%) of the Rentable Area of the Building at any time during any calendar year of the Extended Term, including the Base Year, actual Operating Expenses for purposes hereof shall be determined as if the Building have been ninety-five percent (95%) occupied and Lessor had been supplying services to ninety-five percent (95%) of the Rentable Area of the Building during such year."
- 9. **SUBORDINATION**. The following statement is hereby added at the end of Section 9.5(a) "Subordination" in the Original Lease Agreement:

"Notwithstanding the foregoing, at Lessor's option, Lessee's failure to deliver a certificate or instrument evidencing such subordination, non-disturbance and attornment shall constitute an immediate "Lessee Event of Default" (as defined in <u>Section 11.1</u> of the Lease), without further notice or an opportunity to cure, and Lessor shall be entitled to any remedies provided by this Lease, together with all other remedies allowed by law or equity."

10. ESTOPPEL CERTIFICATES. Section 9.6 "Estoppel Certificates" in the Original Lease Agreement is hereby amended as follows:

## "9.6 Estoppel Certificates.

Lessee shall, from time to time, within ten (10) business days after receipt of a request for same, execute, acknowledge, and deliver to Lessor an Estoppel Certificate in substantially the form attached as Exhibit "G". Lessee's failure to deliver such Estoppel Certificate within such ten (10) business day period shall be deemed to establish conclusively that this Lease is in full force and effect except as declared by Lessor, that Lessor is not in default of any of its obligations under this Lease, and that Lessor has not received more than one (1) month's rent in advance. In such event, Lessee shall be stopped from denying, and may not deny the truth of such facts. Notwithstanding the foregoing, at Lessor's option, Lessee's failure to deliver such statement shall constitute an immediate "Lessee Event of Default" (as defined in Section 11.1 of the Lease), without further notice or an opportunity to cure, and Lessor shall be entitled to any remedies provided by this Lease, together with all other remedies allowed by law or equity."

11. AMENDMENT. Section 16.2 "Amendment" of the Original Lease Agreement is hereby deleted and the following substituted in lieu thereof:

# "16.2 <u>Amendments</u>.

NO AMENDMENTS TO OR MODIFICATIONS OF OR WAIVERS UNDER THIS LEASE SHALL BE VALID OR BINDING UNLESS MADE IN A WRITING SIGNED BY BOTH PARTIES AND EXPRESSLY STATING THAT IT INTENDS TO AMEND OR MODIFY, OR WAIVE A RIGHT UNDER, THIS LEASE AND SPECIFYING THE PROVISION INTENDED TO BE AMENDED, MODIFIED OR WAIVED. ANY SUCH AMENDMENT, MODIFICATION OR WAIVER SHALL BE EFFECTIVE ONLY IN THE SPECIFIC INSTANCE AND FOR THE PURPOSE FOR WHICH IT WAS GIVEN."

12. **RATIFICATION**. Except as amended by this Lease Amendment #11, Lessor and Lessee do hereby ratify and affirm all of the terms, conditions and covenants of the Lease Agreement, as amended herein.

Witness the execution hereby this the <u>26th</u> day of <u>September</u> 2014, but to be effective as of the Effective Date.

LESSOR

FASKEN MIDLAND, LLC DIAMONDBACK E&P LLC

By: Haley-NWC Property

Management Co., LLC Its Authorized Agent

By: /s/ Wendell L. Brown By: /s/ Travis D. Stice

NameWendell L. BrownNameTravis D. SticeTitleV.P.TitlePresident & CEO

5

# EXHIBIT B-2

# Floor Plans for Suite 1235 Expansion Space

(See Attached)

Exhibit B-2

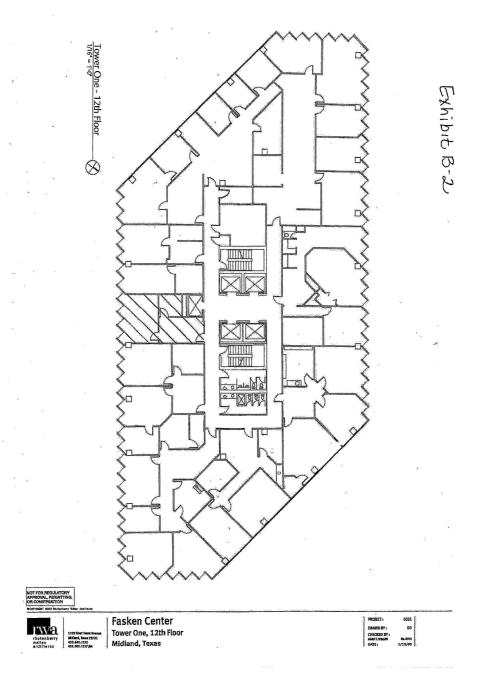


Exhibit B-2

## **LEASE AMENDMENT #12**

## DIAMONDBACK E & PLLC

FASKEN MIDLAND, LLC (hereinafter called "Lessor") and DIAMONDBACK E & P LLC, successor to Windsor Permian, LLC (hereinafter called "Lessee"), for good and valuable consideration the receipt of which is hereby acknowledged on October 23, 2014 (the "Effective Date"), do hereby amend that certain Lease Agreement dated April 19, 2011 (the "Original Lease Agreement"), as amended by Lease Amendment #1 dated June 6, 2011, Lease Amendment #2 dated August 5, 2011 (surrendered September 30, 2012), Lease Amendment #3 dated September 28, 2011, Lease Amendment #4 dated February 6, 2012, Lease Amendment #5 dated July 25, 2012, Lease Amendment #6 dated December 18, 2012, Lease Amendment #7 dated June 14, 2013, Lease Amendment #8 dated June 14, 2013, Lease Amendment #9 dated September 3, 2013, Lease Amendment #10 dated September 26, 2013, and Lease Amendment #11 dated September 26, 2014 (collectively, the "Lease Agreement"), covering a total of approximately 14,391 square feet of Net Rentable Area located on Level Twelve (12) of One Fasken Center at 500 West Texas Avenue, Midland, Texas 79701 ("One Fasken Center"), being a part of the Building consisting of 550 and 500 West Texas Avenue, Texas 79701 (the "Building"), under the following terms and conditions (the "Lease Amendment #12"):

- 1. **LEASED PREMISES.** As of the 14<sup>th</sup> Floor Commencement Date (as defined below) and subject to the terms and condition of this Lease Amendment # 12, Section 1.5 "Leased Premises" of the Lease Agreement shall be amended to add approximately 7,030 square feet of Net Rentable Area located on the fourteenth (14<sup>th</sup>) floor of One Fasken Center as more fully diagrammed on the floor plans attached hereto and made a part hereof as <u>Exhibit "B-3"</u> ("14<sup>th</sup> Floor Expansion Space"). Said 14<sup>th</sup> Floor Expansion Space is comprised of approximately 469 square feet of Net Rentable Area ("Suite 1435"), approximately 1,543 square feet of Net Rentable Area ("Suite 1450"), approximately 2,777 square feet of Net Rentable Area ("Suite 1460"), and approximately 2,741 square feet of Net Rentable Area ("Suite 1485"). The term "Leased Premises" shall hereinafter mean and include the 14<sup>th</sup> Floor Expansion Space. The Leased Premises, with the 14<sup>th</sup> Floor Expansion Space, will then consist of a total of approximately 21,421 square feet of Net Rentable Area, which represents 5.08% of the total Net Rentable Area of the Building, such total Net Rentable Area of the Building being 421,546 square feet. Lessor and Lessee acknowledge and agree that the aforesaid description of the size and square footage of the Leased Premises and the Building are an approximation, which the parties agree is reasonable and payments made thereupon are not subject to dispute.
- 2. <u>SUBJECT TO VACATING.</u> Lessor's obligation to tender possession of the 14<sup>th</sup> Floor Expansion Space hereunder is subject to the current tenant, Arabella Petroleum Company, LLC, vacating the entire 14<sup>th</sup> Floor Expansion Space on or before October 31, 2014; provided, however, that if the current tenant, Arabella Petroleum Company, LLC, does not vacate all of the 14<sup>th</sup> Floor Expansion Space within six (6) months from the Effective Date, Lessee or Lessor shall have the right to terminate this Lease Amendment #12 by delivery of written notice to the other within thirty (30) days after the aforesaid six (6) month period but prior to the date of actual delivery of the 14<sup>th</sup> Floor Expansion Space to Lessee.
- 3. **LEASE TERM.** The Lease Term for the 14th Floor Expansion Space shall be for a period commencing on the <u>later</u> of (a) the date that the entire 14<sup>th</sup> Floor Expansion Space is vacant and delivered to Lessee, or (b) November 1, 2014 (the "14<sup>th</sup> Floor Commencement Date"), and expiring on May 31, 2016.
- 4. BASE YEAR. The Base Year for Operating Expenses and Tax Expenses for the 14th Floor Expansion Space shall be the calendar year 2014.
- 5. **RENT.** The Base Rent for the 14<sup>th</sup> Floor Expansion Space is as follows:

	ANNUAL KAIE P	EK 5Q.	MONITEL DASE
PERIOD	FT.		RENT
14th Floor Commencement Date - 5/31/2015	\$	34.00 \$	19,918.33
6/1/2015 - 5/31/2016	\$	34.75 \$	20,357.71

All monthly Base Rent for the 14th Floor Expansion Space shall be paid to Lessor in advance and without demand, counterclaim or offset, on or before the first day of each calendar month.

6. **TENANT IMPROVEMENTS**. Lessee accepts the 14<sup>th</sup> Floor Expansion Space on an "AS IS" basis, without any finish out allowance from Lessor to refurbish the 14<sup>th</sup> Floor Expansion Space. Any alterations to the 14<sup>th</sup> Floor Expansion Space shall be at Lessee's sole expense and responsibility.

	Expansion S	pace during the Term, in	the designated areas, at the following ra	te per space per month plus applicable	sales tax	
	1	@\$195.00 per space p	oer month for Officer Reserved (Baseme	ent & Level One) -		
	space may b	e limited, if available				<del></del>
	0	@ \$150.00 per space	per month for Preferred Reserved (Leve	l Two and above) -		
	space may l	e limited, if available				
	15	@ \$115.00 per space	per month for General Unreserved			
	market rates and Lessor s make, modi- liable to Les	being charged in the Bui shall have the right to ass fy and enforce rules and a ssee or Lessee's agents, s	ction 7 shall be adjusted annually during for similar parking spaces. The page parking space as conditions permit. regulations relating to the parking of au ervants, employees, customers, or invisor harmless from all claims for any success.	rking spaces set forth in this <u>Section 7</u> However, Lessor shall not be required tomobiles in the parking area(s), and l tees for damage to person or property	shall be to to police Lessee sh	for Lessee and/or Lessee's employees the use of these spaces. Lessor may all abide thereby. Lessor shall not be
8. <b>RATIFICATION</b> . Except as amended by this Lease Amendment # 12, Lessor and Lessee do hereby ratify and affirm all of of the Lease Agreement, as amended herein.				m all of t	he terms, conditions and covenants	
	Witness the	execution of this Lease A	mendment # 12 as of the Effective Date			
LESSO	)R				LESSEI	3
FASKE	EN MIDLAN	D, LLC			DIAMO	NDBACK E&P LLC
By:	Haley-NW	C Property				
	J	ent Co., LLC				
	Its Author	zed Agent				
By:	/s/ Wendel	l L. Brown, Jr.			By:	/s/ Travis D. Stice
Name	Wendell L	. Brown, Jr.			Name	Travis D. Stice
Title	V.P.				Title	President & CEO

7. PARKING. Effective as of the 14th Floor Commencement Date, Lessor agrees to provide sixteen (16) additional parking spaces with respect to the 14th Floor

# **EXHIBIT B-3**

# Floor Plans for 14th Floor Expansion Space

(See Attached)

Exhibit B-3

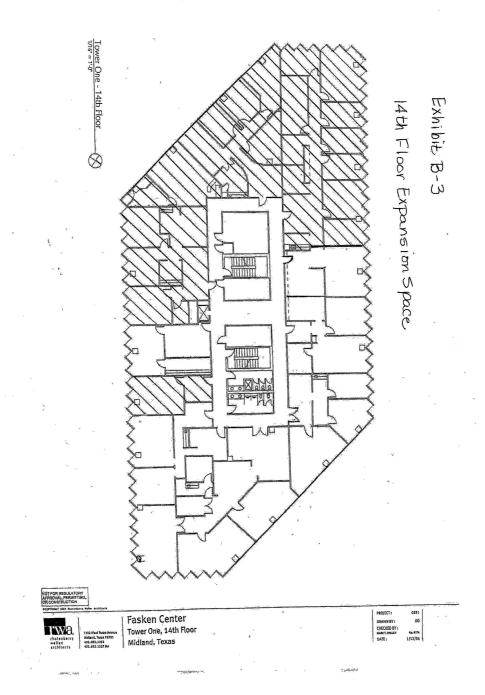


Exhibit B-3

## **LEASE AMENDMENT #13**

## DIAMONDBACK E & P LLC

FASKEN MIDLAND, LLC (hereinafter called "Lessor") and DIAMONDBACK E & P LLC, successor to Windsor Permian, LLC (hereinafter called "Lessee"), for good and valuable consideration the receipt of which is hereby acknowledged on October 30, 2014 (the "Effective Date"), do hereby amend that certain Lease Agreement dated April 19, 2011 (the "Original Lease Agreement"), as amended by Lease Amendment #1 dated June 6, 2011, Lease Amendment #2 dated August 5, 2011 (surrendered September 30, 2012), Lease Amendment #3 dated September 28, 2011, Lease Amendment #4 dated February 6, 2012, Lease Amendment #5 dated July 25, 2012, Lease Amendment #6 dated December 18, 2012, Lease Amendment #7 dated June 14, 2013, Lease Amendment #8 dated June 14, 2013, Lease Amendment #9 dated September 3, 2013, Lease Amendment #10 dated September 26, 2013, Lease Amendment #11 dated September 26, 2014, and Lease Amendment #12 dated October 23, 2014(collectively, the "Lease Agreement"), covering a total of approximately 21,421 square feet of Net Rentable Area located on Level Twelve (12) and Level Fourteen (14) of One Fasken Center at 500 West Texas Avenue, Midland, Texas 79701 ("One Fasken Center"), being a part of the Building consisting of 550 and 500 West Texas Avenue, Texas 79701 (the "Building"), under the following terms and conditions (the "Lease Amendment #13"):

- 1. **LEASED PREMISES.** As of the Suite 1420 Commencement Date (as defined below) and subject to the terms and condition of this Lease Amendment # 13, Section 1.5 "Leased Premises" of the Lease Agreement shall be amended to add approximately 2,729 square feet of Net Rentable Area located on the fourteenth (14<sup>th</sup>) floor of One Fasken Center as more fully diagrammed on the floor plans attached hereto and made a part hereof as <a href="Exhibit" "B-4" ("Suite 1420 Expansion Space")">Exhibit "B-4" ("Suite 1420 Expansion Space")</a>. The term "Leased Premises" shall hereinafter mean and include the Suite 1420 Expansion Suite. The Leased Premises, with the Suite 1420 Expansion Space, will then consist of a total of approximately 24,150 square feet of Net Rentable Area which represents 5.73% of the total Net Rentable Area of the Building, such total Net Rentable Area of the Building being 421,546 square feet. Lessor and Lessee acknowledge and agree that the aforesaid description of the size and square footage of the Leased Premises and the Building are an approximation, which the parties agree is reasonable and payments made thereupon are not subject to dispute.
- 2. **SUBJECT TO VACATING.** Lessor's obligation to tender possession of the Suite 1420 Expansion Space hereunder is subject to the current tenant, Arabella Petroleum Company, LLC, vacating the Suite 1420 Expansion Space on or before November 30, 2014; provided, however, that if the current tenant, Arabella Petroleum Company, LLC, does not vacate the Suite 1420 Expansion Space within six (6) months from the Effective Date, Lessee or Lessor shall have the right to terminate this Lease Amendment #13 by delivery of written notice to the other within thirty (30) days after the aforesaid six (6) month period but prior to the date of actual delivery of the Suite 1420 Expansion Space.
- 3. **LEASE TERM.** The Lease Term for the Suite 1420 Expansion Space shall be for a period commencing on the <u>later</u> of (a) the date that the Suite 1420 Expansion Space is vacant and delivered to Lessee, or (b) December 1, 2014 (the "Suite 1420 Commencement Date"), and expiring on May 31, 2016.
- 4. **BASE YEAR.** The Base Year for Operating Expenses and Tax Expenses for the Suite 1420 Expansion Space shall be the calendar year 2014.
- 5. **RENT.** The Base Rent for the Suite 1420 Expansion Space is as follows:

	ANNUAL RATE PER SQ.		MONTHLY BASE	
PERIOD	FT.		RENT	
Suite 1420 Commencement Date - 5/31/2015	\$	34.00 \$	7,732.17	
6/1/2015 - 5/31/2016	\$	34.75 \$	7,902.73	

All monthly Base Rent for the Suite 1420 Expansion Space shall be paid to Lessor in advance and without demand, counterclaim or offset, on or before the first day of each calendar month.

6. **TENANT IMPROVEMENTS**. Lessee accepts the Suite 1420 Expansion Space on an "AS IS" basis, without any finish out allowance from Lessor to refurbish the Suite 1420 Expansion Space. Any alterations to the Suite 1420 Expansion Space shall be at Lessee's sole expense and responsibility.

7. **RATIFICATION**. Except as amended by this Lease Amendment # 13, Lessor and Lessee do hereby ratify and affirm all of the terms, conditions and covenants of the Lease Agreement, as amended herein.

Witness the execution of this Lease Amendment # 13 as of the Effective Date.

LESSOR LESSEE

FASKEN MIDLAND, LLC DIAMONDBACK E&P LLC

By: Haley-NWC Property

Management Co., LLC Its Authorized Agent

By: /s/ Wendell L. Brown, Jr. By: /s/ Travis D. Stice

Name Wendell L. Brown, Jr. Name Travis D. Stice

Title V.P. Title President & CEO

# **EXHIBIT B-4**

# Floor Plans for Suite 1420 Expansion Space

(See Attached)

Exhibit B-4

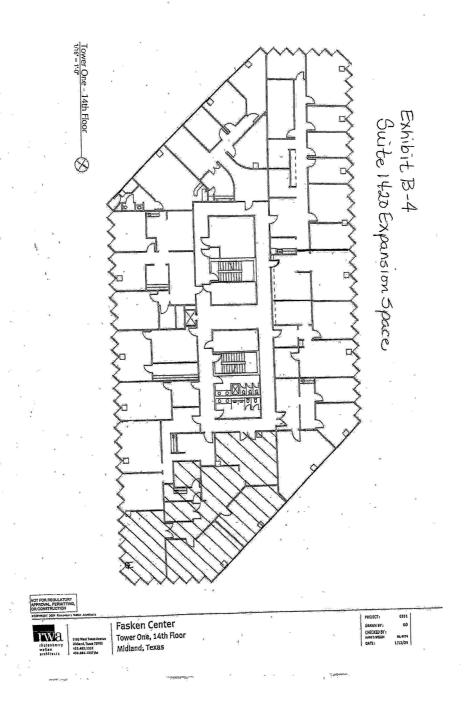


Exhibit B-4

## LEASE AMENDMENT #14 (TERM EXTENSION)

#### **DIAMONDBACK E & PLLC**

FASKEN MIDLAND, LLC (hereinafter called "Lessor") and DIAMONDBACK E & P LLC, successor to Windsor Permian, LLC (hereinafter called "Lessee"), for good and valuable consideration the receipt of which is hereby acknowledged on November 10, 2014 (the "Effective Date"), do hereby amend that certain Lease Agreement dated April 19, 2011 (the "Original Lease Agreement"), as amended by Lease Amendment #1 dated June 6, 2011, Lease Amendment #2 dated August 5, 2011 (surrendered September 30, 2012), Lease Amendment #3 dated September 28, 2011, Lease Amendment #4 dated February 6, 2012, Lease Amendment #5 dated July 25, 2012, Lease Amendment #6 dated December 18, 2012, Lease Amendment #7 dated June 14, 2013, Lease Amendment #8 dated June 14, 2013, Lease Amendment #9 dated September 3, 2013, Lease Amendment #10 dated September 26, 2013, Lease Amendment #11 dated September 26, 2014, Lease Amendment #12 dated October 23, 2014, and Lease Amendment #13 dated October 30, 2014 (collectively, the "Lease Agreement"), covering a total of approximately 24,150 square feet of Net Rentable Area located on Level Twelve (12) and Level Fourteen (14) (hereinafter, the "Entire Premises") of One Fasken Center at 500 West Texas Avenue, Midland, Texas 79701 ("One Fasken Center"), being a part of the Building consisting of 550 and 500 West Texas Avenue, Texas 79701 (the "Building"), under the following terms and conditions (the "Lease Amendment #14"):

- 1. **LEASE TERM.** The Lease Term for the Entire Premises is hereby extended for a period of ten (10) years to expire at 11:59pm, May 31, 2026, rather than its current expiration date of May 31, 2016. The ten (10) year Lease Term extension period from June 1, 2016, until May 31, 2026, is hereafter referred to as the "Lease Term Extension Period".
- BASE YEAR. During the Lease Term Extension Period, the Base Year for Operating Expenses and Tax Expenses for the Entire Premises shall be the calendar year 2016.

#### RENT.

(a) The Base Rent for the Entire Premises during the Lease Term Extension Period is as follows:

<u>PERIOD</u>	ANNUAL RATE F.	ER SQ.	_	THLY BASE RENT
6/1/2016 - 5/31/2017	\$	35.50	\$	71,443.75
6/1/2017 - 5/31/2018	\$	36.25	\$	72,953.13
6/1/2018 - 5/31/2019	\$	37.00	\$	74,462.50
6/1/2019 - 5/31/2020	\$	37.75	\$	75,971.87
6/1/2020 - 5/31/2021	\$	38.50	\$	77,481.25
6/1/2021 - 5/31/2022	\$	39.25	\$	78,990.62
6/1/2022 - 5/31/2023	\$	40.00	\$	80,500.00
6/1/2023 - 5/31/2024	\$	40.75	\$	82,009.37
6/1/2024 - 5/31/2025	\$	41.50	\$	83,518.75
6/1/2025 - 5/31/2026	\$	42.25	\$	85,028.13

- (b) All monthly Base Rent shall be paid to Lessor in advance and without demand, counterclaim or offset, on or before the first day of each calendar month.
- 4. **SECONDARY RIGHT OF FIRST REFUSAL.** Provided (i) there is no Lessee Event of Default under <u>Section11.1</u> of the Lease Agreement at the time Refusal Space is Available (as hereinafter defined), and (ii) Lessee has not subleased or assigned all or any part of the Leased Premises at the time Refusal Space is Available (as hereinafter defined), Lessee shall have a secondary and subordinate right of refusal to 7,300 rentable square feet on the l3<sup>th</sup> floor of One Fasken Center, also known as Suite 1300, currently leased by Parsley Energy, L.P. ("Refusal Space"), if Available, as hereinafter defined. As used herein, the Refusal Space is "Available" at the time in question if (a) Parsley Energy; L.P. is <u>not</u> leasing or occupying the Refusal Space, under any current or renewal term of the lease or any other agreement,

and (b) Gulf Coast Oil & Gas Company elects not to exercise its outstanding and valid first right of refusal to the same space ("First Right of Refusal").

If the Refusal Space is Available, Lessor shall deliver notice thereof to Lessee (a "Refusal Notice") setting forth (a) the anticipated commencement date of the lease of the Refusal Space ("Refusal Space Commencement Date"), (b) the term for the Refusal Space, which shall be co-terminus with the Lease Term Extension Period for the Premises; provided, however, if less than thirty-six (36) months remain in the Lease Term Extension Period upon the Refusal Space Commencement Date, the term for the Entire Premises shall be extended for a full thirty-six (36) months, (c) Lessee's proportionate share of the Operating Expenses and Taxes, (d) the Base Year for Operating Expenses and Tax Expenses for the Entire Premises and the Refusal Space, (e) provided that thirty-six (36) months remain in the Lease Term Extension Period, Lessor shall provide to Lessee an allowance in the amount of \$15.00 per rentable square foot toward the cost of performing leasehold improvements in the Refusal Space, which allowance shall be paid by Lessor to the contractors that perform the leasehold improvements in the Refusal Space, following receipt by Lessor of the following bills covering all labor and materials expended and final waivers of lien, and (d) the Base Rent for the Refusal Space, as hereinafter defined. The .Base Rent for the Refusal Space shall be the greater of: (i) the fair market value per square foot of the Refusal Space as reasonably determined by Lessor pursuant to current market conditions in the Building as of the date of the Refusal Notice, or (ii) Lessee's escalated annual rate per square foot of the Entire Premises as of the date of the Refusal Notice.

Within five (5) business days following Lessor's delivery of the Refusal Notice, Lessee shall in writing elect to either (a) lease the Refusal Space upon the terms set forth in the Refusal Notice, or (ii) refuse to lease the Refusal Space. If Lessee refuses to lease the Refusal Space, fails to timely elect to lease, or does not respond in any manner, Lessee's secondary right of refusal shall be terminated in its entirety and Lessor shall a right to lease all or any portion of Refusal Space to anyone it desires.

If Lessee elects to lease the Refusal Space upon the terms set forth in the Refusal Notice, Lessee and Lessor shall, within ten (10) business days thereafter, execute an amendment to the Lease Agreement to reflect the terms and conditions as set forth in the Refusal Notice.

RIGHT OF FIRST OFFER. Provided (i) there is no Lessee Event of Default under Section 11.1 of the Lease Agreement at the time Offer Space is Available (as hereinafter defined), and (ii) Lessee has not subleased or assigned all or any part of the Leased Premises at the time Offer Space is Available (as hereinafter defined), Lessee shall have a right of first offer to 7,714 rentable square feet on the 13<sup>th</sup> floor of One Fasken Center, also known as Suite 1320, currently leased by Gulf Coast Oil & Gas Company ("Offer Space"), if Available, as hereinafter defined. As used herein, the Offer Space is "Available" at the time in question if Gulf Coast Oil & Gas Company is not leasing or occupying the Offer Space, under any current or renewal term of the lease or any other agreement.

If the Offer Space is Available, Lessor shall deliver notice thereof to Lessee (a "Offer Notice") setting forth (a) the anticipated commencement date of the lease of the Offer Space ("Offer Space Commencement Date"), (b) the term for the Offer Space, which shall be co-terminus with the Lease Term Extension Period for the Premises; provided, however, if less than thirty-six (36) months remain in the Lease Term Extension Period upon the Offer Space Commencement Date, the term for the Entire Premises shall be extended for a full thirty-six (36) months, (c) Lessee's proportionate share of the Operating Expenses and Taxes, (d) the Base Year for Operating Expenses and Tax Expenses for the Entire Premises and the Offer Space, (e) provided that thirty six (36) months remain in the Lease Term Extension Period, Lessor shall provide to Lessee an allowance in the amount of \$15.00 per rentable square foot toward the cost of performing leasehold improvements in the Offer Space, which allowance shall be paid by Lessor to the contractors that perform the leasehold improvements in the Offer Space, following receipt by Lessor of the following bills covering all labor and materials expended and final waivers of lien, and (d) the Base Rent for the Offer Space, as hereinafter defined. The Base Rent for the Offer Space shall be the greater of: (i) the fair market value per square foot of the Offer Space as reasonably determined by Lessor pursuant to current market conditions in the Building as of the date of the Offer Notice, or (ii) Lessee's escalated annual rate per square foot of the Entire Space as of the date of the Offer Notice.

Within five (5) business days following Lessor's delivery of the Offer Notice, Lessee shall in writing elect to either (a) lease the Offer Space upon the terms set forth in the Offer Notice; or (ii) refuse to lease the Offer Space. If Lessee refuses to lease the Offer Space, fails to timely elect to lease, or does not respond in any manner, Lessee's right of first ofter shall be terminated in its entirety and Lessor shall have a right to lease all or any portion of Offer Space to anyone it desires.

If Lessee elects to lease the Offer Space upon the terms set forth in the Offer Notice, Lessee and Lessor shall, within ten (10) business days thereafter execute, an amendment to the Lease Agreement to reflect the terms and conditions as set forth in the Offer Notice.

6. **RATIFICATION**. Except as amended by this Lease Amendment #14, Lessor and Lessee do hereby ratify and affirm all of the terms, conditions and covenants of the Lease Agreement, as amended herein.

Witness the execution of this Lease Amendment #14 as of the dates below but to be effective as of the Effective Date.

LESSOR LESSEE

FASKEN MIDLAND, LLC DIAMONDBACK E&P LLC

By: Haley-NWC Property

Management Co., LLC
Its Authorized Agent

By: /s/ Wendell L. Brown, Jr. By: /s/ Travis D. Stice

Name: Wendell L. Brown, Jr. Name: Travis D. Stice

Title: V.P. Title: President & CEO

Date: 12-5-14 Date: 12-5-14

### LEASE AMENDMENT #15 (PARKING)

#### **DIAMONDBACK E & PLLC**

FASKEN MIDLAND, LLC (hereinafter called "Lessor") and DIAMONDBACK E & P LLC, successor to Windsor Permian, LLC (hereinafter called "Lessee"), for good and valuable consideration the receipt of which is hereby acknowledged on November 10, 2014 (the "Effective Date"), do hereby amend that certain Lease Agreement dated April 19, 2011 (the "Original Lease Agreement"), as amended by Lease Amendment #1 dated June 6, 2011, Lease Amendment #2 dated August 5, 2011 (surrendered September 30, 2012), Lease Amendment #3 dated September 28, 2011, Lease Amendment #4 dated February 6, 2012, Lease Amendment #5 dated July 25, 2012, Lease Amendment #6 dated December 18, 2012, Lease Amendment #7 dated June 14, 2013, Lease Amendment #8 dated June 14, 2013, Lease Amendment #9 dated September 3, 2013, Lease Amendment #10 dated September 26, 2013, Lease Amendment #11 dated September 26, 2014, Lease Amendment #12 dated October 23, 2014, Lease Amendment #13 dated October 30, 2014, and Lease Amendment #14 dated November 10, 2014 (collectively, the "Lease Agreement"), covering a total of approximately 24,150 square feet of Net Rentable Area located on Level Twelve (12) and Level Fourteen (14) (the "Leased Premises") of One Fasken Center at 500 West Texas Avenue, Midland, Texas 79701 ("One Fasken Center"), being a part of the Building consisting of 550 and 500 West Texas Avenue, Texas 79701 (the "Building"), under the following terms and conditions (the "Lease Amendment #15"):

	twende, windiand, rexas 75701 (One rasken Genter), being a part of the building consisting of 550 and 500 west rexas 78701 (the	/
ınder th	he following terms and conditions (the "Lease Amendment #15"):	
1	PARKING. Effective June 1, 2016, the provisions of Section 1.14 "Parking" in the Original Lease Agreement, and all the related references to "Pa	rking" in the
L.	Lease Amendments thereof, shall be deleted in their entirety and the following substituted in lieu thereof:	iikiiig iii tiit

"1.14 Parking. Lessor shall provide up to sixty-three (63) parking spaces during the Lease Term, in the designated areas, at the following rate per space per month

4 @\$195.00 per space per month for Executive Reserved (Basement) 
space may be limited, if available

3 @\$195.00 per space per month for Officer Reserved (Level One) 
space may be limited, if available

6 @\$150.00 per space per month for Preferred Reserved (Level Two and above) 
space may be limited, if available

50 @\$115.00 per space per month for General Unreserved

plus applicable sales tax:

The monthly rates set forth in this Section 1.14 shall be adjusted annually during the Lease Term of the Lease Agreement to an amount equal to the prevailing market rates being charged in the Building for similar parking spaces. The parking spaces set forth in this Section 1.14 shall be for Lessee and/or Lessee's employees and Lessor shall have the right to assign parking space as conditions permit. However, Lessor shall not be required to police the use of these spaces. Lessor may make, modify and enforce rules and regulations relating to the parking of automobiles in the parking area(s), and Lessee shall abide thereby. Lessor shall not be liable to Lessee or Lessee's agents, servants, employees, customers, or invitees for damage to person or property caused by any act of omission or neglect of Lessee, and Lessee agrees to hold Lessor harmless from all claims for any such damage."

2. **RATIFICATION**. Except as amended by this Lease Amendment # 15, Lessor and Lessee do hereby ratify and affirm all of the terms, conditions and covenants of the Lease Agreement, as amended herein.

Witness the execution of this Lease Amendment # 15 as of the dates below, but to be effective as of the Effective Date.

LESSEE

FASKEN MIDLAND, LLC DIAMONDBACK E&P LLC

By: Haley-NWC Property

Management Co., LLC Its Authorized Agent

By: /s/ Wendell L. Brown, Jr. By: /s/ Travis D. Stice

Name:Wendell L. Brown, Jr.Name:Travis D. SticeTitle:Vice PresidentTitle:President & CEO

Date: 2-3-15 Date: 1/30/15

#### **LEASE AMENDMENT #16**

#### DIAMONDBACK E & P LLC

### (Suite 1300 and Suite 1490)

FASKEN MIDLAND, LLC (hereinafter called "Lessor") and DIAMONDBACK E & P LLC, successor to Windsor Permian, LLC (hereinafter called "Lessee"), for good and valuable consideration the receipt of which is hereby acknowledged on April 1, 2015 (the "Effective Date"), do hereby amend that certain Lease Agreement dated April 19, 2011 (the "Original Lease Agreement"), as amended by Lease Amendment #1 dated June 6, 2011, Lease Amendment #2 dated August 5, 2011 (surrendered September 30, 2012), Lease Amendment #3 dated September 28, 2011, Lease Amendment #4 dated February 6, 2012, Lease Amendment #5 dated July 25, 2012, Lease Amendment #6 dated December 18, 2012, Lease Amendment #7 dated June 14, 2013, Lease Amendment #8 dated June 14, 2013, Lease Amendment #9 dated September 3, 2013, Lease Amendment #10 dated September 26, 2013, Lease Amendment #11 dated September 26, 2014, Lease Amendment #12 dated October 23, 2014, Lease Amendment #13 dated October 30, 2014, Lease Amendment #14 dated November 10, 2014, and Lease Amendment #15 dated November 10, 2015 (collectively, the "Lease Agreement"), covering a total of approximately 24,150 square feet of Net Rentable Area located on Level Twelve (12) and Level Fourteen (14) (hereinafter, the "Leased Premises") of One Fasken Center at 500 West Texas Avenue, Midland, Texas 79701 ("One Fasken Center"), being a part of the Building consisting of 550 and 500 West Texas Avenue, Texas 79701 (the "Buildings"), under the following terms and conditions (the "Lease Amendment #16"):

- LEASED PREMISES. Commencing on the Suite 1300/Suite1490 Commencement Date (as defined in Section 2 below), Section 1.5 "Leased Premises" of the Lease Agreement shall be amended to add (i) approximately 7,300 square feet of Net Rentable Area located on Level Thirteen (13) of One Fasken Center as more fully diagramed on the floor plans attached hereto and made a part hereof as Exhibit "B-5" (the "Suite 1300 Expansion Space"); and (ii) approximately 691 square feet of Net Rentable Area located on Level Fourteen (14) of One Fasken Center as more fully diagramed on the floor plans attached hereto and made a part hereof as Exhibit "B-6" (the "Suite 1490 Expansion Space"). Accordingly, as of the Suite 1300/Suite1490 Commencement Date, the term "Leased Premises" shall hereinafter mean and include the Suite 1300 Expansion Space and the Suite 1490 Expansion Space, will then consist of a total of approximately 32,141 square feet of Net Rentable Area, which represents 7.62% of the total Net Rentable Area of the Buildings ("Lessee's Ratable Share"), such total Net Rentable Area of the Buildings being 421,546 square feet. Lessee's Ratable Share may be adjusted during the Lease Term to reflect any increases or decreases in the Total Net Rentable Area of the Buildings. Lessor and Lessee acknowledge and agree that the aforesaid description of the size and square footage of the Leased Premises and the Buildings are an approximation, which the parties agree is reasonable and payments made thereupon are not subject to dispute.
- 2. **LEASE TERM.** The Lease Term for the Suite 1300 Expansion Space and the Suite 1490 Expansion Space shall be for a period commencing on the <u>later</u> of: (i) April 1, 2015, or (ii) the date that the Suite 1300 Expansion Space and the Suite 1490 Expansion Space are vacated and delivered to Lessee by the current Lessee, PARSLEY ENERGY, L.P. (the "**Suite 1300/Suite1490 Commencement Date**"), and expiring on May 31, 2026.
- 3. **SUBJECT TO VACATING.** Lessor's obligation to tender possession of the Suite 1300 Expansion Space and the Suite 1490 Expansion Space hereunder is subject to the current Lessee, PARSLEY ENERGY, L.P., vacating the Suite 1300 Expansion Space and the Suite 1490 Expansion Space on or before the Suite 1300/Suitel490 Commencement Date; provided, however, that if the current Lessee, PARSLEY ENERGY, L.P., does not vacate the Suite 1300 Expansion Space and the Suite 1490 Expansion Space within six (6) months of the Effective Date, either Lessee or Lessor shall have the right to terminate this Lease Amendment # 16 by delivery of written notice to the other within thirty (30) days after the aforesaid six (6) month period but prior to the date of actual delivery of the Suite 1300 Expansion Space and/or the Suite 1490 Expansion Space to Lessee.
- 4. **BASE YEAR.** The Base Year for Operating Expenses and Tax Expenses for the Suite 1300 Expansion Space and the Suite 1490 Expansion Space shall be the calendar year 2015.

5. **BASE RENT.** The Base Rent for the Suite 1300 Expansion Space and the Suite 1490 Expansion Space is as follows:

PERIOD	ANNUA	ANNUAL RATE PER SQ. FT.		MONTHLY BASE RENT	
Suite 1300/Suite 1490 Commencement Date - 5/31/2015	\$	34.00	\$	22,641.17	
6/1/2015 - 5/31/2016	\$	34.75	\$	23,140.60	
6/1/2016 - 5/31/2017	\$	35.50	\$	23,640.04	
6/1/2017 - 5/31/2018	\$	36.25	\$	24,139.48	
6/1/2018 - 5/31/2019	\$	37.00	\$	24,638.92	
6/1/2019 - 5/31/2020	\$	37.75	\$	25,138.35	
6/1/2020 - 5/31/2021	\$	38.50	\$	25,637.79	
6/1/2021 - 5/31/2022	\$	39.25	\$	26,137.23	
6/1/2022 - 5/31/2023	\$	40.00	\$	26,636.67	
6/1/2023 - 5/31/2024	\$	40.75	\$	27,136.10	
6/1/2024 - 5/31/2025	\$	41.50	\$	27,635.54	
6/1/2025 - 5/31/2026	\$	42.25	\$	28,134.98	

All monthly Base Rent for the Suite 1300 Expansion Space and the Suite 1490 Expansion Space shall be paid to Lessor in advance and without demand, counterclaim or offset, on or before the first (1st) day of each calendar month.

- 6. **PARKING.** Lessor shall provide seventeen (17) additional parking space(s) with respect to the Suite 1300 Expansion Space and the Suite 1490 Expansion Space during the Lease Term, in the designated area(s), at the following rate per space per month plus applicable sales tax:
  - 2 @ \$195.00 per space per month for Executive Reserved (Basement) -

space may be limited, if available

@ \$195.00 per space per month for Officer Reserved (Level One) -

space may be limited, if available

@ \$150.00 per space per month for Preferred Reserved (Level Two and above) -

space may be limited, if available

15 @ \$115.00 per space per month for General Unreserved

The monthly rates set forth in this Section 6 shall be adjusted annually during the Term to an amount equal to the prevailing market rates being charged in the Buildings for similar parking spaces. The parking spaces set forth in this Section 6 shall be for Lessee and/or Lessee's employees and Lessor shall have the right to assign parking space as conditions permit. However, Lessor shall not be required to police the use of these spaces. Lessor may make, modify and enforce rules and regulations relating to the parking of automobiles in the parking area(s), and Lessee shall abide thereby. Lessor shall not be liable to Lessee or Lessee's agents, servants, employees, customers, or invitees for damage to person or property caused by any act of omission or neglect of Lessee, and Lessee agrees to hold Lessor harmless from all claims for any such damage.

- 7. **LESSEE IMPROVEMENTS.** Lessee accepts the Suite 1300 Expansion Space and the Suite 1490 Expansion Space on an "AS IS" basis, without any obligation of Lessor to construct any improvements in the Suite 1300 Expansion Space and the Suite 1490 Expansion Space; however, Lessor will provide Lessee a construction allowance in the amount of One Hundred Nineteen Thousand Eight Hundred Sixty Five and 00/100 Dollars (\$119,865.00) to refurbish the Suite 1300 Expansion Space and the Suite 1490 Expansion Space to Lessee's specifications in accordance with the provisions of the Leasehold Improvements Agreement, which is attached hereto as <a href="Exhibit">Exhibit "D-1"</a> and incorporated herein.
- 8. **RATIFICATION**. Except as amended by this Lease Amendment # 16, Lessor and Lessee do hereby ratify and affirm all of the terms, conditions and covenants of the Lease Agreement, as amended herein.

Witness the execution hereby this Lease Amendment # 16 as of the Effective Date.

LESSOR LESSEE

FASKEN MIDLAND, LLC DIAMONDBACK E&P LLC

By: Haley-NWC Property

Management Co., LLC
Its Authorized Agent

By: /s/ Wendell L. Brown Jr. By: /s/ Travis D. Stice

Name Wendell L. Brown Jr. Name Travis D. Stice

Title Vice President Title President & CEO

# **EXHIBIT B-5**

# Floor Plans for Suite 1300 Expansion Space

(See Attached)

Exhibit B-5

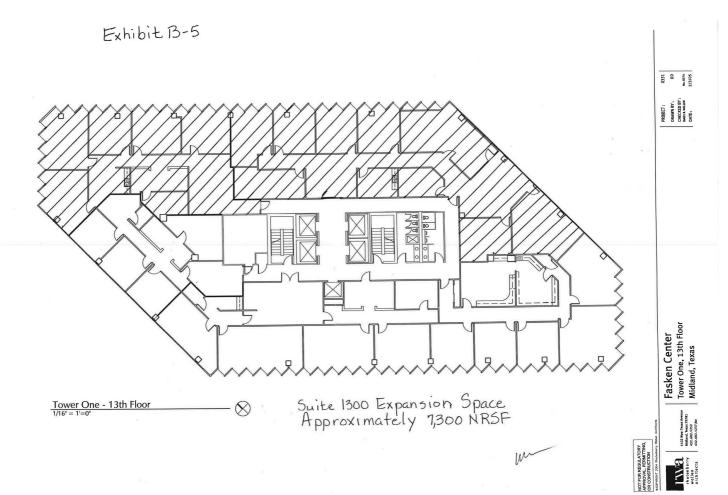


Exhibit B-5

# **EXHIBIT B-6**

# Floor Plans Suite 1490 Expansion Space

(See Attached)

Exhibit B-6

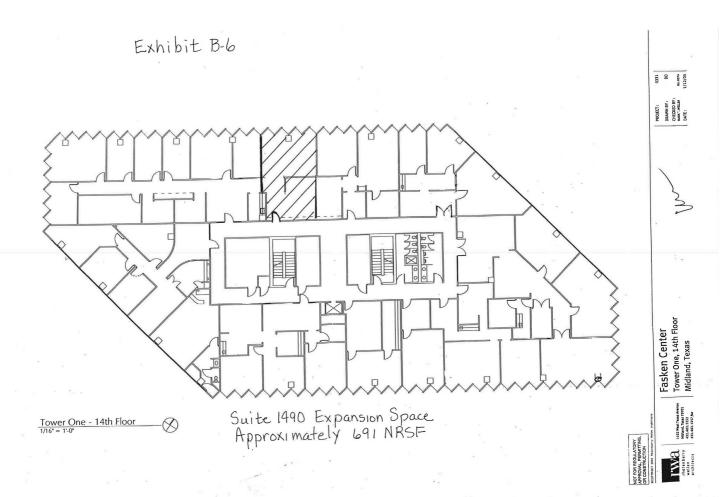


Exhibit B-6

#### LEASEHOLD IMPROVEMENTS AGREEMENT

#### (Suite 1300 and Suite 1490)

- 1. Following the delivery of possession of the Suite 1300 Expansion Space and the Suite 1490 Expansion Space to Lessee, Lessee shall have the right to refurbish the Suite 1300 Expansion Space and the Suite 1490 Expansion Space to Lessee's specifications (the "Lessee Improvements"), but only in accordance with the provisions of this Leasehold Improvements Agreement. Lessee and its contractors shall not have the right to perform Lessee Improvements in the Suite 1300 Expansion Space and the Suite 1490 Expansion Space unless and until Lessee has written approval by Lessor of (a) the final plans for the Lessee Improvements, (b) the contractors to be retained by Lessee to perform such Lessee Improvements, and (c) the insurance coverage obtained by Lessee and its contractors in connection with the Lessee Improvements. Lessee shall be responsible for all elements of the plans for the Lessee Improvements (including, without limitation, compliance with law, functionality of design, the structural integrity of the design, the configuration of the Suite 1300 Expansion Space and the Suite 1490 Expansion Space and the placement of Lessee's furniture, appliances and equipment), and Lessor's approval of such plans shall in no event relieve Lessee of the responsibility therefor. Lessor's approval of the contractors to perform the Lessee Improvements shall not be unreasonably withheld if any such general contractor (i) does not have trade references reasonably acceptable to Lessor, (ii) does not maintain insurance as required by Lessor, (iii) does not have the ability to be bonded for the work in an amount satisfactory to Lessor, (iv) does not provide current financial statements reasonably acceptable to Lessor, or (v) is not licensed as a contractor in the state and municipality in which the Leased Premises are located. Lessee acknowledges the foregoing is not intended to be an exclusive list of the reasons why Lessor may reasonably withhold its consent to a general contractor.
- 2. Promptly after obtaining Lessor's approval of the plans for the Lessee Improvements and before commencing construction of the Lessee Improvements, Lessee shall deliver to Lessor a reasonably detailed estimate of the cost of the Lessee Improvements. If the cost of the Lessee Improvements exceeds the Construction Allowance (hereinafter defined), Lessee shall be solely responsible for the difference. Lessee shall pay to Lessor, within ten (10) days after Lessor's written demand, a construction fee equal to five percent (5%) of the cost of the Lessee Improvements to compensate Lessor for reviewing the plans for the Lessee Improvements and for costs incurred by Lessor in facilitating completion of the Lessee Improvements. Lessor reserves the right to deduct such fee from the Construction Allowance.
- 3. Provided Lessee is not in default at the time of any request for payment, Lessor agrees to contribute up One Hundred Nineteen Thousand Eight Hundred Sixty Five and 00/100 Dollars (\$119,865.00) (the "Construction Allowance") toward the cost of performing the Lessee Improvements. The Construction Allowance may only be used for hard costs in connection with the Lessee Improvements. The Construction Allowance shall be paid to Lessee or, at Lessor's option, to the order of the general contractor that performed the Lessee Improvements, within thirty (30) days following receipt by Lessor of the following documentation (1) receipted bills covering all labor and materials expended and used in the Lessee Improvements; and (2) full and final waivers of lien. The Construction Allowance shall be disbursed in the amount reflected on the receipted bills meeting the requirements above. Notwithstanding anything herein to the contrary, Lessor shall not be obligated to disburse any portion of the Construction Allowance during the continuance of an uncured default under the Lease, and Lessor's obligation to disburse shall only resume when and if such default is cured. In no event shall the Construction Allowance be used for the purchase of equipment, furniture or other items of personal property of Lessee. In the event Lessee does not submit to Lessor a written request for payment of the entire Construction Allowance (together with all of the documents and certificates required for such payment) within twelve (12) months after the Suite 1300/Suite1490 Commencement Date, any portion of the Construction Allowance not disbursed to Lessee shall accrue to the sole benefit of Lessor, it being understood that Lessee shall not be entitled to any credit, abatement or other concession in connection therewith. In the event of Lessee's default at the time of any request for payment of the Construction Allowance, Lessor may withhold payment until Lessee's cure of the default.
- 4. Lessee shall be responsible for all applicable state sales or use taxes, if any, payable in connection with the Lessee Improvements and/or Construction Allowance.

- 5. In performing construction of Lessee Improvements, Lessee shall, with regard to the construction of Lessee Improvements, be bound by each and every term of the Lease Agreement. Without in any way limiting the foregoing provisions of this Paragraph 5, the following provisions shall be applicable to Lessee's obligation to construct Lessee Improvements:
  - (a) Lessee shall cause the Lessee Improvements to be constructed in accordance with the approved plans and all applicable laws, rules, regulations, ordinances and restrictive covenants and otherwise in a good and workmanlike manner.
  - (b) Lessee and each of Lessee's contractors shall comply with all rules and regulations for the Buildings.
  - (c) Prior to commencement of construction of Lessee Improvements, Lessee shall submit to Lessor a list setting forth the name of each of Lessee's contractors and the work that will be performed by each such contractor. Any approval by Lessor of any of Lessee's contractors shall not in any way be construed as or constitute a representation by or warranty of Lessor as to the abilities of the contractor.
  - (d) Lessee shall cause each of Lessee's contractors to deliver Lessor sufficient evidence (which shall include, without limitation, certificates of insurance naming Lessor and Manager as additional insureds) that such contractor is covered under such workmen's compensation, (or statutorily permitted waiver thereof), commercial general liability and property damage insurance as Lessor may reasonably request for its protection. All such evidence of insurance must be submitted to and approved by Lessor prior to commencement of construction of Lessee Improvements.
  - (e) Prior to the execution of the construction contract for the construction of Lessee Improvements, Lessee shall submit the proposed form thereof to Lessor for Lessor's review and acceptance. Such contract shall, without in any way limiting Lessor's right to approve the form of such contract, (i) require the contractor to waive all contractual, statutory and constitutional liens against the Leased Premises, the Buildings and the Property as a condition to receipt of any payments thereunder, (ii) require the contractor to conform to the Building Rules and Agreed Regulations and any Building rules applicable to contractors performing work in the Buildings, (iii) require the contractor to deliver the certificates of insurance (and such other evidence of insurance as is required by Lessor) referred to above, (iv) recognize that Lessor is a third party beneficiary with respect to all warranties (implied or expressed) under the contract or otherwise applicable to Lessee Improvements at law or in equity, and as a third party beneficiary, Lessor shall have the absolute right (but not the obligation) to enforce each and every such warranty, (v) require the contractor to complete construction of Lessee Improvements on or prior to the Suite 1300/Suite1490 Commencement Date, and (vi) require the contractor to work in harmony and cooperate with each other contractor performing work in the Suite 1300 Expansion Space and the Suite 1490 Expansion Space.
  - (f) Prior to commencement of construction of Lessee Improvements (including, without limitation, demolition of any existing improvements to allow for the construction of Lessee Improvements), the final plans will, if required by applicable laws, be approved by the appropriate governmental agency and all notices required to be given to any governmental agency shall have been given in a timely manner. In addition to obtaining all required approvals and permits, the final plans for any portion of the Lessee Improvements which may affect the structural integrity of the Buildings, must be stamped by a structural engineer approved by Lessor, and such final plans must contain a certification that such alterations will not adversely affect the structural integrity of the Buildings.
  - (g) All materials used in the construction of Lessee Improvements shall be new and first-class quality (other than materials located in the Suite 1300 Expansion Space and the Suite 1490 Expansion Space on the Effective Date of Lease Amendment # 16). All doors, light fixtures, ceiling tiles and other improvements in the Suite 1300 Expansion Space and the Suite 1490 Expansion Space having building standard specifications shall comply with such specifications.
  - (h) Lessee shall maintain the Suite 1300 Expansion Space and the Suite 1490 Expansion Space and the surrounding areas in a clean and orderly condition during construction. Lessee will cause Lessee's

contractors to promptly remove from the Buildings, by use of their own trash containers, all rubbish, dirt, debris and flammable waste, as well as all unused construction materials, equipment, shipping containers and packaging generated by Lessee Improvements; neither Lessee nor Lessee's contractors shall be permitted to deposit any such materials in Lessor's trash containers or elsewhere in the Buildings storage of construction materials, tools, equipment and debris shall be confined within the Suite 1300 Expansion Space and the Suite 1490 Expansion Space.

- (i) Lessor shall not be liable for any injury, loss or damage to any of Lessee Improvements or other installations.
- (j) Lessee shall indemnify and hold harmless Lessor from and against any and all costs, expenses, claims, liabilities and causes of action arising out of or in connection with work performed by or on behalf of Lessee or Lessee's contractors.
- (k) Notwithstanding the fact that Lessor shall be a third party beneficiary of any and all warranties under the contract for construction of Lessee Improvements and any and all warranties applicable to Lessee Improvements at law or in equity, Lessor shall in no way be responsible for the function and/or maintenance of Lessee Improvements.
- (l) Lessee's general contractor shall obtain a payment and performance bond reasonably acceptable to Lessor covering the construction of Lessee Improvements.
- 6. Lessee accepts the Leased Premises in its "AS-IS" condition and configuration, without representation or warranty by Lessor or anyone acting on Lessor's behalf, it being agreed that Lessor shall not be required to perform any work or incur any costs in connection with the construction or demolition of any improvements in the Suite 1300 Expansion Space and the Suite 1490 Expansion Space, except as provided above with respect to payment of the Construction Allowance.
- 7. This Leasehold Improvements Agreement shall not be applicable to any additional space added to the Leased Premises at any time after the Effective Date of Lease Amendment #16, whether by any options under the Lease Agreement or otherwise, or to any portion of the Leased Premises or any additions to the Leased Premises in the event of a renewal or extension of the Term, whether by any options under the Lease Agreement or otherwise, unless expressly so provided in the Lease Agreement or any amendment or supplement to the Lease Amendment # 16. All capitalized terms used in this Leasehold Improvements Agreement but not defined herein shall have the same meanings ascribed to such terms in the Lease Agreement.

#### **LEASE AMENDMENT #17**

#### DIAMONDBACK E & P LLC

(Suite 1320)

FASKEN MIDLAND, LLC (hereinafter called "Lessor") and DIAMONDBACK E & P LLC, successor to Windsor Permian, LLC (hereinafter called "Lessee"), for good and valuable consideration the receipt of which is hereby acknowledged on April 1, 2015 (the "Effective Date"), do hereby amend that certain Lease Agreement dated April 19, 2011, as amended by Lease Amendment #1 dated June 6, 2011, Lease Amendment #2 dated August 5, 2011 (surrendered September 30, 2012), Lease Amendment #3 dated September 28, 2011, Lease Amendment #4 dated February 6, 2012, Lease Amendment #5 dated July 25, 2012, Lease Amendment #6 dated December 18, 2012, Lease Amendment #7 dated June 14, 2013, Lease Amendment #8 dated June 14, 2013, Lease Amendment #9 dated September 3, 2013, Lease Amendment #10 dated September 26, 2013, Lease Amendment #11 dated September 26, 2014, Lease Amendment #12 dated October 23, 2014, Lease Amendment #13 dated October 30, 2014, Lease Amendment #14 dated November 10, 2014, Lease Amendment #15 dated November 10, 2015, and Lease Amendment #16 dated April 1, 2015 (collectively, the "Lease Agreement"), covering a total of approximately 32,141 square feet of Net Rentable Area located on Levels Twelve (12), Thirteen (13), Level Fourteen (14) (the "Leased Premises") of One Fasken Center at 500 West Texas Avenue, Midland, Texas 79701 ("One Fasken Center"), being a part of the property consisting of 550 and 500 West Texas Avenue, Texas 79701 (the "Buildings"), under the following terms and conditions (the "Lease Amendment #17"):

- 1. **LEASED PREMISES.** Commencing on the Suite 1320 Commencement Date (as defined in Section 2 below), Section 1.5 "Leased Premises" of the Lease Agreement shall be amended to add (i) approximately 7,714 square feet of Net Rentable Area located on Level Thirteen (13) of One Fasken Center as more fully diagramed on the floor plans attached hereto and made a part hereof as <a href="Exhibit"/B-7"">Exhibit "B-7"</a> (the "Suite 1320 Expansion Space"). Accordingly, as of the Suite 1320 Commencement Date, the term "Leased Premises" shall hereinafter mean and include the Suite 1320 Expansion Space. The Leased Premises, with the Suite 1320 Expansion Space, will then consist of a total of approximately 39,855 square feet of Net Rentable Area, which represents 9.45% of the total Net Rentable Area of the Buildings ("Lessee's Ratable Share"), such total Net Rentable Area of the Buildings being 421,546 square feet. Lessee's Ratable Share may be adjusted during the Lease Term to reflect any increases or decreases in the Total Net Rentable Area of the Buildings. Lessor and Lessee acknowledge and agree that the aforesaid description of the size and square footage of the Leased Premises and the Buildings are an approximation, which the parties agree is reasonable and payments made thereupon are not subject to dispute.
- 2. **LEASE TERM.** The Lease Term for the Suite 1320 Expansion Space shall be for a period commencing on the <u>later</u> of: (i) October 1, 2015, or (ii) the date that the Suite 1320 Expansion Space is vacated and delivered to Lessee by the current Lessee, Gulf Coast Oil & Gas Co. (the "Suite 1320 Commencement Date"), and expiring on May 31, 2026.
- 3. <u>SUBJECT TO VACATING</u>, Lessor's obligation to tender possession of the Suite 1320 Expansion Space hereunder is subject to the current Lessee, Gulf Coast Oil & Gas Co., vacating and delivering the Suite 1320 Expansion Space. Accordingly, if the current Lessee, Gulf Coast Oil & Gas Co. does not vacate and deliver the Suite 1320 Expansion Space prior to April 1, 2016, either Lessee or Lessor shall have the right to terminate this Lease Amendment # 17 by delivery of written notice to the other party prior to April 30, 2016, but in no event later than the date of actual delivery of the Suite 1320 Expansion Space to Lessee.
- 4. **BASE YEAR.** The Base Year for Operating Expenses and Tax Expenses for the Suite 1320 Expansion Space shall be the calendar year 2015.

5. **BASE RENT.** The Base Rent for the Suite 1320 Expansion Space is as follows:

PERIOD	ANNUAL RATE PER SQ. FT.		ľ	MONTHLY BASE RENT	
Suite 1320 Commencement Date - 5/31/2016	\$	34.75	\$	22,338.46	
6/1/2016 - 5/31/2017	\$	35.50	\$	22,820.58	
6/1/2017 - 5/31/2018	\$	36.25	\$	23,302.71	
6/1/2018 - 5/31/2019	\$	37.00	\$	23,784.83	
6/1/2019 - 5/31/2020	\$	37.75	\$	24,266.96	
6/1/2020 - 5/31/2021	\$	38.50	\$	24,749.08	
6/1/2021 - 5/31/2022	\$	39.25	\$	25,231.21	
6/1/2022 - 5/31/2023	\$	40.00	\$	25,713.33	
6/1/2023 - 5/31/2024	\$	40.75	\$	26,195.46	
6/1/2024 - 5/31/2025	\$	41.50	\$	26,677.58	
6/1/2025 - 5/31/2026	\$	42.25	\$	27,159.71	

All monthly Base Rent for the Suite 1320 Expansion Space shall be paid to Lessor in advance and without demand, counterclaim or offset, on or before the first (1st) day of each calendar month.

- 6. **PARKING**. Lessor shall provide up to six (6) additional parking space(s) with respect to the Suite 1320 Expansion Space during the Lease Term, in the designated area(s), at the following rate per space per month plus applicable sales tax:
  - 2 @ \$195.00 per space per month for Executive Reserved (Basement) -

space may be limited, if available

2 @ \$195.00 per space per month for Officer Reserved (Level One) -

space may be limited, if available

2 @ \$150.00 per space per month for Preferred Reserved (Level Two and above) -

space may be limited, if available

2 @ \$115.00 per space per month for General Unreserved

The monthly rates set forth in this Section 6 shall be adjusted annually during the Lease Term of the Lease Agreement to an amount equal to the prevailing market rates being charged in the Buildings for similar parking spaces. The parking spaces set forth in this Section 6 shall be for Lessee and/or Lessee's employees and Lessor shall have the right to assign parking space as conditions permit. However, Lessor shall not be required to police the use of these spaces. Lessor may make, modify and enforce rules and regulations relating to the parking of automobiles in the parking area(s), and Lessee shall abide thereby. Lessor shall not be liable to Lessee or Lessee's agents, servants, employees, customers, or invitees for damage to person or property caused by any act of omission or neglect of Lessee, and Lessee agrees to hold Lessor harmless from all claims for any such damage.

- 7. **LESSEE IMPROVEMENTS**. Lessee accepts the Suite 1320 Expansion Space on an "AS IS" basis, without any obligation of Lessor to construct any improvements in the Suite 1320 Expansion Space; however, Lessor will provide Lessee a Construction Allowance in the amount of One Hundred Fifteen Thousand Seven Hundred Ten and 00/100 Dollars (\$115,710.00) to refurbish the Suite 1320 Expansion Space to Lessee's specifications in accordance with the provisions of the Leasehold Improvements Agreement, which is attached hereto as Exhibit "D-2" and incorporated herein.
- 8. **RATIFICATION**. Except as amended by this Lease Amendment # 17, Lessor and Lessee do hereby ratify and affirm all of the terms, conditions and covenants of the Lease Agreement, as amended herein.

LESSOR

FASKEN MIDLAND, LLC DIAMONDBACK E&P LLC

By: Haley-NWC Property

Management Co., LLC Its Authorized Agent

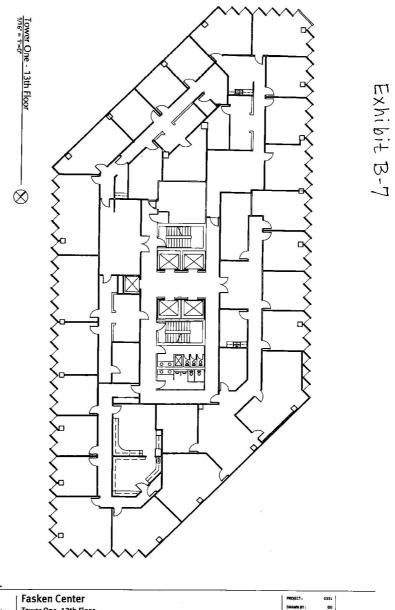
By: /s/ Wendell L. Brown Jr. By: /s/ Travis D. Stice

Name Wendell L. Brown Jr. Name Travis D. Stice

Title Vice President Title President & CEO

# EXHIBIT B-7

Floor Plans for Suite 1320 Expansion Space



NOT FOR REGULATORY APPROVAL, PERMITTING, OR CONSTRUCTION

rhotenberry wellan architects 1102 West Total Areas Midland, Total 79701 432,642,1252 432,642,1257 file Fasken Center Tower One, 13th Floor Midland, Texas

PROJECT: 0331

DRAWN BY: DD

CHECKED BY:
MARET: WELLEN Mn. 8374

DAYE: 2/3/05

#### Exhibit D-2 LEASEHOLD IMPROVEMENTS AGREEMENT

### (Suite 1320 Expansion Space)

- 1. Following the delivery of possession of the Suite 1320 Expansion Space to Lessee, Lessee shall have the right to refurbish the Suite 1320 Expansion Space to Lessee's specifications (the "Lessee Improvements"), but only in accordance with the provisions of this Leasehold Improvements Agreement. Lessee and its contractors shall not have the right to perform Lessee Improvements in the Suite 1320 Expansion Space unless and until Lessee has written approval by Lessor of (a) the final plans for the Lessee Improvements, (b) the contractors to be retained by Lessee to perform such Lessee Improvements, and (c) the insurance coverage obtained by Lessee and its contractors in connection with the Lessee Improvements. Lessee shall be responsible for all elements of the plans for the Lessee Improvements (including, without limitation, compliance with law, functionality of design, the structural integrity of the design, the configuration of the Suite 1320 Expansion Space and the placement of Lessee's furniture, appliances and equipment), and Lessor's approval of such plans shall in no event relieve Lessee of the responsibility therefor. Lessor's approval of the contractors to perform the Lessee Improvements shall not be unreasonably withheld. Lessor's approval of the general contractor to perform the Lessee Improvements shall not be considered to be unreasonably withheld if any such general contractor (i) does not have trade references reasonably acceptable to Lessor, (ii) does not maintain insurance as required by Lessor, (iii) does not have the ability to be bonded for the work in an amount satisfactory to Lessor, (iv) does not provide current financial statements reasonably acceptable to Lessor, or (v) is not licensed as a contractor in the state and municipality in which the Leased Premises are located. Lessee acknowledges the foregoing is not intended to be an exclusive list of the reasons why Lessor may reasonably withhold its consent to a general contractor.
- 2. Promptly after obtaining Lessor's approval of the plans for the Lessee Improvements and before commencing construction of the Lessee Improvements, Lessee shall deliver to Lessor a reasonably detailed estimate of the cost of the Lessee Improvements. If the cost of the Lessee Improvements exceeds the Construction Allowance (hereinafter defined), Lessee shall be solely responsible for the difference. Lessee shall pay to Lessor, within ten (10) days after Lessor's written demand, a construction fee equal to five percent (5%) of the cost of the Lessee Improvements to compensate Lessor for reviewing the plans for the Lessee Improvements and for costs incurred by Lessor in facilitating completion of the Lessee Improvements. Lessor reserves the right to deduct such fee from the Construction Allowance.
- 3. Provided Lessee is not in default at the time of any request for payment, Lessor agrees to contribute up One Hundred Fifteen Thousand Seven Hundred Ten and 00/100 Dollars (\$115,710.00) (the "Construction Allowance") toward the cost of performing the Lessee Improvements. The Construction Allowance may only be used for hard costs in connection with the Lessee Improvements. The Construction Allowance shall be paid to Lessee or, at Lessor's option, to the order of the general contractor that performed the Lessee Improvements, within thirty (30) days following receipt by Lessor of the following documentation (1) receipted bills covering all labor and materials expended and used in the Lessee Improvements; and (2) full and final waivers of lien. The Construction Allowance shall be disbursed in the amount reflected on the receipted bills meeting the requirements above. Notwithstanding anything herein to the contrary, Lessor shall not be obligated to disburse any portion of the Construction Allowance during the continuance of an uncured default under the Lease, and Lessor's obligation to disburse shall only resume when and if such default is cured. In no event shall the Construction Allowance be used for the purchase of equipment, furniture or other items of personal property of Lessee. In the event Lessee does not submit to Lessor a written request for payment of the entire Construction Allowance (together with all of the documents and certificates required for such payment) within six (6) months after the Suite 1320 Commencement Date, any portion of the Construction Allowance not disbursed to Lessee shall accrue to the sole benefit of Lessor, it being understood that Lessee shall not be entitled to any credit, abatement or other concession in connection therewith. In the event of Lessee's default at the time of any request for payment of the Construction Allowance, Lessor may withhold payment until Lessee's cure of the default.
- 4. Lessee shall be responsible for all applicable state sales or use taxes, if any, payable in connection with the Lessee Improvements and/or Construction Allowance.
- 5. In performing construction of Lessee Improvements, Lessee shall, with regard to the construction of Lessee Improvements, be bound by each and every term of the Lease Agreement. Without in any way limiting the foregoing provisions of this Paragraph 5, the following provisions shall be applicable to Lessee's obligation to construct Lessee Improvements:
  - (a) Lessee shall cause the Lessee Improvements to be constructed in accordance with the approved plans and all applicable laws, rules, regulations, ordinances and restrictive covenants and otherwise in a good and workmanlike manner.

- (b) Lessee and each of Lessee's contractors shall comply with all rules and regulations for the Buildings.
- (c) Prior to commencement of construction of Lessee Improvements, Lessee shall submit to Lessor a list setting forth the name of each of Lessee's contractors and the work that will be performed by each such contractor. Any approval by Lessor of any of Lessee's contractors shall not in any way be construed as or constitute a representation by or warranty of Lessor as to the abilities of the contractor.
- (d) Lessee shall cause each of Lessee's contractors to deliver Lessor sufficient evidence (which shall include, without limitation, certificates of insurance naming Lessor and Manager as additional insureds) that such contractor is covered under such workmen's compensation, (or statutorily permitted waiver thereof), commercial general liability and property damage insurance as Lessor may reasonably request for its protection. All such evidence of insurance must be submitted to and approved by Lessor prior to commencement of construction of Lessee Improvements.
- (e) Prior to the execution of the construction contract for the construction of Lessee Improvements, Lessee shall submit the proposed form thereof to Lessor for Lessor's review and acceptance. Such contract shall, without in any way limiting Lessor's right to approve the form of such contract, (i)require the contractor to waive all contractual, statutory and constitutional liens against the Leased Premises, the Buildings and the Property as a condition to receipt of any payments thereunder, (ii) require the contractor to conform to the Building Rules and Agreed Regulations and any Building rules applicable to contractors performing work in the Buildings, (iii) require the contractor to deliver the certificates of insurance (and such other evidence of insurance as is required by Lessor) referred to above, (iv) recognize that Lessor is a third party beneficiary with respect to all warranties (implied or expressed) under the contract or otherwise applicable to Lessee Improvements at law or in equity, and as a third party beneficiary, Lessor shall have the absolute right (but not the obligation) to enforce each and every such warranty, (v) require the contractor to complete construction of Lessee Improvements on or prior to the Suite 1320 Commencement Date, and (vi) require the contractor to work in harmony and cooperate with each other contractor performing work in the Suite 1320 Expansion Space.
- (f) Prior to commencement of construction of Lessee Improvements (including, without limitation, demolition of any existing improvements to allow for the construction of Lessee Improvements), the final plans will, if required by applicable laws, be approved by the appropriate governmental agency and all notices required to be given to any governmental agency shall have been given in a timely manner. In addition to obtaining all required approvals and permits, the final plans for any portion of the Lessee Improvements which may affect the structural integrity of the Buildings, must be stamped by a structural engineer approved by Lessor, and such final plans must contain a certification that such alterations will not adversely affect the structural integrity of the Buildings.
- (g) All materials used in the construction of Lessee Improvements shall be new and first class quality (other than materials located in the Suite 1320 Expansion Space on the Effective Date of Lease Amendment # 17). All doors, light fixtures, ceiling tiles and other improvements in the Suite 1320 Expansion Space having building standard specifications shall comply with such specifications.
- (h) Lessee shall maintain the Suite 1320 Expansion Space and the surrounding areas in a clean and orderly condition during construction. Lessee will cause Lessee's contractors to promptly remove from the Buildings, by use of their own trash containers, all rubbish, dirt, debris and flammable waste, as well as all unused construction materials, equipment, shipping containers and packaging generated by Lessee Improvements; neither Lessee nor Lessee's contractors shall be permitted to deposit any such materials in Lessor's trash containers or elsewhere in the Buildings storage of construction materials, tools, equipment and debris shall be confined within the Suite 1320 Expansion Space.
- (i) Lessor shall not be liable for any injury, loss or damage to any of Lessee Improvements or other installations.
- (j) Lessee shall indemnify and hold harmless Lessor from and against any and all costs, expenses, claims, liabilities and causes of action arising out of or in connection with work performed by or on behalf of Lessee or Lessee's contractors.

- (k) Notwithstanding the fact that Lessor shall be a third party beneficiary of any and all warranties under the contract for construction of Lessee Improvements and any and all warranties applicable to Lessee Improvements at law or in equity, Lessor shall in no way be responsible for the function and/or maintenance of Lessee Improvements.
- (I) Lessee's general contractor shall obtain a payment and performance bond reasonably acceptable to Lessor covering the construction of Lessee Improvements.
- 6. Lessee accepts the Leased Premises in its "AS-IS" condition and configuration, without representation or warranty by Lessor or anyone acting on Lessor's behalf, it being agreed that Lessor shall not be required to perform any work or incur any costs in connection with the construction or demolition of any improvements in the Suite 1320 Expansion Space, except as provided above with respect to payment of the Construction Allowance.
- 7. This Leasehold Improvements Agreement shall not be applicable to any additional space added to the Leased Premises at any time after the Effective Date of Lease Amendment # 17, whether by any options under the Lease Agreement or otherwise, or to any portion of the Leased Premises or any additions to the Leased Premises in the event of a renewal or extension of the Term, whether by any options under the Lease Agreement or otherwise, unless expressly so provided in the Lease Agreement or any amendment or supplement to the Lease Amendment # 17. All capitalized terms used in this Leasehold Improvements Agreement but not defined herein shall have the same meanings ascribed to such terms in the Lease Agreement.

#### CERTIFICATION

#### I, Travis D. Stice, certify that:

- 1. I have reviewed this Quarterly Report on Form 10-Q of Diamondback Energy, Inc.
- 2. Based on my knowledge, this report does not contain any untrue statement of a material fact or omit to state a material fact necessary to make the statements made, in light of the circumstances under which such statements were made, not misleading with respect to the period covered by this report;
- 3. Based on my knowledge, the financial statements, and other financial information included in this report, fairly present in all material respects the financial condition, results of operations and cash flows of the registrant as of, and for, the periods presented in this report;
- 4. The registrant's other certifying officer and I are responsible for establishing and maintaining disclosure controls and procedures (as defined in Exchange Act Rules 13a-15(e) and 15d-15(e)) and internal control over financial reporting (as defined in Exchange Act Rule 13a-15(f) and 15d-15(f)) for the registrant and have:
  - (a) Designed such disclosure controls and procedures, or caused such disclosure controls and procedures to be designed under our supervision, to ensure that material information relating to the registrant, including its consolidated subsidiaries, is made known to us by others within those entities, particularly during the period in which this report is being prepared;
  - (b) Designed such internal control over financial reporting, or caused such internal control over financial reporting to be designed under our supervision, to provide reasonable assurance regarding the reliability of financial reporting and the preparation of financial statements for external purposes in accordance with generally accepted accounting principles;
  - (c) Evaluated the effectiveness of the registrant's disclosure controls and procedures and presented in this report our conclusions about the effectiveness of the disclosure controls and procedures, as of the end of the period covered by this report based on such evaluation; and
  - (d) Disclosed in this report any change in the registrant's internal control over financial reporting that occurred during the registrant's most recent fiscal quarter (the registrant's fourth fiscal quarter in the case of an annual report) that has materially affected, or is reasonably likely to materially affect, the registrant's internal control over financial reporting; and
- 5. The registrant's other certifying officer and I have disclosed, based on our most recent evaluation of internal control over financial reporting, to the registrant's auditors and the audit committee of the registrant's board of directors (or persons performing the equivalent functions):
  - (a) All significant deficiencies and material weaknesses in the design or operation of internal control over financial reporting which are reasonably likely to adversely affect the registrant's ability to record, process, summarize and report financial information; and
  - (b) Any fraud, whether or not material, that involves management or other employees who have a significant role in the registrant's internal control over financial reporting.

Date: November 5, 2015 /s/ Travis D. Stice

Travis D. Stice Chief Executive Officer

#### CERTIFICATION

#### I, Teresa L. Dick, certify that:

- 1. I have reviewed this Quarterly Report on Form 10-Q of Diamondback Energy, Inc.
- 2. Based on my knowledge, this report does not contain any untrue statement of a material fact or omit to state a material fact necessary to make the statements made, in light of the circumstances under which such statements were made, not misleading with respect to the period covered by this report;
- 3. Based on my knowledge, the financial statements, and other financial information included in this report, fairly present in all material respects the financial condition, results of operations and cash flows of the registrant as of, and for, the periods presented in this report;
- 4. The registrant's other certifying officer and I are responsible for establishing and maintaining disclosure controls and procedures (as defined in Exchange Act Rules 13a-15(e) and 15d-15(e)) and internal control over financial reporting (as defined in Exchange Act Rule 13a-15(f) and 15d-15(f)) for the registrant and have:
  - (a) Designed such disclosure controls and procedures, or caused such disclosure controls and procedures to be designed under our supervision, to ensure that material information relating to the registrant, including its consolidated subsidiaries, is made known to us by others within those entities, particularly during the period in which this report is being prepared;
  - (b) Designed such internal control over financial reporting, or caused such internal control over financial reporting to be designed under our supervision, to provide reasonable assurance regarding the reliability of financial reporting and the preparation of financial statements for external purposes in accordance with generally accepted accounting principles;
  - (c) Evaluated the effectiveness of the registrant's disclosure controls and procedures and presented in this report our conclusions about the effectiveness of the disclosure controls and procedures, as of the end of the period covered by this report based on such evaluation; and
  - (d) Disclosed in this report any change in the registrant's internal control over financial reporting that occurred during the registrant's most recent fiscal quarter (the registrant's fourth fiscal quarter in the case of an annual report) that has materially affected, or is reasonably likely to materially affect, the registrant's internal control over financial reporting; and
- 5. The registrant's other certifying officer and I have disclosed, based on our most recent evaluation of internal control over financial reporting, to the registrant's auditors and the audit committee of the registrant's board of directors (or persons performing the equivalent functions):
  - (a) All significant deficiencies and material weaknesses in the design or operation of internal control over financial reporting which are reasonably likely to adversely affect the registrant's ability to record, process, summarize and report financial information; and
  - (b) Any fraud, whether or not material, that involves management or other employees who have a significant role in the registrant's internal control over financial reporting.

Date: November 5, 2015 /s/ Teresa L. Dick

Teresa L. Dick Chief Financial Officer

### CERTIFICATION OF PERIOD REPORT

- I, Travis D. Stice, Chief Executive Officer of Diamondback Energy, Inc. (the "Company"), certify, pursuant to Section 906 of the Sarbanes-Oxley Act of 2002, 18 U.S.C. Section 1350, that, to the best of my knowledge:
- (1) the Quarterly Report on Form 10-Q of the Company for the quarterly period ended June 30, 2015 (the "Report") fully complies with the requirements of Section 13 (a) or 15(d) of the Securities Exchange Act of 1934 (15 U.S.C. 78m(a) or 78o(d)); and
  - (2) the information contained in the Report fairly presents, in all material respects, the financial condition and results of operations of the Company.

Date: November 5, 2015 /s/ Travis D. Stice

Travis D. Stice Chief Executive Officer

### CERTIFICATION OF PERIOD REPORT

- I, Teresa L. Dick, Chief Financial Officer of Diamondback Energy, Inc. (the "Company"), certify, pursuant to Section 906 of the Sarbanes-Oxley Act of 2002, 18 U.S.C. Section 1350, that, to the best of my knowledge:
- (1) the Quarterly Report on Form 10-Q of the Company for the quarterly period ended June 30, 2015 (the "Report") fully complies with the requirements of Section 13 (a) or 15(d) of the Securities Exchange Act of 1934 (15 U.S.C. 78m(a) or 78o(d)); and
  - (2) the information contained in the Report fairly presents, in all material respects, the financial condition and results of operations of the Company.

Date: November 5, 2015 /s/ Teresa L. Dick

Teresa L. Dick Chief Financial Officer